



# COVID-19 outbreaks in Australian residential aged care facilities

# National snapshot

As at 8:00 am 21 September 2022 there are 1,274 active COVID-19 cases in 219 active outbreaks in residential aged care facilities across Australia. There have been 69 new outbreaks, 32 new resident deaths and 1,094 combined new resident and staff cases since 14 September 2022<sup>1</sup>.

Table 1: Aged Care COVID-19 data as at 8.00am 21 September 2022<sup>2</sup>

Category	Active <sup>3</sup>	Previous 7 days	Cumulative Total	Previous 7 days
Outbreaks <sup>4</sup>	219	-62	8,132	69
Residential Aged Care Facilities affected	219	-62	2,724	7
Resident Cases <sup>5</sup>	960	-285	92,424	822
Resident Deaths <sup>4</sup>	N/A	N/A	4,012	32
Staff Cases	314	-93	60,066	272

Residential aged care homes with active outbreaks are included in Appendix 1.

Table 2: Overview of Active Outbreaks in Australia

	NSW	VIC	SA	QLD	TAS	NT	ACT	WA	Total
Total Facilities with outbreaks	67	66	25	27	4	3	2	25	219
Total number of active resident cases	326	320	107	83	10	6	6	102	960
Total number of active staff cases	121	69	31	42	0	2	2	47	314
Total Outbreaks Opened since last Report	22	22	6	7	1	3	0	8	69
Total Outbreaks Closed Since last Report	53	33	10	19	4	0	4	8	131

<sup>&</sup>lt;sup>1</sup> The reporting date of data has changed to align with the National COVID-19 weekly trends report from 16 September 2022. The previous seven days shows a comparison for this new reporting period.

<sup>&</sup>lt;sup>2</sup> Outbreak opening and closure includes changes in the status of exposure sites to outbreaks (and vice versa), which are applied retrospectively to facility records. New case information can also change the status of a recovered site back to an active outbreak site. As a result, changes in active outbreak status may not align with day on day variations to active totals. These adjustments will also affect the number of cases in staff and residents reported each week.

<sup>&</sup>lt;sup>3</sup> Active residents and staff cases are the total currently positive cases in active outbreaks

<sup>&</sup>lt;sup>4</sup> An outbreak is considered to be active pending advice from the relevant Public Health Unit. An outbreak is defined as at least 1 positive case in a resident or 2+ cases in staff.

<sup>&</sup>lt;sup>5</sup> Case numbers and numbers of deaths are dependent upon reporting from facilities and validation of deaths from state and territory governments.

Figure 1: National Outbreak Trends in Aged Care<sup>6</sup>

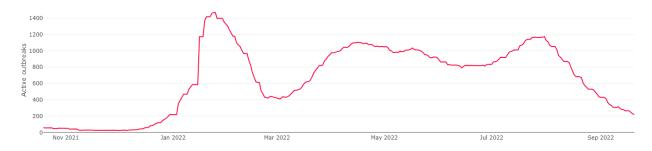
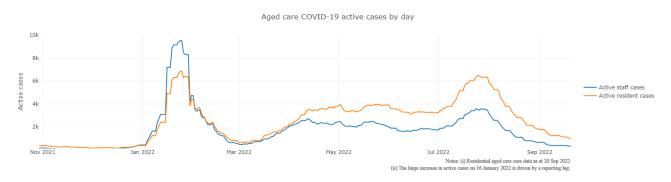


Figure 2: Trends in Aged Care Cases - January 2022 to Present



## **Mortality**

For the period of 1 January to 20 September 2022, COVID-19 is recorded as the cause of death in 6.8 per cent of all deaths in permanent residents in aged care facilities.

Since the beginning of the Omicron outbreak in late November 2021, there have been 50,374 deaths in residential aged care from all causes (report period from 29 November to 20 September 2022)<sup>7</sup>. COVID-19 deaths account for 6.2% of this figure.

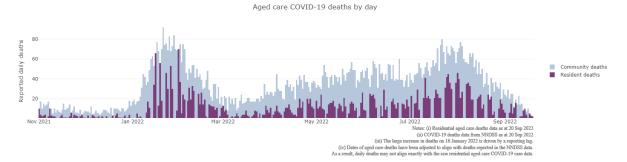
Over the course of the pandemic, all-cause excess mortality in Residential Aged Care was below expected numbers in 2020, and within expected range in 2021.

<sup>&</sup>lt;sup>6</sup> For Figures 1, 2 and 3:

<sup>(</sup>i) Changes in the status of exposure sites to outbreaks (and vice versa) have been applied retrospectively to facility records - these changes impact the total staff cases, resident cases, and/or resident deaths reported (ii) For outbreaks that have re-opened due to subsequent case information received, days when the outbreak were previously reported as recovered have been retrospectively corrected to active – as a result the historic total number of daily active outbreaks are subject to change and may not align with the last published reports.

<sup>&</sup>lt;sup>7</sup> The Department is now accessing aged care deaths data from the SIEBEL dataset. Figures are live and subject to change. Source: Department of Health and Aged Care unpublished data / SIEBEL dataset.

Figure 3 -COVID-19 Deaths in Residential Aged Care Facilities overlaid with Community deaths



## Workforce in active residential aged care outbreaks

As at 21 September 2022, workforce surge staff have filled a total of 138,658 shifts in aged care services impacted by COVID-19, including 1,255 in the past 5 days. In the past 5 days (to 21 September) surge workforce providers have assisted 49 residential aged care homes. These shifts include roles for GPs, nurses, care workers, allied health workers, executive and ancillary staff. This includes:

Table 3: Workforce resources supplied to residential aged care facilities

Workforce provider	Total Shifts	Previous 5 days
Recruitment, Consulting and Staffing Association	87,565	764
Healthcare Australia (Workforce Surge)	11,998	152
Healthcare Australia (NACER)	2,295	N/A
Mable	2,711	N/A
Aspen Medical	18,919	128
HealthX	11,115	211
Torrens	4,055	N/A

As at 21 September 2022, the Australian Defence force (ADF) has 10 personnel deployed to support residential aged care homes. A cumulative total of 538 facilities have been supported by the ADF since February 2022.

#### **Oral antiviral treatments**

Distribution of the oral anti-viral Lagevrio (Molnupiravir) commenced on 6 February 2022 to all RACFs with outbreak sites prioritised for delivery. The National Medical Stockpile has deployed 48,269 treatment courses of Lagevrio (Molnupiravir) to aged care facilities.

27,507 prescriptions for Lagevrio (Molnupiravir) have been issued to residents in residential aged care facilities, with a further 673 prescriptions for Paxlovid (nirmatrelvir + ritonavir) also issued since 28 February 2022 and up to 18 September 2022.

#### **Vaccination in Residential Aged Care Facilities**

The Australian Government's COVID-19 vaccination program is delivering in-reach vaccine services for aged care residents and workers across Australia, through Commonwealth vaccine providers, primary care and self-vaccination services by aged care providers.

The Government continues to provide all residential aged care facilities with access to COVID vaccination clinics to ensure residents have every opportunity to get their fourth dose. As at 22 September 2022, there are currently 140,698 residents eligible for fourth doses. In total 118,931 residents (84.5% of eligible residents) have received a fourth dose.

As at 22 September 2022, a total of 590,800 doses of COVID-19 vaccines have been administered to residents in residential aged care facilities. Information is now received from the Australian Immunisation Register, meaning reported numbers may differ from previous reports. Information from the Australian Immunisation Register provides a more accurate representation of residents currently in residential aged care.

Residential aged care fourth dose vaccination summary									
	National	NSW	VIC	QLD	SA	WA	TAS	NT	ACT
Total residents who have received a fourth dose	118,931	38,195	33,115	22,599	10,183	9,917	2,961	295	1,666
Percentage against total residents*	(66.6%)	(66.6%)	(71.7%)	(62.7%)	(66.1%)	(59.9%)	(67.3%)	(63.2%)	(73.8%)
Percentage against eligible residents (interval only)**	(79.8%)	(78.6%)	(84.2%)	(77.4%)	(79.8%)	(75.0%)	(81.7%)	(78.9%)	(85.8%)
Percentage against eligible residents (interval and case overlay)***	(84.5%)	(83.7%)	(88.0%)	(82.4%)	(84.3%)	(80.0%)	(87.6%)	(87.7%)	(90.5%)

Sources: Aged care AIR data as at 22 September 2022, AIR mapping file for residents in permanent residential RACFs as at 13 May 2022, AUS-CAIRS aged care resident case data as at 20 September 2022.

#### Infection control and audits

The Aged Care Quality and Safety Commission (Commission) conducts a range of site and non-site activities to monitor and assess residential aged care services, including site audits and assessment contacts (site and non-site) (see Table 5 below). In August 2020, the Commission commenced an infection control monitoring (ICM) spot check program in all Australian jurisdictions.

The ICM spot check program involves on-site visits to residential aged care services, without an outbreak, to check compliance with personal protective equipment (PPE) and infection control arrangements. The purpose of the ICM spot check is to observe infection control practices, to ensure that staff, management and visitors were adhering to safe personal protective equipment protocols and to safe infection control arrangements as required under the quality standards.

As at 22 September 2022, the Commission had conducted 4,005 ICM spot checks to observe infection control practices and PPE protocols in residential aged care facilities.

<sup>\*</sup> Residents who have had a fourth dose of a COVID-19 vaccine (this may include the booster dose for severely immunocompromised residents) total residents in Commonwealth funded positions in residential aged care facilities

Residents who have had a fourth dose of a COVID-19 vaccine (this may include the booster dose for severely immunocompromised residents) over total residents who have had a third dose of a COVID-19 vaccine over 3 months ago (this may include the third primary course dose for severely immunocompromised residents)

<sup>&</sup>quot;Residents who have had a fourth dose of a COVID-19 vaccine (this may include the booster dose for severely immunocompromised residents) over total residents who have had a third dose of a COVID-19 vaccine over 3 months ago with case overlay applied (this may include the third primary course dose for severely immunocompromised residents). Eligible residents have been reduced by an estimate of the number of COVID cases in the facility. The number of cases is calculated by the number of cases self-reported through AUS-CAIRS over the last 90 days adjusted by the fourth dose vaccination rate in a facility (percentage by eligible residents).

Table 5: Total Quality Assessment and Monitoring Activities with residential services (including IPC), by type and month 1 March 2020 to 22 September 2022

Regulatory Activities	2019-20 (1 Mar - 30 Jun 2020)	2020-21	2021-22	<b>2022-23</b> (to 22 September 2022)	Total
Site visits	318	3,452	1,733	696	6,199
Non-site activities	3,709	8,390	6,651	391	19,141
Total activities	4,027	11,842	8,384	1,087	25,340

# Appendix 1: National residential aged care services with Active outbreaks COVID-19

Please note, information reported in this table has been directly reported to the Department of Health and Aged Care by residential aged care facilities. Total incidents refers to all staff and resident cases associated with the active outbreak and may not reflect the count of currently active cases. Where numbers have been incorrectly reported, facilities are able to correct these in the COVID-19 Support Portal through My Aged Care. Where a facility is reporting less than six resident or staff cases or less than six deaths, data has been suppressed to protect the privacy of affected individuals (note that "n/p" indicates data is not provided to protect privacy).

Service Name	State	Resident Cases	Resident Deaths	Staff Cases	Total Incidents
Canberra Aged Care Facility	Australian Capital Territory	7	0	0	7
St Andrews Village Hostel	Australian Capital Territory	8	0	<6	n/p
Alstonville Adventist Aged Care Facility	New South Wales	16	<6	7	23
Aurrum Erina	New South Wales	<6	0	0	<6
Balranald Retirement Hostel	New South Wales	0	0	<6	<6
BaptistCare Shalom Centre	New South Wales	<6	0	0	<6
Bathurst Riverview Care Community	New South Wales	84	6	23	107
Bayswater Gardens	New South Wales	<6	0	<6	<6
Bayview Treetops Care Community	New South Wales	0	0	<6	<6
Beecroft House Aged Care	New South Wales	6	0	<6	n/p
Berrigan Aged Care Hostel	New South Wales	<6	0	<6	<6
Bethany Aged Care Plus Centre	New South Wales	<6	0	<6	<6
Buckland	New South Wales	<6	0	<6	6
Bupa Banora Point	New South Wales	20	<6	7	27
Bupa Queens Park	New South Wales	28	<6	<6	n/p
Carino Care at Rockdale	New South Wales	<6	<6	0	<6
Catholic Healthcare Brigidine House	New South Wales	<6	0	<6	<6
Charingfield	New South Wales	<6	0	<6	<6
Coastal Waters Aged Care	New South Wales	<6	0	<6	<6
Dellacourt	New South Wales	10	0	7	17
Estia Health Camden	New South Wales	9	0	<6	n/p
Estia Health Figtree	New South Wales	35	0	7	42
Estia Health Kogarah	New South Wales	11	<6	0	11
Fitzgerald Memorial Aged Care Facility Limited	New South Wales	12	<6	6	18

Service Name	State	Resident Cases	Resident Deaths	Staff Cases	Total Incidents
Goondee Aged Care Home	New South Wales	24	0	0	24
Greenhill Manor	New South Wales	19	0	<6	n/p
HammondCare - Leighton Lodge	New South Wales	13	0	<6	n/p
HammondCare - Princess Juliana Lodge	New South Wales	<6	0	<6	6
Harbison Moss Vale	New South Wales	<6	0	<6	<6
Henty Multi-Purpose Service	New South Wales	<6	0	<6	<6
Highfields Manor Port Macquarie	New South Wales	8	<6	<6	n/p
Huntingdon Gardens Aged Care Facility	New South Wales	34	<6	<6	n/p
Illawarra Multi-Cultural Village Hostel	New South Wales	14	0	7	21
IRT William Beach Gardens	New South Wales	14	0	<6	n/p
Mona Vale House	New South Wales	0	0	<6	<6
Moran Engadine	New South Wales	18	<6	16	34
Moran Sylvania	New South Wales	21	0	<6	n/p
Myoora Homestead Hostel	New South Wales	<6	0	0	<6
Oran Park House Aged Care Facility	New South Wales	<6	0	0	<6
Porter Lodge	New South Wales	<6	0	0	<6
Randwick Montefiore Home	New South Wales	8	0	7	15
Regis Elermore Vale	New South Wales	<6	0	0	<6
RFBI Bathurst Masonic Village	New South Wales	11	0	11	22
RFBI Benhome Masonic Village	New South Wales	18	<6	<6	n/p
RFBI Dubbo Masonic Village	New South Wales	9	0	7	16
Riverwood Hostel	New South Wales	9	<6	<6	n/p
RSL ANZAC Village	New South Wales	34	<6	10	44
Russian Relief Association of St Sergius of Radonezh	New South Wales	49	<6	21	70
St Basil's Randwick	New South Wales	9	0	<6	n/p
St Hedwig Village	New South Wales	10	0	0	10
St Patrick's Green	New South Wales	<6	0	<6	<6
St Vincent's Care Services Heathcote	New South Wales	14	<6	<6	n/p

Service Name	State	Resident Cases	Resident Deaths	Staff Cases	Total Incidents
St Vincent's Care Services Yennora	New South Wales	20	<6	9	29
Strathearn House	New South Wales	30	0	14	44
SummitCare Liverpool-173	New South Wales	<6	0	<6	9
Teloca House Hostel	New South Wales	<6	0	0	<6
The Royce Manor	New South Wales	<6	0	0	<6
The Whiddon Group - Glenfield	New South Wales	32	<6	10	42
The Whiddon Group - Glenfield - Arthur Webb	New South Wales	<6	0	<6	<6
The Whiddon Group - Glenfield - Easton Park	New South Wales	<6	0	<6	6
The Whiddon Group - Kelso	New South Wales	31	<6	14	45
The Whiddon Group - Narrabri - Robert Young	New South Wales	<6	0	<6	<6
The Whiddon Group - Redhead	New South Wales	<6	0	0	<6
Tocumwal Lions Community Hostel	New South Wales	12	0	<6	n/p
Uniting Edinglassie Emu Plains	New South Wales	6	0	<6	n/p
Uniting Mingaletta Port Macquarie	New South Wales	17	0	14	31
Uniting Mullauna Blacktown	New South Wales	<6	0	0	<6
Uniting Thomas Roseby Lodge Marrickville	New South Wales	11	0	<6	n/p
Wahroonga House	New South Wales	<6	0	<6	<6
Mulakunya Flexible Aged Care Service (Nguiu)	Northern Territory	<6	0	<6	<6
Old Timers	Northern Territory	<6	0	<6	<6
Thamarrurr Development Corporation	Northern Territory	<6	0	<6	<6
Arcare North Lakes	Queensland	19	0	<6	n/p
Arcare Pimpama	Queensland	<6	0	0	<6
Blue Care Bundaberg Millbank Aged Care Facility	Queensland	10	0	<6	n/p
Blue Care Kallangur Pilgrim Aged Care Facility	Queensland	13	0	<6	n/p
Blue Care Kingaroy Canowindra Aged Care Facility	Queensland	<6	0	<6	8
Bolton Clarke Carrington	Queensland	<6	0	<6	<6
Bolton Clarke Galleon Gardens	Queensland	0	0	<6	<6
Bolton Clarke Milford Grange	Queensland	<6	0	<6	<6

Service Name	State	Resident Cases	Resident Deaths	Staff Cases	Total Incidents
Bolton Clarke Moreton Shores	Queensland	6	0	<6	n/p
Bolton Clarke Tantula Rise	Queensland	<6	0	0	<6
Calvary Robina Rise	Queensland	10	0	<6	n/p
Carinity Karinya Place	Queensland	<6	0	<6	<6
Churches of Christ Fair Haven Aged Care Service Hervey Bay	Queensland	7	0	<6	n/p
<b>Churches of Christ Golden Age Aged Care Service</b>	Queensland	15	0	7	22
<b>Churches of Christ Moonah Park Aged Care Service</b>	Queensland	<6	0	<6	<6
De Paul Villa Aged Care	Queensland	37	<6	22	59
Estia Health Mudgeeraba	Queensland	24	0	14	38
Harbour Quays Residential Aged Care	Queensland	7	0	<6	n/p
Immanuel Gardens	Queensland	<6	0	0	<6
Lions Haven For The Aged	Queensland	11	0	<6	n/p
NewDirection Care at Bellmere	Queensland	9	0	20	29
Parkview	Queensland	<6	0	<6	<6
St Paul de Chartres Residential Aged Care	Queensland	0	0	8	8
Surat Multi-purpose Service	Queensland	<6	0	7	12
The Good Shepherd Nursing Home	Queensland	<6	<6	<6	<6
Villa Maria Eastern Heights	Queensland	<6	0	0	<6
Woombye Care	Queensland	<6	0	<6	<6
ACH Group Residential Care - Kapara	South Australia	8	0	<6	n/p
ACH Group Residential Care - Milpara	South Australia	<6	0	<6	<6
All Care Aged Care The Vales	South Australia	27	<6	0	27
Ananda Hope Valley Residential Care	South Australia	0	0	<6	<6
Boandik Kessal	South Australia	11	0	<6	n/p
Coorong Health Service - Tailem Bend MPS	South Australia	<6	0	0	<6
Edenfield Family Care	South Australia	<6	0	0	<6
Eldercare Sash Ferguson	South Australia	<6	0	0	<6
Eldercare The Lodge	South Australia	<6	0	<6	<6

Service Name	State	Resident Cases	Resident Deaths	Staff Cases	Total Incidents
Helping Hand Aged Care - Mawson Lakes Facility	South Australia	<6	0	<6	<6
LHI Glynde	South Australia	42	0	<6	n/p
Oakfield Lodge Residential Care	South Australia	30	0	7	37
Resthaven Aberfoyle Park	South Australia	0	0	6	6
Resthaven Mount Gambier	South Australia	19	0	9	28
Resthaven Murray Bridge	South Australia	<6	0	<6	<6
Resthaven Paradise	South Australia	9	0	<6	n/p
Resthaven Port Elliot	South Australia	<6	0	0	<6
Ross Robertson Memorial Care Centre	South Australia	<6	0	<6	6
Semaphore Residential Care Centre	South Australia	<6	0	<6	<6
St Joseph's House	South Australia	<6	0	0	<6
The Philip Kennedy Centre Residential Care	South Australia	<6	0	6	10
The Pines Lodge Residential Care	South Australia	77	8	10	87
Wesley House	South Australia	8	0	0	8
Wirraminna Care Residential Aged Care	South Australia	<6	0	0	<6
Yeltana Nursing Home	South Australia	26	<6	11	37
Campbell Town Health and Community Services	Tasmania	<6	0	0	<6
Regis Tasmania - Norwood	Tasmania	<6	0	9	10
Rubicon Grove	Tasmania	7	0	0	7
Wynyard Care Centre	Tasmania	11	0	<6	n/p
Arcare Balnarring	Victoria	<6	0	<6	<6
Arcare Maidstone	Victoria	7	0	0	7
Arcare Sydenham	Victoria	13	0	6	19
Bairnsdale Parklands Care Community	Victoria	<6	0	0	<6
Banfields Aged Care	Victoria	<6	0	0	<6
Baptcare - St Hilary's Community	Victoria	14	0	<6	n/p
Baptcare Abbey Gardens Community	Victoria	<6	0	<6	<6
Baptcare The Orchards Community	Victoria	7	0	<6	n/p

Service Name	State	Resident Cases	Resident Deaths	Staff Cases	Total Incidents
Benetas Broughton Hall	Victoria	<6	0	0	<6
Benetas St Laurence Court - Eaglehawk	Victoria	<6	0	<6	<6
BlueCross Broughtonlea	Victoria	8	0	0	8
BlueCross The Boulevard	Victoria	20	0	<6	n/p
BlueCross Western Gardens	Victoria	<6	0	0	<6
Bupa Kyneton	Victoria	13	0	<6	n/p
Coppin Centre	Victoria	11	0	<6	n/p
Elderly Chinese Home	Victoria	39	0	8	47
Emmy Monash Aged Care	Victoria	9	<6	0	9
Estia Health Grovedale	Victoria	7	0	<6	n/p
Faversham House	Victoria	<6	0	0	<6
Ferndale Gardens Aged Care Services	Victoria	15	0	<6	n/p
Glanville Village	Victoria	<6	0	0	<6
Glendale Aged Care	Victoria	<6	<6	0	<6
Golden Oaks Nursing Home	Victoria	14	0	7	21
Grant Lodge Aged Care Facility	Victoria	<6	0	0	<6
Heathcote Health High Care Service	Victoria	11	0	0	11
Heathcote Health Low Care Service	Victoria	9	0	<6	n/p
Hope Aged Care Gladstone Park	Victoria	0	0	<6	<6
Inglewood & Districts Health Service (Nursing Home)	Victoria	6	0	<6	n/p
Inglewood & Districts Health Service Hostel	Victoria	<6	0	0	<6
Jacaranda House Hostel	Victoria	12	0	<6	n/p
Jacaranda Village	Victoria	11	0	<6	n/p
James Thomas Court	Victoria	7	0	<6	n/p
Kirkbrae Kilsyth Nursing Home	Victoria	9	0	<6	n/p
Luson Eden Park	Victoria	<6	0	0	<6
Lynden Aged Care	Victoria	<6	0	0	<6
Martin Luther Homes	Victoria	<6	0	<6	<6

Service Name	State	Resident Cases	Resident Deaths	Staff Cases	Total Incidents
Mercy Place Ballarat	Victoria	<6	0	0	<6
Mercy Place Montrose	Victoria	<6	0	0	<6
Mercy Place Nixon	Victoria	22	0	<6	n/p
Mercy Place Wyndham	Victoria	<6	0	<6	<6
Mitchell House Hostel	Victoria	6	0	6	12
Mooroopna Place Residential Aged Care Service	Victoria	9	0	<6	n/p
Napier Street Aged Care Services	Victoria	10	0	<6	n/p
Northside Aged Persons Mental Health Residential Care Facility	Victoria	<6	0	0	<6
Regis East Malvern	Victoria	<6	0	0	<6
Regis Ontario	Victoria	16	0	9	25
Regis Ringwood	Victoria	26	0	<6	n/p
Regis Rosebud	Victoria	<6	0	0	<6
Rosary Home	Victoria	12	0	<6	n/p
Rose Lodge	Victoria	45	<6	13	58
Royal Freemasons Bacchus Marsh	Victoria	36	<6	<6	n/p
Royal Freemasons Benalla	Victoria	25	0	7	32
Ryman Aberfeldie	Victoria	<6	0	0	<6
San Carlo Homes for the Aged	Victoria	7	0	<6	n/p
St Paul's Hostel for the Elderly	Victoria	18	0	<6	n/p
The Bays Aged Care Facility	Victoria	26	0	<6	n/p
The Oaks Nursing Home-Gisborne	Victoria	8	0	0	8
Trinity Manor	Victoria	19	<6	<6	n/p
Uniting AgeWell Strath-Haven	Victoria	<6	0	0	<6
Vasey RSL Care Frankston South	Victoria	13	0	<6	n/p
Victorian Elderly Chinese Hostel	Victoria	<6	0	0	<6
Villa Maria Catholic Homes Providence Aged Care Residence	Victoria	6	0	<6	n/p
Villa Maria Catholic Homes St Catherine's Aged Care Residence	Victoria	27	0	<6	n/p
Waranga Health	Victoria	18	<6	10	28

Service Name	State	Resident Cases	Resident Deaths	Staff Cases	Total Incidents
Waranga Health	Victoria	8	0	10	18
Westmont Homestead	Victoria	<6	0	<6	<6
Aegis Ellenvale	Western Australia	11	0	<6	n/p
Aegis Shoreline	Western Australia	37	<6	10	47
Aegis The Pines	Western Australia	10	0	<6	n/p
Alice Ross-King Care Centre	Western Australia	11	0	<6	n/p
Baptistcare Gracehaven	Western Australia	9	0	6	15
Baptistcare Gracewood	Western Australia	0	0	<6	<6
Bethanie Elanora Villas Nursing Home	Western Australia	39	0	13	52
Bethanie Waters	Western Australia	11	0	8	19
Brightwater The Cove	Western Australia	10	0	9	19
Burswood Care Annie Bryson McKeown Lodge	Western Australia	0	0	<6	<6
Carinya Of Bristol	Western Australia	29	0	<6	n/p
Denmark MPS	Western Australia	<6	0	0	<6
Joseph Cooke House	Western Australia	6	0	0	6
Karingal Green	Western Australia	<6	0	6	9
Karri and Tuart Lodge	Western Australia	9	0	0	9
Marine Views Cottesloe	Western Australia	37	<6	<6	n/p
Mercy Place Lathlain	Western Australia	<6	0	0	<6
MYVISTA Mirrabooka	Western Australia	<6	0	0	<6
Peter Arney Home	Western Australia	7	0	<6	n/p
Regis Nedlands	Western Australia	<6	0	0	<6
SwanCare Waminda	Western Australia	<6	0	0	<6
The Richardson West Perth	Western Australia	14	0	<6	n/p
Villa Maria	Western Australia	<6	0	0	<6
Villa Pelletier Hostel	Western Australia	<6	0	0	<6
Waratah Lodge	Western Australia	13	<6	9	22