



COVID-19 outbreaks in Australian residential aged care facilities

National snapshot

As at 8:00am on 12 November 2021 there are 411 active cases of COVID-19 related to aged care across 34 residential aged care facilities.

Table 1: Aged Care COVID-19 data as at 0800 on 12 November 20211

Active outbreaks	34
Active resident cases	313
Active staff cases	98
Deaths this calendar year	154 ^{2 3}
Total number of residential aged care facilities that have had an outbreak	426
Total number of outbreaks at residential aged care facilities	503
Number of residential aged care facilities with resolved outbreaks	390 (471 outbreaks closed)
Number of residential aged care facilities with resolved outbreaks with only one case (resident or staff member) of COVID-19	257
Total resident cases	3,175
Recovered resident cases	2,730
Total staff cases	2,826
Recovered staff cases	2,690

² In New South Wales, COVID-19 death is defined as a death in a confirmed case unless there is a clear alternative cause of death that cannot be related to COVID-19. There should be no period of complete recovery from COVID-19 between illness and death.

¹ Includes transition care

³ The Victorian Department of Health and Human Services defines a COVID death as any death that occurs within 28 days of a positive COVID test result.

Analysis

Current situation in Australia

As at 12:00 hrs 11 November 2021 there has been a total of 185,627 cases of COVID-19 reported, including 18,495⁴ active cases and 1,859 deaths in Australia.

As at 8:00 am 12 November 2021 there are 28 active outbreaks in Australia associated with more than 1 COVID-19 positive case:

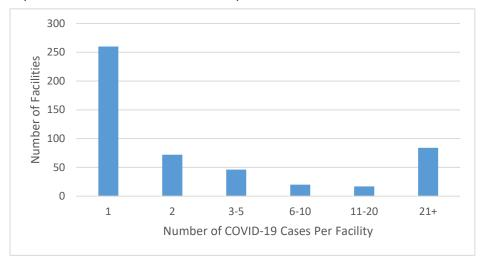
- 2 staff cases in Bernard Chan Nursing Home, NSW;
- 30 resident cases (including 9 deaths) and 6 staff cases in Mercy Place Albury, NSW;
- 7 resident cases in Presbyterian Aged Care, NSW;
- 8 resident cases (including 1 death) and 1 staff case in Southern Cross Care Lavington RACF, NSW;
- 22 resident cases (including 1 death) and 12 staff cases in Arcare Keysborough, VIC;
- 35 resident cases and 7 staff cases in Assisi Centre Aged Care, VIC;
- 4 resident cases and 4 staff cases in Baptcare Brookview Community, VIC;
- 39 resident cases (including 11 deaths) and 8 staff cases in Belvedere Aged Care, VIC:
- 1 resident case and 2 staff cases in Benetas Colton Close, VIC;
- 7 resident cases and 6 staff cases in Campbell Place, VIC;
- 5 resident cases at Carrum Downs Private Nursing Home, VIC;
- 27 resident cases (including 1 death) and 6 staff cases in Centennial Lodge, VIC;
- 18 resident cases and 7 staff cases at Coppin Centre, VIC;
- 1 resident and 1 staff case at Donwood Nursing Home, VIC;
- 8 resident cases (including 3 COVID related deaths) and 3 staff cases in Doutta Galla Lynch's Bridge, VIC;
- 56 resident cases (including 8 COVID related deaths) and 23 active staff cases of COVID-19 in Estia Health South Morang, VIC;
- 13 resident cases and 1 staff case at Forest Lodge Residential Aged Care, VIC;
- 3 resident cases (including 1 death) at Glanville Village, VIC;
- 4 resident cases and 1 staff case in Japara Central Park, VIC;
- 18 resident cases and 5 staff cases in Lifeview Emerald Glades, VIC:
- 12 resident cases (including 2 deaths) in McGregor Gardens Aged Care, VIC;
- 29 resident cases (including 3 deaths) and 11 staff cases in Olivet Aged Persons Home, VIC;
- 23 resident cases (including 1 death) and 5 staff cases in Regis Dandenong, VIC;
- 5 residents (including 1 death) and 2 staff at Uniting AgeWell Kingsville, VIC;
- 6 resident and 3 staff cases in Victoria Grange RACF, VIC;
- 5 resident cases and 1 staff case at Villa Maria Catholic Homes St Bernadette's Aged Care, VIC;
- 26 resident cases and 5 staff cases in Villa Maria Catholic Homes Wantirna Aged Care Residence, VIC; and
- 37 resident cases (including 2 deaths) and 7 staff cases in Water Gardens, VIC.

⁴ Classification of active cases varies by jurisdiction.

In NSW, all residential age care facilities are being monitored through the NSW Aged Care State Health Emergency Operations Centre. A Commonwealth Health Departmental officer is embedded with the NSW State Health Emergency Operations Centre, with additional supports activated as the need arises.

The Victorian Aged Care Response Centre is also fully operational, with Commonwealth and Victorian Government officials working closely together in a coordinated effort to respond to aged care outbreaks across the state.


Figure 1: Distribution of Australian residential aged care facilities by total number of cases of COVID-19 (includes staff and resident cases)



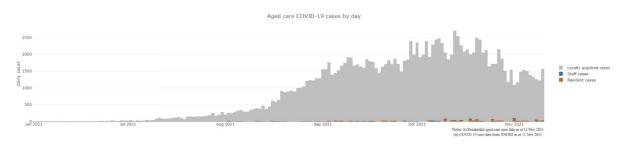
Of the 503 outbreaks in residential aged care facilities, 264 (52 per cent) involved a single case of COVID-19. As at 12 November 2021, 85 per cent of all residential aged care facilities have had no cases of COVID-19.

Figure 2: Number of daily reported COVID-19 cases in Australian residential aged care Facilities overlayed with national locally acquired cases⁵.

June to October 2020



June to November 2021



⁵ National daily cases sourced from NNDSS data as at 7 October 2021 and are filtered to locally acquired cases. Case numbers reflect the date of reporting which may differ to diagnosis date. Residential aged care facility staff and resident data sourced from the Department of Health Aged Care COVID Liaison Team. Totals reflect the date of case report and may be affected by delayed reporting.

^{&#}x27;RACF' refers to cases in residential aged care facilities (staff and residents)

International comparisons

During the COVID-19 pandemic, no country has been able to avoid outbreaks or deaths in residential aged care when there has been widespread community transmission.

The Australian death rate is 0.46 per cent (4.6 in 1,000) against the total number of residential aged care beds across the country.

By comparison, Canada has experienced more than 18 times the number of deaths in care homes than Australia as at 8 November 2021.

- As at 8 November 2021, Canada had experienced 29,084 deaths. This includes 15,672 deaths at residential in care homes (or 54 per cent).
- 50 per cent of all aged care homes in Canada have had reported cases of COVID-19 in residents or staff (compared to 13 per cent in Australia).

Workforce in active residential aged care outbreaks

As at 11 November 2021, workforce surge staff have filled around 52,000 shifts in aged care services impacted by COVID-19, these sifts include roles for GPs, nurses, care workers, allied health workers, executive and ancillary staff. This includes:

Table 2: Workforce resources supplied to residential aged care facilities

Agency	Resources Supplied (as at 11 November 2021)
State and NACER (National Aged Care Emergency Response) Teams	Tasmanian Government: 7 clinical and 2 support staff. Western Australian Government: 19 clinical personnel and 4 support staff. South Australian Government: 18 clinical personnel and 4 support staff. 12 NACER teams (70 personnel) have been deployed. The deployment of State and NACER teams is now complete.
Recruitment, Consulting, and Staffing Association (RCSA)	Staff supplied to fill 32,917 shifts.
Healthcare Australia	Staff supplied filled 5,681 shifts for workforce surge and 2,295 shifts for NACER teams.
Mable	Supplied 130 staff to fill 2,711 shifts.
Aspen Medical	Supplied 283 staff to fill 1,156 roles including clinical first responders.
Health X	Supplied 80 staff to fill 5,502 shifts.
Torrens Health	Supplied 2,600 shifts in surge workforce roles.
Residential Aged Care Visitation Assistant (RACVA)	RACVAs completed 1,248 shifts.

Provision of personal protective equipment (PPE)

A range of resources and online training on the use of PPE is available on the Department's website for aged care workers.

Since March 2020, the Commonwealth Government has been working with state and territory governments to ensure aged care facilities have sufficient PPE. PPE is dispatched both directly from the National Medical Stockpile (NMS) and by jurisdictions on the NMS' behalf, depending on the specific circumstances.

As at 12 November 2021, the NMS has provided aged care facilities with approximately:

- 23 million masks
- 7 million gowns
- 19 million gloves
- 6 million goggles and face shields
- 100,000 bottles of hand sanitiser

The NMS remains well positioned to respond rapidly to critical shortages of PPE and other medical supplies anywhere in Australia. This includes a series of bulk dispatches of personal protective equipment (PPE) intended to avert any potential critical supply shortages, as well as urgent deployments to organisations and individuals at risk of exposure to COVID-19.

Testing of aged care residents and staff

Rapid Antigen Testing in Aged Care Facilities

The Australian Government, through the Department of Health, is making available COVID-19 rapid antigen testing (RAT) kits to residential aged care facilities in high transmission-risk areas, to help prevent and contain outbreaks. The program consists of a pilot and a concurrent broader rollout across New South Wales (NSW) and Victoria (Vic).

As of 12 November 2021, a total of 2.362.142 RAT tests had been delivered or were scheduled for delivery from the National Medical Stockpile (NMS) to 397 aged care services in NSW and 227 aged care services in Vic (624 facilities in total), so they can regularly screen workers and visitors (not residents), on a voluntary basis. Over 1.4 million RAT tests have been delivered in NSW, and over 825,000 in Vic.

RAT tests may be used to screen residents in some circumstances, such as the initial response to outbreaks in residential care settings, as required. More information about this program is available at the Department of Health Website -

https://www.health.gov.au/initiatives-and-programs/rapid-antigen-testing-for-aged-care.

Aged Care Services - Snapshot	NSW	VIC	Total
Number of aged care services operating in NSW & Vic^:	949	809	1,758
Number of aged care services that have participated in the program^*	397	227	624
This represents 35% of all aged care services across NSW & Vic.			

[^] Includes residential aged care (including MPS and NATSIFAC) and short-term restorative care

^{*} Tests to be made available from the National Medical Stockpile (NMS) to residential aged care facilities located within selected LGAs in NSW and VIC.

Location	Local government areas supplied with RATs since program commencement
Greater Sydney	Bayside, Blacktown, Burwood, Campbelltown, Canada Bay, Canterbury-Bankstown, Cumberland, Fairfield, Georges River, Hawkesbury, Inner West, Liverpool, Parramatta, Penrith, Strathfield, Sydney
Greater NSW	Albury City (added 1 Nov), Bogan, Bourke, Brewarrina, Central Coast, Coonamble, Dubbo Regional, Gilgandra, Kempsey (added 1 Nov), Lithgow, Mid-Western Regional, Narromine, Shellharbour, Walgett and Western Plains Regional, Wollongong
Greater Melbourne	Brimbank, Casey, Cardinia, Darebin, Frankston, Glen Eira, Greater Dandenong, Hobsons Bay, Hume, Maribyrnong, Melbourne, Melton, Moonee Valley, Moreland, Port Phillip, Whittlesea, Wyndham, Yarra
Greater Victoria	Baw, Greater Bendigo, Greater Shepparton, Kingston, Latrobe, Macedon Ranges, Mitchell, Mildura, Moorabool; Swan Hill, Wangaratta, Wodonga

In relation to the concurrent RAT pilot program, Phase 1 of the pilot commenced on 16 August 2021 and initially included ten facilities located in COVID-19 affected areas in Greater Sydney. As of 8 November 2021, 70 new aged care facilities in both NSW and Victoria have joined Phase 2 of the pilot. The pilot will be formally evaluated and be used to inform decisions around scaling and expansion into other settings.

Sonic Weekly Testing

As at 9 November 2021, under contract with the Commonwealth, Sonic Healthcare has conducted 937,550 COVID 19 tests at 2,714 unique residential aged care facilities (RACFs) nationally. Of the 937,550 tests conducted, 4,360 have been positive.

Vaccination in Residential Aged Care Facilities

As at 12 November 2021, a total of 328,242 doses have been administered to residents in residential aged care facilities.

The Australian Government's COVID-19 booster vaccination program for residential aged care facilities has commenced. Consistent with the initial vaccine roll-out to residential aged care, the booster program will start with in-reach clinics, delivered primarily by vaccine administration providers under contract arrangements to the Commonwealth.

Boosters can also be delivered by residential aged care facility self-management and GP and pharmacy in-reach clinics.

VAS providers have started scheduling booster clinics at residential aged care facilities due for a booster vaccination during November and December.

Infection control and audits

The Aged Care Quality and Safety Commission (Commission) conducted an infection control monitoring (ICM) program in all Australian jurisdictions, working in partnership with local health authorities. This program was in addition to the Commission's usual assessment and auditing program, and included spot checks to residential aged care services, without an outbreak, to check compliance with PPE and infection control arrangements. The purpose of the visit was to observe infection control practices, to ensure that staff, management and visitors were adhering to safe personal protective equipment protocols and to safe infection control arrangements as required under the quality standards.

As at 11 November 2021, the Commission had undertaken 2,913 spot checks to observe infection control practices and PPE protocols in residential aged care facilities. The Commission is transitioning to a COVID-normal regulatory response and has ICM Spot Check Visit program. ICM spot check visits will no longer be undertaken as separate activities and will instead progress within the Commission's usual regulatory operations.

All residential aged care facilities are required to engage an onsite clinical lead to provide leadership and increase capacity in relation to infection prevention and control. The Australian Government is providing a second payment of the COVID-19 supplement to assist facilities in meeting the additional costs of preparing for and responding to COVID-19.

In addition, under the Commonwealth-State Plan to boost aged care preparedness, states and territories are complementing the activity being undertaken by the Commission through additional site visits by state health services at the local level, which includes work relating to infection prevention and control (see Table 3 below). These visits are strengthening state health service relationships with local aged care services as part of the standing up of joint health aged care emergency response centres in each jurisdiction.

The Australian Government is working collaboratively with the states and territories to further bolster infection prevention and control through high quality face-to-face training in the aged care sector. In particular, the Government has committed \$57.8 million to fund states and territories to deliver additional targeted infection prevention and control (IPC) training to enhance RACF staff IPC skills; and undertake prevention, preparedness and response activities to address a COVID-19 outbreak in RACFs, including supporting RACFs to uplift IPC capacity by providing IPC training.

Table 3: Total Quality Assessment and Monitoring Activities with residential services (including IPC), by type and month 1 October 2020 – to 7 November 2021

Regulatory Activities	Nov- 20	Dec 20	Jan- 21	Feb- 21	Mar- 21	Apr- 21	May- 21	Jun- 21	Jul- 21	Aug- 21	Sep- 21	Oct- 21	Nov- 21	Total ⁶
Site visits	329	360	291	258	293	149	128	118	87	94	101	74	30	4,156
Non-site activities	467	1,123	356	364	252	141	80	596	528	902	861	282	84	14,740
Total activities	796	1,483	647	622	545	290	208	714	615	996	962	356	114	18,896

7

⁶ Please note totals are based on data from March 2020 to October 2021, however above is data from October 2020 to November 2021 for readability.

Appendix 1: National residential aged care services with two or more positive COVID-19 cases

Victorian data is from the Public Health Events Surveillance System (PHESS). Case data for residential aged care facilities in all states except Victoria is collected by the Commonwealth Government.⁷

No.	State	Residential Aged Care Facility	Total Cases	Resident total	Resident resolved	Staff total	Staff Resolved	Resident deaths ⁸ 9	Resolved / Active
1	ACT	Calvary Haydon Retirement Community	19	15	8	4	0	7	R
2	NSW	Advantage Care at Prestons Lodge (21659)	25	20	11	5	5	1	R
3	NSW	Alkira Gardens	2	1	0	1	0	0	R
4	NSW	Anglican Care Jesmond Grove, Jesmond (529)	9	7	0	2	0	0	R
5	NSW	Anglicare Newmarch House Aged Care Facility (7212)	2	0	0	2	0	0	R
6	NSW	Anglicare Newmarch House Aged Care Facility (7212)	71	37	18	34	34	19	R
7	NSW	Ashwood Residential Care Service	3	0	0	3	0	0	R
8	NSW	Bankstown Terrace Care Community (22846)	6	3	0	3	3	3	R

⁷ Data table provided now excludes outbreaks (both active and resolved) where a single case of COVID-19 has been recorded.

⁸ In Victoria, a death is reported when a person with COVID-19 dies during an active outbreak at an aged care facility, irrespective of the cause of death.

⁹ In New South Wales, COVID-19 death is defined as a death in a confirmed case unless there is a clear alternative cause of death that cannot be related to COVID-19. There should be no period of complete recovery from COVID-19 between illness and death.

No.	State	Residential Aged Care Facility	Total Cases	Resident total	Resident resolved	Staff total	Staff Resolved	Resident deaths ⁸	Resolved / Active
9	NSW	Bankstown Terrace Care Community (Second outbreak) (22846)	3	0	0	3	0	0	R
10	NSW	Beechwood Aged Care	28	24	0	4	0	8	R
11	NSW	Bernard Chan Nursing Home	2	0	0	2	0	0	А
12	NSW	Bupa Clemton Park (19334)	3	2	0	1	0	0	R
13	NSW	Casa Mia Aged Care Centre Second Outbreak (923)	2	1	0	1	0	0	R
14	NSW	Catholic Care Holy Spirit, Dubbo	17	12	0	5	0	2	R
15	NSW	Catholic Healthcare St Mary's Villa, Dubbo	21	16	0	5	0	4	R
16	NSW	Courtlands Aged Care Facility	3	1	0	2	0	0	R
17	NSW	Dorothy Henderson Lodge, BaptistCare (305)	22	17	11	5	5	6	R
18	NSW	Frank and Jess Kennett Home	3	0	0	3	0	0	R
19	NSW	Frederic House	26	18	0	8	0	1	R
20	NSW	Gallipoli Home (22921)	25	20	3	5	0	1	R
21	NSW	Greenwood Aged Care Normanhurst (886)	7	6	0	1	0	3	R
22	NSW	Guildford Nursing Home(935)	55	45	0	10	0	6	R

No.	State	Residential Aged Care Facility	Total Cases	Resident total	Resident resolved	Staff total	Staff Resolved	Resident deaths ⁸ 9	Resolved / Active
23	NSW	HammondCare Bond House, Harding	3	1	0	2	0	0	R
24	NSW	Hawkesbury Living Nursing Home (853)	53	40	10	13	1	7	R
25	NSW	IRT Berala on the Park	2	0	0	2	0	0	R
26	NSW	IRT Tarrawanna	32	26	16	6	0	5	R
27	NSW	Japara Corymbia (27611)	2	0	0	2	0	0	R
28	NSW	Jesmond Aged Care (683)	2	0	0	2	0	0	R
29	NSW	Mercy Place Albury	36	30	18	6	6	9	А
30	NSW	Meredith House Nursing Home (707)	6	2	0	4	0	1	R
31	NSW	Mildred Symons House (second outbreak) (1000)	17	14	12	3	0	0	R
32	NSW	Northcourt Nursing Home (9740)	28	25	0	3	0	2	R
33	NSW	Opal Canterbury Place Care Community	2	0	0	2	0	0	R
34	NSW	Pacific Lodge	2	0	0	2	0	0	R
35	NSW	Pathways Sailors Bay (6899)	2	1	0	1	0	0	R
36	NSW	Pathways Sailors Bay (second outbreak)	6	4	1	2	0	0	R
37	NSW	Presbyterian Aged Care	7	7	0	0	0	0	Α

No.	State	Residential Aged Care Facility	Total Cases	Resident total	Resident resolved	Staff total	Staff Resolved	Resident deaths ⁸ 9	Resolved / Active
38	NSW	Regis Rose Bay	2	0	0	2	0	0	R
39	NSW	RFBI Hawkins Masonic Village, Edgeworth Acacia House (311)	20	14	0	6	0	2	R
40	NSW	Rosemore Aged Care (second outbreak) (945)	2	0	0	2	0	0	R
41	NSW	Southern Cross Care Daceyville	4	4	0	0	0	1	R
42	NSW	Southern Cross Care Lavington RACF (7970)	9	8	0	1	0	1	Α
43	NSW	St Basils, Randwick (7978)	2	1	0	1	0	0	R
44	NSW	St George Aged Care Centre, Bexley (931)	15	8	5	7	0	3	R
45	NSW	St George Aged Care Centre, Bexley (second outbreak) (931)	3	1	0	2	0	0	R
46	NSW	St Marys Villa Residential Aged Care (546)	2	1	0	1	0	0	R
47	NSW	St Simeon Village	2	0	0	2	0	0	R
48	NSW	St Vincent's Auburn	2	1	0	1	0	0	R
49	NSW	Stanmore Place Care Community, Stanmore (898)	2	0	0	2	0	0	R
50	NSW	Storm Village, Anglican Care (246)	2	0	0	2	2	0	R
51	NSW	SummitCare Baulkham Hills (6961)	13	6	6	7	7	0	R

No.	State	Residential Aged Care Facility	Total Cases	Resident total	Resident resolved	Staff total	Staff Resolved	Resident deaths ⁸ 9	Resolved / Active
52	NSW	SummitCare Penrith	3	0	0	3	1	0	R
53	NSW	Summitcare Randwick (759)	2	0	0	2	0	0	R
54	NSW	The Greek Community Home for the Aged	10	7	3	3	3	2	R
55	NSW	Uniting Edinglassie (504)	10	9	0	1	0	2	R
56	NSW	Uniting Hawkesbury Richmond	2	0	0	2	0	0	R
57	NSW	Uniting Mullauna, Blacktown (397)	3	2	0	1	0	0	R
58	NSW	Uniting Springwood	5	2	0	3	0	2	R
59	NSW	Woollarah Montefiore Home	2	0	0	2	0	0	R
60	NSW	Wyoming Nursing Home (773)	36	27	0	9	0	5	R
61	NSW	Yallambee Village (160)	2	1	0	1	0	0	R
62	NSW	Yallambee Village (2nd Outbreak) (160)	15	14	0	1	0	0	R
63	SA	Anglicare Brompton (5486)	4	0	0	4	4	0	R
64	TAS	Melaleuca Home for the Aged (5092)	2	1	0	1	1	1	R
65	VIC	Arcare Burnside (5845)	5	0	0	5	5	0	R
66	VIC	Arcare Craigieburn (8041)	82	37	22	45	45	15	R

No.	State	Residential Aged Care Facility	Total Cases	Resident total	Resident resolved	Staff total	Staff Resolved	Resident deaths ⁸	Resolved / Active
67	VIC	Arcare Keysborough	34	22	0	12	0	1	А
68	VIC	Arcare Maidstone (5920)	7	0	0	7	7	0	R
69	VIC	Arcare Maidstone 2 (5920)	8	3	3	5	5	0	R
70	VIC	Arcare Sydenham (2324)	47	22	16	25	25	6	R
71	VIC	Ashleigh House Hostel (680)	2	0	0	2	0	0	R
72	VIC	Assisi Aged Care (2122)	3	0	0	3	3	0	R
73	VIC	Assisi Aged Care (2122) (second outbreak)	42	35	0	7	0	0	А
74	VIC	Aurrum Healesville (7100)	2	0	0	2	2	0	R
75	VIC	Aurrum Plenty (8029)	83	47	34	36	36	13	R
76	VIC	Aurrum Reservoir (5433)	3	0	0	3	3	0	R
77	VIC	Avonlea Grange Hostel (2299)	2	0	0	2	2	0	R
78	VIC	Baptcare Brookview Community (Second Outbreak)	8	4	0	4	0	0	А
79	VIC	Baptcare Brookview Community Westmeadows (7467)	21	10	9	11	11	1	R
80	VIC	Baptcare Strathalan (5378)	2	0	0	2	2	0	R

No.	State	Residential Aged Care Facility	Total Cases	Resident total	Resident resolved	Staff total	Staff Resolved	Resident deaths ⁸	Resolved / Active
81	VIC	Baptcare The Orchards - Doncaster (19354)	2	0	0	2	2	0	R
82	VIC	Baptcare Wyndham Lodge (2954)	232	101	71	131	131	30	R
83	VIC	Belvedere Aged Care	47	39	0	8	0	11	А
84	VIC	Benetas Colton Close	3	1	0	2	0	0	А
85	VIC	Benetas St Georges (2989)	70	32	20	38	38	12	R
86	VIC	Bethel Aged Care	5	4	2	1	1	0	R
87	VIC	Bill Crawford Lodge (2961)	5	2	2	3	3	0	R
88	VIC	BlueCross Autumdale (1995)	54	24	11	30	30	13	R
89	VIC	Bluecross Baradine (5990)	2	0	0	2	2	0	R
90	VIC	BlueCross Chelsea Manor (5417)	5	0	0	5	5	0	R
91	VIC	BlueCross Glengowrie	61	44	0	17	0	3	R
92	VIC	Bluecross Ivanhoe (1779)	5	0	0	5	5	0	R
93	VIC	Bluecross Riverlea (5175)	3	0	0	3	3	0	R
94	VIC	Bluecross Silverwood (5361)	2	0	0	2	2	0	R
95	VIC	BlueCross The Boulevard (5926)	69	36	22	33	33	14	R

No.	State	Residential Aged Care Facility	Total Cases	Resident total	Resident resolved	Staff total	Staff Resolved	Resident deaths ⁸ 9	Resolved / Active
96	VIC	Boyne Russell Nursing Home (2983)	2	0	0	2	2	0	R
97	VIC	Bupa Edithvale (3004)	78	44	26	34	34	18	R
98	VIC	Bupa Greensborough (5702)	2	0	0	2	2	0	R
99	VIC	Bupa Sunshine (2834)	2	0	0	2	2	0	R
100	VIC	Bupa Templestowe (19281)	11	3	1	8	8	2	R
101	VIC	Bupa Traralgon (8025)	19	7	5	12	12	2	R
102	VIC	BUPA Woodend (2728)	4	1	1	3	3	0	R
103	VIC	Campbell Place (Second Outbreak)	13	7	0	6	5	0	Α
104	VIC	Campbell Place Aged Care Facility (1794)	4	2	0	2	0	0	R
105	VIC	Campbell Place Aged Care Facility (1794)	2	0	0	2	2	0	R
106	VIC	Carrum Downs Private Nursing Home	5	5	0	0	0	0	Α
107	VIC	Centennial Lodge	33	27	0	6	0	1	Α
108	VIC	Chomley House Hostel (1990)	2	0	0	2	2	0	R
109	VIC	Churches of Christ Care Arcadia Aged Care Service Essendon (5927)	22	10	6	12	12	4	R
110	VIC	Coppin Centre Melbourne (2134)	25	18	0	7	2	0	R

No.	State	Residential Aged Care Facility	Total Cases	Resident total	Resident resolved	Staff total	Staff Resolved	Resident deaths ⁸ 9	Resolved / Active
111	VIC	Corpus Christi Aged Care Residence (6003) - Villa Maria Catholic Homes	3	0	0	3	3	0	R
112	VIC	Craigcare Berwick (2770) second outbreak	2	0	0	2	0	0	R
113	VIC	Craigcare Pascoe Vale (2722)	94	47	31	47	47	16	R
114	VIC	Cumberland Manor (2818)	107	53	42	54	54	11	R
115	VIC	Donwood Nursing Home	2	1	0	1	0	0	А
116	VIC	Doutta Gala Footscray (third outbreak)	4	2	0	2	0	0	R
117	VIC	Doutta Gala Lynch's Bridge	11	8	0	3	0	3	А
118	VIC	Doutta Galla Footscray 2. (6909)	56	30	21	26	26	9	R
119	VIC	Doutta Galla Lynch's Bridge (2124)	2	0	0	2	2	0	R
120	VIC	Doutta Galla Woornack (2140)	42	20	12	22	22	8	R
121	VIC	Doutta Galla Yarraville (2144)	86	42	25	44	44	17	R
122	VIC	Edenvale Manor Aged Care Facility (2333)	20	14	10	6	6	4	R
123	VIC	Elly Kay ACF Mordialloc (2154) - BlueCross	2	1	0	1	1	1	R
124	VIC	Embracia in Reservoir (third outbreak)	25	16	0	9	0	5	R

No.	State	Residential Aged Care Facility	Total Cases	Resident total	Resident resolved	Staff total	Staff Resolved	Resident deaths ⁸ 9	Resolved / Active
125	VIC	Embracia Moonee Valley (8030)	61	26	17	35	35	9	R
126	VIC	Embracia Moonee Valley (Second Outbreak)	2	0	0	2	0	0	R
127	VIC	Emmavale Gardens - Menarock Life Lower Templestowe (2297)	4	1	1	3	3	0	R
128	VIC	Epping Gardens (22843)	190	103	65	87	87	38	R
129	VIC	Essendon Aged Care (2825) - Menarock Life	47	20	13	27	27	7	R
130	VIC	Estia Altona Meadows (Second Outbreak)	2	1	0	1	0	0	R
131	VIC	Estia Health Ardeer (2835)	133	49	32	84	84	17	R
132	VIC	Estia Health Glen Waverley (8076)	6	2	2	4	4	0	R
133	VIC	Estia Health Heidelberg West (2314)	97	29	19	68	67	10	R
134	VIC	Estia Health Keilor (2844)	4	2	2	2	2	0	R
135	VIC	Estia Health Keilor 2. (2844)	42	24	18	18	18	6	R
136	VIC	Estia Health Keysborough (2328)	21	8	5	13	13	3	R
137	VIC	Estia Health South Morang	79	56	49	23	15	8	Α
138	VIC	Eva Tilley Memorial Hostel	8	4	0	4	0	0	R
139	VIC	Ferndale Gardens Aged Care Services	35	19	0	16	0	1	R

No.	State	Residential Aged Care Facility	Total Cases	Resident total	Resident resolved	Staff total	Staff Resolved	Resident deaths ⁸	Resolved / Active
140	VIC	Florence Aged Care (6839)	46	28	20	18	18	8	R
141	VIC	Forest Lodge Residential Aged Care	14	13	0	1	0	0	А
142	VIC	Fronditha Clayton Aged Care Facility	2	0	0	2	0	0	R
143	VIC	Fronditha Thalpori Aged Care Services - St Albans (5474)	3	1	0	2	2	1	R
144	VIC	Glanville Village	3	3	0	0	0	1	Α
145	VIC	Glendale Aged Care (1889)	93	45	29	48	48	16	R
146	VIC	Glendale Aged Care (Second Outbreak)	3	0	0	3	0	0	R
147	VIC	Glenlyn Aged Care Facility (2725)	63	40	36	23	23	4	R
148	VIC	Grace of Mary Greek Cypriot Elderly Hostel (2276)	55	22	11	33	33	11	R
149	VIC	Grand Cedar	2	0	0	2	0	0	R
150	VIC	Gregory Lodge (3028) - Royal Freemasons	66	39	24	27	27	15	R
151	VIC	Hammond Care Caulfield Village Aged Care Facility (2334)	2	2	2	0	0	0	R
152	VIC	Holloway Aged Care Services (2116)	3	1	0	2	2	1	R
153	VIC	Holloway Aged Care Services (Second Outbreak)	2	1	0	1	0	0	R

No.	State	Residential Aged Care Facility	Total Cases	Resident total	Resident resolved	Staff total	Staff Resolved	Resident deaths ⁸	Resolved / Active
154	VIC	James Barker House (2263)	3	1	1	2	2	0	R
155	VIC	Japara Central Park (2769)	40	18	15	22	22	3	R
156	VIC	Japara Central Park (Second Outbreak)	5	4	0	1	0	0	А
157	VIC	Japara Elanora (5312)	63	31	19	32	32	12	R
158	VIC	Japara Goonawarra (3026)	103	53	33	50	50	20	R
159	VIC	Japara Kingston Gardens (1992)	3	1	0	2	0	0	R
160	VIC	Japara Millward (2323)	36	19	15	17	17	4	R
161	VIC	Japara The Regent (27311)	42	21	18	21	21	3	R
162	VIC	Japara Trugo Place	2	0	0	2	0	0	R
163	VIC	Japara Viewhills Manor	4	3	0	1	0	0	R
164	VIC	Kalyna Care (1921)	101	57	31	44	44	26	R
165	VIC	Kirkbrae Presbytarian Homes (2894)	115	61	40	54	54	21	R
166	VIC	Langford Grange	36	31	0	5	0	7	R
167	VIC	Lifeview Emerald Glades (5386)	23	18	3	5	0	0	А
168	VIC	Liscombe House (2015)	2	0	0	2	2	0	R

No.	State	Residential Aged Care Facility	Total Cases	Resident total	Resident resolved	Staff total	Staff Resolved	Resident deaths ⁸	Resolved / Active
169	VIC	Little Sisters of the Poor, Northcote (2169)	3	1	0	2	1	1	R
170	VIC	Lynden Aged Care (1861)	3	1	1	2	2	0	R
171	VIC	Maculata Place Shepparton Villlages (2107)	3	1	1	2	2	0	R
172	VIC	Martin Luther Homes (1951)	2	0	0	2	2	0	R
173	VIC	McGregor Gardens Aged Care (2874) - Menarock Life	4	1	1	3	3	0	R
174	VIC	McGregor Gardens Aged Care (Third outbreak)	12	12	0	0	0	2	А
175	VIC	Mecwacare John Atchison Centre (26621)	84	45	27	39	39	18	R
176	VIC	Mercy Place Dandenong (1944)	21	13	10	8	8	3	R
177	VIC	Mercy Place East Melbourne (5928) second outbreak)	5	3	0	2	0	0	R
178	VIC	Mercy Place Montrose (2994)	2	0	0	2	2	0	R
179	VIC	Mercy Place Parkville (6493)	97	58	36	39	39	22	R
180	VIC	Mercy Place Templestowe (1978)	2	1	1	1	1	0	R
181	VIC	Mercy Place Wyndham (2862)	5	2	1	3	3	1	R
182	VIC	Mitchell House Hostel Morwell (1880)	2	1	1	1	1	0	R

No.	State	Residential Aged Care Facility	Total Cases	Resident total	Resident resolved	Staff total	Staff Resolved	Resident deaths ⁸ 9	Resolved / Active
183	VIC	Montefiore Homes Community Residence - Jewish Care Hannah and Daryl Cohen Centre Windsor Aged Care Facility (1783)	67	33	31	34	34	2	R
184	VIC	Newmans on the Park	2	0	0	2	0	0	R
185	VIC	Olivet Aged Persons Home (Second Outbreak)	40	29	0	11	0	3	Α
186	VIC	Opal Hobsons Bay Altona North (2285)	37	22	13	15	15	9	R
187	VIC	Opal Meadow Heights Care Community	34	25	13	9	0	13	R
188	VIC	Opal South Valley (5199)	56	32	24	24	24	8	R
189	VIC	Ottoman Village Aged Care	30	22	0	8	0	2	R
190	VIC	Outlook Gardens Aged Care (1935)	99	41	28	58	58	13	R
191	VIC	P.S. Hobson Nursing Home (2976)	2	0	0	2	1	0	R
192	VIC	Point Cook Manor Aged Care (7466)	2	0	0	2	2	0	R
193	VIC	Princeton View (6033)	71	28	19	43	43	9	R
194	VIC	Rathdowne Place Aged Care, Carlton (7104)	9	1	1	8	8	0	R
195	VIC	Regis Brighton (5542)	67	24	13	43	43	11	R
196	VIC	Regis Cranbourne (5316)	2	0	0	2	2	0	R

No.	State	Residential Aged Care Facility	Total Cases	Resident total	Resident resolved	Staff total	Staff Resolved	Resident deaths ⁸ 9	Resolved / Active
197	VIC	Regis Dandenong North	28	23	0	5	0	1	А
198	VIC	Regis Fawkner (3030)	5	4	3	1	1	1	R
199	VIC	Regis Fawkner (Second Outbreak)	26	19	17	7	7	2	R
200	VIC	Regis Macleod (2654)	2	0	0	2	2	0	R
201	VIC	Regis Macleod 2 (2654)	2	0	0	2	2	0	R
202	VIC	Riddell Gardens, Sunbury (5594)	2	2	0	0	0	2	R
203	VIC	Rosehill Aged Care (2682) - Menarock Life	82	51	34	31	31	17	R
204	VIC	Royal Freemasons - Monash Gardens (2009)	2	0	0	2	2	0	R
205	VIC	Ruckers Hill (5485) - BlueCross	108	48	36	60	60	12	R
206	VIC	Sacred Heart Community	21	18	0	3	0	1	R
207	VIC	Sheriden Aged Care (2206) (Kyabram District Health Service)	5	2	0	3	3	0	R
208	VIC	St Basil's Home for the Aged in Victoria (1909)	191	94	49	97	97	45	R
209	VIC	St Vincent Care Services Eltham (2167)	2	0	0	2	2	0	R
210	VIC	Sunlight Residential Aged Care (Second Outbreak)	3	1	0	2	0	0	R
211	VIC	Sutton Park Assisted Aged Care (5363)	77	46	39	31	31	7	R

No.	State	Residential Aged Care Facility	Total Cases	Resident total	Resident resolved	Staff total	Staff Resolved	Resident deaths ⁸	Resolved / Active
212	VIC	Talbot Place (2268)	2	0	0	2	1	0	R
213	VIC	The Ashley	3	2	0	1	0	0	R
214	VIC	The Bays Aged Care Facility	21	17	12	4	4	4	R
215	VIC	The Belmont Residential Aged Care	6	5	0	1	0	0	R
216	VIC	Twin Parks Aged Care - Reservoir (2054)	125	79	57	46	46	22	R
217	VIC	Uniting Agewell Box Hill (1847)	2	0	0	2	2	0	R
218	VIC	Uniting AgeWell Kingsville (2110)	2	0	0	2	2	0	R
219	VIC	Uniting AgeWell Kingsville (2110) Second outbreak	7	5	0	2	0	1	Α
220	VIC	Uniting AgeWell Preston 2 (2748)	2	0	0	2	2	0	R
221	VIC	Uniting AgeWell Strathdon	19	13	0	6	0	1	R
222	VIC	Unting AgeWell Preston	2	1	0	1	0	0	R
223	VIC	Victoria Grange RACF	9	6	5	3	0	0	А
224	VIC	Villa Maria Catholic Homes Berwick Aged Care Residence (2257)	8	5	5	3	3	0	R
225	VIC	Villa Maria Catholic Homes St Bernadette's Aged Care Residence	2	1	0	1	0	0	R

No.	State	Residential Aged Care Facility	Total Cases	Resident total	Resident resolved	Staff total	Staff Resolved	Resident deaths ⁸ 9	Resolved / Active
226	VIC	Villa Maria Catholic Homes St Bernadette's Aged Care Residence (2081)	17	4	1	13	13	3	R
227	VIC	Villa Maria Catholic Homes St Bernadette's Aged Care Residence (2081) second outbreak	6	5	0	1	0	0	А
228	VIC	Villa Maria Catholic Homes Wantirna Aged Care Residence (Third Outbreak)	31	26	0	5	0	0	А
229	VIC	Village Glen Aged Care Residences - Mornington (5911)	38	21	16	17	17	5	R
230	VIC	Water Gardens	55	37	18	7	2	2	А
231	VIC	Weary Dunlop Retirement Village	2	1	0	1	0	0	R
232	VIC	Western Health - Hazeldean Transition Care (6137)	33	22	15	11	11	7	R
233	VIC	Westernport Nursing Home (2196)	2	0	0	2	2	0	R
234	VIC	Westernport Nursing Home (second Outbreak)	11	9	9	2	2	0	R
235	VIC	Westgarth (5940) - BlueCross	32	14	8	18	18	6	R
236	VIC	Wintringham Eunice Seddon Home	2	0	0	2	0	0	R
237	WA	Aegis Ascot, WA Department of Health (5957)	2	0	0	2	2	0	R