Sexual health medicine

Australian Government Department of Health

2016 Factsheet

Sexual health medicine is the specialised area of medical practice concerned with healthy sexual relations, including freedom from sexually transmissible infections (STIs), unplanned pregnancy, coercion, and physical or psychological discomfort associated with sexuality. A minimum of three years full-time advanced training through the Royal Australasian College of Physicians, Australasian Chapter of Sexual Health Medicine is required to specialise in this area.

Workforce

In 2016, there were 114 sexual health medicine specialists employed in Australia, of whom 28.1% worked in the private sector. Over 85% of sexual medicine specialists who completed the 2016 National Health Workforce Survey indicated they were clinicians.

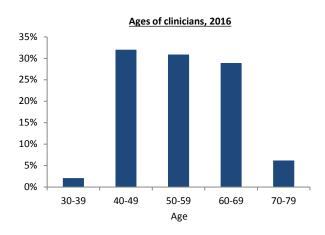


* Includes educators, teachers and roles reported by survey respondents that did not fit predefined survey categories.

Demographics of clinicians

Males represented 45.4% of clinicians in 2016 and had an average age of 56.3 years. Females represented 54.6% of clinicians and were on average 2.2 years younger than males.

Category	% of clinicians	Average age	Average hours per week
Male	45.4%	56.3	26.6
Female	54.6%	54.1	27.2
Clinician total	100.0%	55.1	26.9



Distribution of clinicians

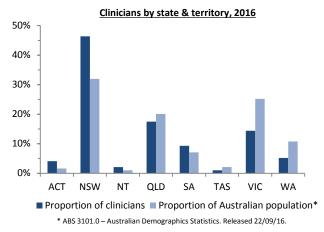
In 2016, the majority (84.5%) of clinicians were located in a major city or a location considered as MMM1 under the Modified Monash Model classification system.

			linicians b onash Mo				
MMM							
category	1	2	3	4	5	6	7
%	84.5	8.3	6.2	-	-	1.0	-

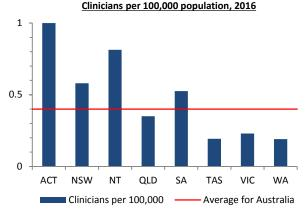
Quick facts of clinician workforce



Nearly half of all sexual health medicine clinicians indicated their principle place of practice was located in New South Wales.



The Australian Capital Territory had the highest ratio of clinicians in 2016 with 1.0 per 100,000 population. The Northern Territory had the second highest ratio with 0.8 per 100,000 population.



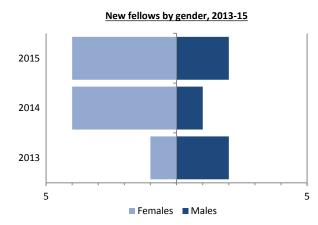
New fellows

The number of sexual health medicine new fellows in 2015(6) was double the number in 2013(3). The number of overseas trained new fellows who obtained their specialist qualification outside of Australia in 2015(4) was four times higher than the number in 2013(1).

Number of new fellows, 2013-15			
	2013	2014	2015
Trained in Australia	2	3	2
Overseas trained	1	2	4
Total	3	5	6

NHWDS Data Tool and Resources

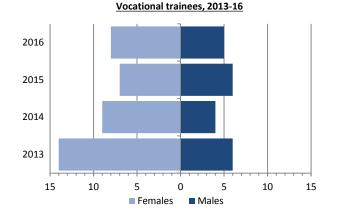
In 2015, 66.7% of new fellows were female.



Vocational training

Female trainees outnumbered male trainees in every year between 2013 and 2016. During this period, the total number of trainees decreased by 35.0%.

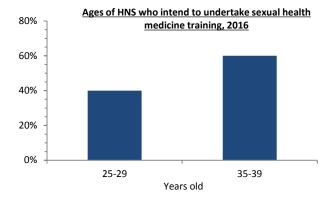
Trainee numbers, 2013-16				
Year	Females	Males	Total	
2013	14	6	20	
2014	9	4	13	
2015	7	6	13	
2016	8	5	13	
Change 2013-16 (%)	-42.9%	-16.7%	-35.0%	



Vocational intentions

In 2016, there were 5 Hospital Non-Specialists (HNS*) who indicated their intention to undertake vocational training in sexual health medicine. They were aged between 25 and 39 years old.

* A HNS is a medical practitioner employed in a salaried position mainly in a hospital. They do not hold a specialist qualification and are not training to obtain one. They include career medical officers, hospital medical officers, interns, principal house officers, resident medical officers and registrars



Workforce dynamics indicator*

The workforce dynamics indicator highlights areas of concern in the future. The indicators measured and their current status is highlighted in the table below.

Note: The workforce dynamics indicators are for workforce assessment purposes only and are not intended to guide future training numbers.

* Further information on the workforce dynamics Indicator is available at health.gov.au



Indicator	Description	Status
Ageing of workforce	Workforces with higher average ages are more susceptible to higher exit rates due to retirements.	
Replacement rate	This measure indicates whether trainee numbers are sufficient to replace the numbers leaving the workforce.	
Reliance on Overseas Trained Specialists (OTS)	Workforces with high proportions of OTS are of concern because they depend on a supply stream affected by immigration policies that change.	
Duration of training program	This measure indicates how long it takes to train a replacement workforce.	

References

1) National Health Workforce Dataset (NHWDS): Medical Practitioners 2016.

Australian Medical Association (AMA) Career Pathways Guide.
Medical Education and Training Report 1st edition (Unpublished).
ABS 3101.0 – Australian Demographics Statistics. Released 22/09/16

National Medical Training Advisory Network (NMTAN) – Prevocational Doctor Factsheet Methodology Paper.

Copyright

© 2017 Commonwealth of Australia as represented by the Department of Health

This work is copyright. You may copy, print, download, display and reproduce the whole or part of this work in unaltered form for your own personal use or, if you are part of an organisation, for internal use within your organisation, but only if you or your organisation:

a) do not use the copy or reproduction for any commercial purpose; and

b) retain this copyright notice and all disclaimer notices as part of that copy or reproduction. Apart from rights as permitted by the Copyright Act 1968 (Cth) or allowed by this copyright

notice, all other rights are reserved, including (but not limited to) all commercial rights.

Requests and inquiries concerning reproduction and other rights to use are to be sent to the Communication Branch, Department of Health, GPO Box 9848, Canberra ACT 2601, or via e-mail to corporatecomms@health.gov.au.