

Australian Government



Department of Health

COVID-19 outbreaks in Australian residential aged care facilities

National snapshot

As at 8:00am on 17 September 2021 there are 262 active cases of COVID-19 related to aged care across 47 residential aged care facilities.

Table 1: Aged Care COVID-19 data as at 0800 on 17 September 2021¹

Active outbreaks	47
Active resident cases	172
Active staff cases	90
Deaths this calendar year	24 ²
Total number of residential aged care facilities that have had an outbreak	305
Total number of outbreaks at residential aged care facilities	329
Number of residential aged care facilities with resolved outbreaks	261 (282 outbreaks closed)
Number of residential aged care facilities with resolved outbreaks with only one case (resident or staff member) of COVID-19	138
Total resident cases	2,338
Recovered resident cases	1,422 ³
Total staff cases	2,427
Recovered staff cases	2,337

¹ Includes transition care

² In New South Wales, COVID-19 death is defined as a death in a confirmed case unless there is a clear alternative cause of death that cannot be related to COVID-19. There should be no period of complete recovery from COVID-19 between illness and death.

³ 17 September 2021 - Care recipient and staff recoveries have been revised to accurately reflect the findings of ongoing RACF surveillance.

Analysis

Current situation in Australia

As at 12:00 hrs 17 September 2021 there has been a total of 80,402 cases of COVID-19 reported, including 18,951⁴ active cases and 1,128 deaths in Australia.

As at 8:00 am 17 September 2021 there are 47 active outbreaks in Australia:

- twenty (20) resident cases, including one (1) confirmed COVID resident death and 11 residents who have recovered, and five (5) active staff cases of COVID-19 in Advantage Care at Prestons Lodge, NSW;
- one (1) active resident case and one (1) active staff case in Alkira Gardens, Miranda, NSW;
- one (1) active staff case of COVID-19 in Arrum Kincumber, NSW;
- one (1) active staff case of COVID-19 in Bass Hill Aged Care, NSW;
- one (1) active resident case and one (1) active staff case of COVID-19 in Beechwood Aged Care, Revesby, NSW;
- one (1) active staff case of COVID-19 in Beecroft Nursing Home, NSW;
- one (1) active staff case of COVID-19 in Buckland Aged Care Services, NSW;
- one (1) active staff case of COVID-19 in Bupa Greenacre, Greenacre, NSW;
- one (1) active staff case of COVID-19 in Carino Care at Oatley, NSW;
- one (1) active resident case and one (1) active staff case of COVID-19 in Casa Mia Aged Care Centre, Padstow, NSW;
- twelve (12) resident cases including one (1) confirmed COVID resident death and five (5) active staff cases of COVID-19 in Catholic Healthcare Holy Spirit Aged Care Facility, Dubbo, NSW;
- 16 active resident case including three (3) confirmed COVID resident deaths and five (5) active staff case of COVID-19 in Catholic Healthcare St Mary's Villa, Dubbo, NSW;
- one (1) active staff case of COVID-19 in Cherrybrook Christian Care Centre, Cherrybrook, NSW;
- one (1) active staff case of COVID-19 in Columbia Aged Care Services, Willowood Centre, Chatswood;
- one (1) active resident cases and two (2) active staff case of COVID-19 in Courtlands Aged Care Facility, NSW;
- one (1) active staff case of COVID-19 in Estia Health Bexley Park, NSW;
- three (3) active staff cases of COVID-19 in Frank and Jess Kennett Home, NSW;
- eighteen (18) active resident cases and two (2) active staff cases of COVID-19 in Frederic House, NSW;
- 20 active resident cases, including 3 residents who have recovered, and four (4) active staff case of COVID-19 in Gallipoli Home, Auburn, NSW;
- 40 active resident cases, including two (2) confirmed COVID resident deaths, and six (6) active staff case of COVID-19 in Guildford Nursing Home, Guildford, NSW;
- one (1) active resident case and one (1) active staff case of COVID-19 in HammondCare Bond House, NSW;
- one (1) active staff case of COVID-19 in HammondCare Horsley, NSW;

⁴ Classification of active cases varies by jurisdiction.

- a total of 33 resident cases, including two (2) confirmed COVID resident deaths and 10 residents who have recovered, and twelve (12) active staff cases of COVID-19 in Hawkesbury Living Nursing Home, NSW;
- one (1) active staff case of COVID-19 in Hixson Gardens Aged Care Facility, NSW;
- two (2) active staff case of COVID-19 in Jesmond Aged Care, Strathfield, NSW;
- ten (10) active resident COVID-19 cases and one (1) acitve staff COVID-19 case in Mildred Symons House, Jannali, NSW;
- six (6) active resident COVID-19 cases and two (2) active staff cases of COVID-19 in Northcourt Nursing Home, NSW;
- three (3) active staff case of COVID-19 in Opal Canterbury Place Care Community, Canterbury, NSW;
- one (1) active staff case of COVID-19 in Opal Meadowbank Grove, West Ryde, NSW;
- two (2) active staff cases of COVID-19 in Pacific Lodge, NSW;
- one (1) active staff case of COVID-19 in Percy Miles Villa, NSW;
- one (1) active staff case of COVID-19 in Regis Rose Bay, NSW;
- one (1) active staff case of COVID-19 in Southern Cross Care Marian Nursing Home, North Paramatta, NSW;
- one (1) active resident COVID-19 case and one (1) active staff case of COVID-19 in St George Aged Care Facility, Bexley, NSW; (second outbreak);
- two (2) active staff COVID-19 cases in St Simeon Village Nursing Home, Plumpton, NSW;
- one (1) active staff COVID-19 case in SummitCare Penrith, Penrith, NSW;
- one (1) active staff case of COVID-19 in Thomas and Rosetta Agst Aged Care Facility, NSW;
- one (1) active staff case of COVID-19 in Uniting Aldersgate Lilyfield, NSW;
- nine (9) active resident cases including one (1) confirmed COVID resident death, and one (1) active staff of COVID-19 in Uniting Edinglassie, Penrith, NSW;
- two (2) active staff cases of COVID-19 in Uniting Hawkesbury, Richmond, NSW;
- one (1) active staff case of COVID-19 in Uniting Mullauna, Blacktown (second outbreak), NSW;
- two (2) active resident cases and two (2) active staff cases of COVID-19 in Uniting Springwood, NSW;
- 14 resident cases and one (1) active staff case of COVID-19 in Yallambee Village, NSW;
- one (1) active staff case of COVID-19 in Craigcare Moonee Ponds, VIC;
- one (1) active staff case of COVID-19 in Hope Aged Care Gladstone Park, VIC;
- one (1) active staff case of COVID-19 in Japara Bayview Carrum Downs, VIC;
- one (1) active staff case of COVID-19 in Twin Parks Aged Care, VIC.

In NSW, all residential age care facilities are being monitored through the NSW Aged Care State Health Emergency Operations Centre. A Commonwealth Health Departmental officer is embedded with the NSW State Health Emergency Operations Centre, with additional supports activated as the need arises. The Commonwealth is supporting both facilities with workforce surge deployments, including a Clinical First Responder.

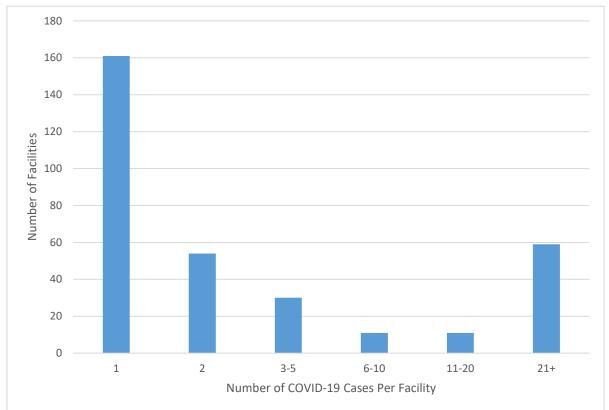
On 29 July 2021, the Australian Government (Government) Chief Medical Officer has extended the Hotspot for the purposes of Commonwealth support for all LGAs in Greater Sydney, including the Blue Mountains, Central Coast, Shellharbour and Wollongong until 11:59pm on 28 August 2021, with further review on or before 28 August 2021.

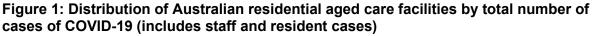
Professor Paul Kelly on 19 August 2021 extended the current Hotspot for the purposes of Commonwealth support for all LGAs within New South Wales, until 11:59pm on 28 August 2021. This state-wide hotspot declaration has been further extended to 1 October 2021.

Acting Chief Medical Officer Professor Michael Kidd on 21 August 2021 declared the state of Victoria a Hotspot for the purpose of Commonwealth support from 11:59pm on 21 August 2021 until 11:59pm on 2 September 2021. This state-wide hotspot declaration has been extended to 23 September 2021. On 9 September 2021, the Chief Medical Officer, Professor Paul Kelly, lifted the hotspot for all Victorian local government areas, excluding those in Greater Melbourne and the City of Greater Shepparton. The Hotspot will remain in place in these areas until 23 September 2021.

Professor Kelly declared on 12 August that the Australian Capital Territory (ACT) a Hotspot for the purpose of Commonwealth support from 11:59pm on 12 August 2021, for an initial period of 7 days until 11:59pm on 19 August 2021. This Territory-wide hotspot declaration has been extended to 17 September 2021. This has been further extended to 1 October 2021.

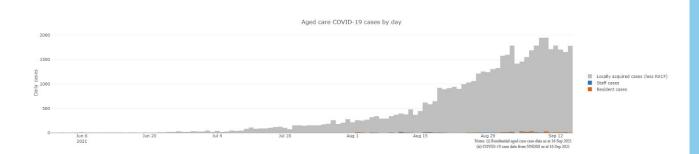
Declaring a hotspot for Commonwealth support triggers additional supports, such as the Support for Aged Care Workers in COVID-19 (SACWIC) grant to support providers to implement single site working arrangements in specified locations within the hotspot area and in areas in close proximity to the hotspot area.





Of the 326 residential aged care facilities that have had a case(s) of COVID-19, 161 facilities (49.3 per cent) have had a single case of COVID-19. As at 17 September 2021, 90 per cent of all residential aged care facilities have had no cases of COVID-19 in residents or staff.

Figure 2: Number of daily reported COVID-19 cases in Australian residential aged care facilities overlayed with national locally acquired cases⁵.



International comparisons

During the COVID-19 pandemic, no country has been able to avoid outbreaks or deaths in residential aged care when there has been widespread community transmission.

The Australian death rate is 0.38 per cent (3.8 in 1,000) against the total number of residential aged care beds across the country.

By comparison, Canada has experienced more than 22 times the number of deaths in care homes than Australia as at 14 September 2021.

- As at 14 September 2021, Canada had experienced 27,141 deaths. This includes 15,285 deaths at residential in care homes (or 57 per cent).
- 63 per cent of all aged care homes in Canada have had reported cases of COVID-19 in residents or staff (compared to 10.7 per cent in Australia).

Workforce in active residential aged care outbreaks

As at 10 September 2021, workforce surge staff have around 43,000 shifts in aged care services impacted by COVID-19 and deployed over 4,600 individual workers, including GPs, nurses, care workers, allied health workers, executive and ancillary staff. This includes:

Agency	Resources Supplied (as at 10 September 2021)
State and NACER (National Aged Care Emergency Response) Teams	 Tasmanian Government: 7 clinical and 2 support staff. Western Australian Government: 19 clinical personnel and 4 support staff. South Australian Government: 18 clinical personnel and 4 support staff. 12 NACER teams (70 personnel) have been deployed. The deployment of State and NACER teams is now complete.

⁵ National daily cases sourced from NNDSS data as at 17 September 2021 and are filtered to locally acquired cases. Case numbers reflect the date of reporting which may differ to diagnosis date. Residential aged care facility staff and resident data sourced from the Department of Health Aged Care COVID Liaison Team. Totals reflect the date of case report and may be affected by delayed reporting.

^{&#}x27;RACF' refers to cases in residential aged care facilities (staff and residents)

Agency	Resources Supplied (as at 10 September 2021)
Recruitment, Consulting, and Staffing Association (RCSA)	Staff supplied to fill 28,886 shifts.
Healthcare Australia	Staff supplied filled 5,332 shifts for workforce surge and 2,295 shifts for NACER teams.
Mable	Supplied 130 staff to fill 2,711 shifts.
Aspen Medical	Supplied 283 staff to fill 847 roles including clinical first responders.
Health X	Supplied 43 staff to fill 2,336 shifts.
Torrens Health	Supplied 1,248 shifts in surge workforce roles and 1,270 shifts as Residential Aged Care visitation Assistants (RACVAs).
Residential Aged Care Visitation Assistant (RACVA)	RACVAs completed 1,270 shifts.

Provision of personal protective equipment (PPE)

A range of resources and online training on the use of PPE is available on the Department's website for aged care workers.

Since March 2020, the Commonwealth Government has been working with state and territory governments to ensure aged care facilities have sufficient PPE. PPE is dispatched both directly from the National Medical Stockpile (NMS) and by jurisdictions on the NMS' behalf, depending on the specific circumstances.

As at 13 September 2021, the NMS has provided aged care facilities with approximately:

- 21 million masks
- 5 million gowns
- 15 million gloves
- 5 million goggles and face shields
- 90,000 bottles of hand sanitiser

The NMS remains well positioned to respond rapidly to critical shortages of PPE and other medical supplies anywhere in Australia. This includes a series of bulk dispatches of personal protective equipment (PPE) intended to avert any potential critical supply shortages, as well as urgent deployments to organisations and individuals at risk of exposure to COVID-19.

Testing of aged care residents and staff

The Australian Government has engaged Sonic Healthcare to provide a dedicated pathology service for the testing of suspected cases of COVID-19 in residential aged care facilities. The service is intended to supplement existing public health pathology services in aged care through the provision of services from the private sector as required. Testing regimens for residents and staff at aged care facilities that experience a COVID-19 outbreak is based on advice from the relevant Public Health Unit.

As at 14 September 2021, under contract with the Commonwealth, Sonic Healthcare has conducted 622,912 COVID-19 tests at 2,635 unique residential aged care facilities (RACFs) nationally. Of the 622,910 tests conducted 3,131 have been positive.

Rapid Antigen Testing in Aged Care Facilities

The Australian Government is initially making rapid antigen testing (RAT) available to the following services and providers in high-risk (LGAs) of concern across Greater Sydney and Western New South Wales (NSW):

- residential aged care (including over 380 Residential Aged Care Facilities, Multi-Purpose Services, and the National Aboriginal and Torres Strait Islander Flexible Aged Care Program)
- home care
- short-term restorative care
- services delivered through the Commonwealth Home Support Program.

As of 17 September 2021, a total of **683,700 RAT tests** have been delivered from the National Medical Stockpile (NMS), for an initial 6 weeks supply, to 199 residential aged care facilities in NSW, so they can screen workers and visitors (not residents), on a voluntary basis. More information about this program is available at the Department of Health Website - Rapid antigen testing in aged care | Australian Government Department of Health

Eligible aged care services in LGAs of NSW as at 17/9/21	Total
Residential aged care facilities (RACFs) Greater Sydney	347
Residential aged care facilities (RACFs) Western NSW	33
Other aged care settings (including Home care and Commonwealth Home Support Programme)	500
Total number of eligible aged care services	880

In addition, the Department is concurrently running a RAT pilot program in residential aged care settings. Phase 1 of the pilot commenced on 16 August 2021 in COVID-19 affected areas in Greater Sydney. Ten facilities have started on the pilot. The pilot will be used to inform decisions around scaling and expansion into other settings. As of 17 September 2021, a total of 17,987 RAT tests have been delivered to facilities that have agreed to participate in Phase 1 of the pilot (4 weeks supply).

Additional sites are being canvassed following approval to expand and extend the pilot to a further 70 sites for a further eight (8) weeks.

Vaccination in Residential Aged Care Facilities

As at 17 September 2021, a total of 326,768 doses have been administered to residents in residential aged care facilities.

All 883 facilities across NSW have received both a dose 1 and dose 2 Commonwealth in reach vaccination clinic.

The Commonwealth is actioning roving clinics in 23 LGA's within Sydney effected areas. There are 271 facilities receiving clinics, which offer vaccine to any residents and staff yet to receive a vaccine. The Commonwealth in-reach vaccination program has delivered 1,649 roving clinics to provide make up doses to residents and staff who require vaccination.

As at 17 September 2021, 269 facilities have received a third dose clinic and 267 a fourth dose clinic

Infection control and audits

The Aged Care Quality and Safety Commission (Commission) conducted an infection control monitoring (ICM) program in all Australian jurisdictions, working in partnership with local health authorities. This program was in addition to the Commission's usual assessment and auditing program, and included spot checks to residential aged care services, without an outbreak, to check compliance with PPE and infection control arrangements. The purpose of the visit was to observe infection control practices, to ensure that staff, management and visitors were adhering to safe personal protective equipment protocols and to safe infection control arrangements as required under the quality standards.

As at 16 September 2021, the Commission has undertaken 2,864 spot checks to observe infection control practices and PPE protocols in residential aged care facilities. The Commission is transitioning to a COVID-normal regulatory response and has ICM Spot Check Visit program. ICM spot check visits will no longer be undertaken as separate activities and will instead be undertaken within the Commission's usual regulatory operations.

All residential aged care facilities are required to engage an onsite clinical lead to provide leadership and increase capacity in relation to infection prevention and control. The Australian Government is providing a second payment of the COVID-19 supplement to assist facilities in meeting the additional costs of preparing for and responding to COVID-19.

In addition, under the Commonwealth-State Plan to boost aged care preparedness, states and territories are complementing the activity being undertaken by the Commission through additional site visits by state health services at the local level, which includes work relating to infection prevention and control (see Table 3 below). These visits are strengthening state health service relationships with local aged care services as part of the standing up of joint health aged care emergency response centres in each jurisdiction.

The Australian Government is working collaboratively with the states and territories to further bolster infection prevention and control through high quality face-to-face training in the aged care sector. In particular, the Government has committed \$57.8 million to fund states and territories to deliver additional targeted infection prevention and control (IPC) training to enhance RACF staff IPC skills; and undertake prevention, preparedness and response activities to address a COVID-19 outbreak in RACFs, including supporting RACFs to uplift IPC capacity by providing IPC training.

Table 3: Total Quality Assessment and Monitoring Activities with residential services(including IPC), by type and month 1 August 2020 – to 3 September 2021

Regulatory Activities	Sep- 20	Oct -20	Nov- 20	Dec- 20	Ja n- 21	Fe b- 21	Ma r- 21	Apr -21	May - 21	Jun- 21	Jul- 21	Aug- 21	Sep- 21	Total ⁶
Site visits	580	485	329	360	291	258	293	149	128	118	87	95	59	4,011
Non-site activities	439	343	467	1,123	356	364	252	138	71	584	506	876	521	13,962
Total activities	1,019	828	796	1,483	647	622	545	287	199	702	593	971	580	17,914

⁶ Please note totals are based on data from March 2020 to August 2021, however above is data from August 2020 to August 2021 for readability.

Appendix 1: National residential aged care services with two or more positive COVID-19 cases

Victorian data is from the Public Health Events Surveillance System (PHESS). Case data for residential aged care facilities in all states except Victoria is collected by the Commonwealth Government.⁷

No.	State	Residential Aged Care Facility	Total Cases	Resident total	Resident resolved	Staff total	Staff Resolved	Resident deaths ^{8 9}	Resolved / Active
1	NSW	Advantage Care at Prestons Lodge	25	20	11	5	3	1	А
2	NSW	Alkira Gardens	2	1	0	1	0	0	А
3	NSW	Anglican Care Jesmond Grove	9	7	0	2	0	0	R
4	NSW	Anglicare Mildred Symons House (2nd Outbreak)	11	10	0	1	0	0	А
5	NSW	Ashwood Residential Care Service	3	0	0	3	0	0	R
6	NSW	Beechwood Aged Care	2	1	0	1	0	0	А
7	NSW	Bupa Clemton Park	3	2	0	1	0	0	R
8	NSW	Casa Mia Aged Care Centre (2nd Outbreak)	2	1	0	1	0	0	А
9	NSW	Catholic Healthcare, Holy Spirit Dubbo	17	12	0	5	0	1	А
10	NSW	Catholic Healthcare, St Mary's Villa Dubbo	21	16	0	5	0	3	А

⁷ Data table provided now excludes outbreaks (both active and resolved) where a single case of COVID-19 has been recorded.

⁸ In Victoria, a death is reported when a person with COVID-19 dies during an active outbreak at an aged care facility, irrespective of the cause of death.

⁹ In New South Wales, COVID-19 death is defined as a death in a confirmed case unless there is a clear alternative cause of death that cannot be related to COVID-19. There should be no period of complete recovery from COVID-19 between illness and death.

No.	State	Residential Aged Care Facility	Total Cases	Resident total	Resident resolved	Staff total	Staff Resolved	Resident deaths ^{8 9}	Resolved / Active
11	NSW	Courtlands Aged Care Facility	3	1	0	2	0	0	А
12	NSW	Dorothy Henderson Lodge, BaptistCare	22	17	11	5	5	6	R
13	NSW	Frank and Jess Kennett Home	3	0	0	3	0	0	А
14	NSW	Frederic House	20	18	0	2	0	0	А
15	NSW	Gallipoli Home	24	20	3	4	0	0	А
16	NSW	Greenwood Aged Care	7	6	0	1	0	3	R
17	NSW	Guildford Nursing Home	46	40	0	6	0	2	А
18	NSW	HammondCare Bond House	2	1	0	1	0	0	А
19	NSW	Hawkesbury Living Nursing Home	45	33	10	12	1	2	А
20	NSW	IRT Berlara On the Park	2	0	0	2	0	0	R
21	NSW	Japara Corymbia	2	0	0	2	0	0	R
22	NSW	Jesmond Aged Care	2	0	0	2	0	0	А
23	NSW	Meredith House Nursing Home	6	2	0	4	0	1	R
24	NSW	Newmarch House Aged Care Facility	71	37	18	34	34	19	R
25	NSW	Northcourt Nursing Home	8	6	0	2	0	0	А

No.	State	Residential Aged Care Facility	Total Cases	Resident total	Resident resolved	Staff total	Staff Resolved	Resident deaths ^{8 9}	Resolved / Active
26	NSW	Opal Aged Care Bankstown (1st Outbreak)	6	3	0	3	3	3	R
27	NSW	Opal Aged Care Bankstown (2nd Outbreak)	3	0	0	3	0	0	R
28	NSW	Opal Canterbury Place Care Community	3	0	0	3	0	0	А
29	NSW	Pacific Lodge	2	0	0	2	0	0	А
30	NSW	Pathways Sailor's Bay	2	1	0	1	0	0	R
31	NSW	RFBI Hawkins Masonic Village, Edgeworth Acadia House	20	14	0	6	0	2	R
32	NSW	Rosemore Aged Care Facility	2	0	0	2	0	0	R
33	NSW	St Basil's Randwick	2	1	0	1	0	0	R
34	NSW	St George Aged Care Centre	15	8	5	7	0	3	R
35	NSW	St George Aged Care Centre (2nd Outbreak)	2	1	0	1	0	0	А
36	NSW	St Mary's Villa Residential Aged Care	2	1	0	1	0	0	R
37	NSW	St Simeon Village	2	0	0	2	0	0	А
38	NSW	Stanmore Place Community Care	2	0	0	2	0	0	R
39	NSW	Storm Village - Anglican Care	2	0	0	2	2	0	R
40	NSW	SummitCare Baulkam Hills	13	6	6	7	7	0	R

No.	State	Residential Aged Care Facility	Total Cases	Resident total	Resident resolved	Staff total	Staff Resolved	Resident deaths ^{8 9}	Resolved / Active
41	NSW	SummitCare Randwick	2	0	0	2	0	0	R
42	NSW	Uniting Edinglassie	10	9	0	1	0	1	А
43	NSW	Uniting Hawkesbury Richmond	2	0	0	2	0	0	А
44	NSW	Uniting Mullaluna, Blacktown	3	2	0	1	0	0	R
45	NSW	Uniting Springwood	4	2	0	2	0	0	А
46	NSW	Wyoming Nursing Home	36	27	0	9	0	6	R
47	NSW	Yallambee Village	2	1	0	1	0	0	R
48	NSW	Yallambee Village (2nd outbreak)	15	14	0	1	0	0	А
49	SA	Anglicare Brompton	4	0	0	4	4	0	R
50	TAS	Melaleuca Home For The Aged	2	1	0	1	1	1	R
51	VIC	Arcare Burnside	5	0	0	5	5	0	R
52	VIC	Arcare Craigieburn	82	37	22	45	45	15	R
53	VIC	Arcare Maidstone (1st Outbreak)	7	0	0	7	7	0	R
54	VIC	Arcare Maidstone (2nd Outbreak)	8	3	3	5	5	0	R
55	VIC	Arcare Sydenham	47	22	16	25	25	6	R

No.	State	Residential Aged Care Facility	Total Cases	Resident total	Resident resolved	Staff total	Staff Resolved	Resident deaths ^{8 9}	Resolved / Active
56	VIC	Assisi Centre Aged Care	3	0	0	3	3	0	R
57	VIC	Aurrum Healesville	2	0	0	2	2	0	R
58	VIC	Aurrum Plenty	83	47	34	36	36	13	R
59	VIC	Aurrum Reservoir	3	0	0	3	3	0	R
60	VIC	Avonlea Grange Hostel	2	0	0	2	2	0	R
61	VIC	Baptcare Brookview Community	21	10	9	11	11	1	R
62	VIC	Baptcare Strathalan Community	2	0	0	2	2	0	R
63	VIC	Baptcare The Orchards Community	2	0	0	2	2	0	R
64	VIC	Baptcare Wyndham Lodge Community	232	101	71	131	131	30	R
65	VIC	Benetas St George's	70	32	20	38	38	12	R
66	VIC	Bill Crawford Lodge	5	2	2	3	3	0	R
67	VIC	BlueCross Autumdale	54	24	11	30	30	13	R
68	VIC	BlueCross Baradine	2	0	0	2	2	0	R
69	VIC	BlueCross Chelsea Manor	5	0	0	5	5	0	R
70	VIC	BlueCross Elly Kay	2	1	0	1	1	1	R

No.	State	Residential Aged Care Facility	Total Cases	Resident total	Resident resolved	Staff total	Staff Resolved	Resident deaths ^{8 9}	Resolved / Active
71	VIC	BlueCross Ivanhoe	5	0	0	5	5	0	R
72	VIC	BlueCross Riverlea (1st Outbreak)	3	0	0	3	3	0	R
73	VIC	BlueCross Ruckers Hill	108	48	36	60	60	12	R
74	VIC	BlueCross Silverwood	2	0	0	2	2	0	R
75	VIC	BlueCross The Boulevard	69	36	22	33	33	14	R
76	VIC	BlueCross Westgarth	32	14	8	18	18	6	R
77	VIC	Boyne Russell House	2	0	0	2	2	0	R
78	VIC	Bupa Edithvale	78	44	26	34	34	18	R
79	VIC	Bupa Greensborough	2	0	0	2	2	0	R
80	VIC	Bupa Sunshine	2	0	0	2	2	0	R
81	VIC	Bupa Templestowe	11	3	1	8	8	2	R
82	VIC	Bupa Traralgon	19	7	5	12	12	2	R
83	VIC	Bupa Woodend	4	1	1	3	3	0	R
84	VIC	Campbell Place Aged Care Facility	2	0	0	2	2	0	R
85	VIC	Chomley House Hostel	2	0	0	2	2	0	R

No.	State	Residential Aged Care Facility	Total Cases	Resident total	Resident resolved	Staff total	Staff Resolved	Resident deaths ^{8 9}	Resolved / Active
86	VIC	Churches of Christ Care Arcadia Aged Care Service Essendon	22	10	6	12	12	4	R
87	VIC	Coppin Centre Melbourne	2	0	0	2	2	0	R
88	VIC	Craigcare Pascoe Vale	94	47	31	47	47	16	R
89	VIC	Cumberland Manor	107	53	42	54	54	11	R
90	VIC	Doutta Galla Footscray Aged Care Facility (2nd Outbreak)	56	30	21	26	26	9	R
91	VIC	Doutta Galla Lynch's Bridge Aged Care Facility	2	0	0	2	2	0	R
92	VIC	Doutta Galla Woornack Aged Care Facility	42	20	12	22	22	8	R
93	VIC	Doutta Galla Yarraville Village Aged Care Facility	86	42	25	44	44	17	R
94	VIC	Edenvale Manor Aged Care Facility	20	14	10	6	6	4	R
95	VIC	Embracia Moonee Valley	61	26	17	35	35	9	R
96	VIC	Epping Gardens	190	103	65	87	87	38	R
97	VIC	Estia Health Ardeer	133	49	32	84	84	17	R
98	VIC	Estia Health Glen Waverley	6	2	2	4	4	0	R
99	VIC	Estia Health Heidelberg West	97	29	19	68	67	10	R

No.	State	Residential Aged Care Facility	Total Cases	Resident total	Resident resolved	Staff total	Staff Resolved	Resident deaths ^{8 9}	Resolved / Active
100	VIC	Estia Health Keilor (1st Outbreak)	4	2	2	2	2	0	R
101	VIC	Estia Health Keilor (2nd Outbreak)	42	24	18	18	18	6	R
102	VIC	Estia Health Keysborough	21	8	5	13	13	3	R
103	VIC	Florence Aged Care Facility	46	28	20	18	18	8	R
104	VIC	Fronditha Thalpori Aged Care Services - St Albans	3	1	0	2	2	1	R
105	VIC	Glendale Aged Care	93	45	29	48	48	16	R
106	VIC	Glenlyn Aged Care Facility	63	40	36	23	23	4	R
107	VIC	Grace Of Mary Greek Cypriot Elderly Hostel	55	22	11	33	33	11	R
108	VIC	HammondCare - Caulfield Village Aged care Facility	2	2	2	0	0	0	R
109	VIC	Holloway Aged Care Services	3	1	0	2	2	1	R
110	VIC	James Barker House	3	1	1	2	2	0	R
111	VIC	Japara Central Park	40	18	15	22	22	3	R
112	VIC	Japara Elanora	63	31	19	32	32	12	R
113	VIC	Japara Goonawarra	103	53	33	50	50	20	R
114	VIC	Japara Millward	36	19	15	17	17	4	R

No.	State	Residential Aged Care Facility	Total Cases	Resident total	Resident resolved	Staff total	Staff Resolved	Resident deaths ^{8 9}	Resolved / Active
115	VIC	Japara The Regent	42	21	18	21	21	3	R
116	VIC	Kalyna Care	101	57	31	44	44	26	R
117	VIC	Kirkbrae Kilsyth Nursing Home	115	61	40	54	54	21	R
118	VIC	Liscombe House	2	0	0	2	2	0	R
119	VIC	Little Sisters of the Poor St Joseph's Home	2	1	0	1	1	1	R
120	VIC	Lynden Aged Care	3	1	1	2	2	0	R
121	VIC	Maculata Place Shepparton Villages	3	1	1	2	2	0	R
122	VIC	Martin Luther Homes The Basin	2	0	0	2	2	0	R
123	VIC	Mecwacare John Atchison Centre	84	45	27	39	39	18	R
124	VIC	Menarock Life Emmavale Gardens	4	1	1	3	3	0	R
125	VIC	Menarock Life Essendon Aged Care	47	20	13	27	27	7	R
126	VIC	Menarock Life McGregor Gardens Aged Care	4	1	1	3	3	0	R
127	VIC	Menarock Life Rosehill Aged Care Facility	82	51	34	31	31	17	R
128	VIC	Mercy Place Dandenong	21	13	10	8	8	3	R
129	VIC	Mercy Place Montrose	2	0	0	2	2	0	R

No.	State	Residential Aged Care Facility	Total Cases	Resident total	Resident resolved	Staff total	Staff Resolved	Resident deaths ^{8 9}	Resolved / Active
130	VIC	Mercy Place Parkville	97	58	36	39	39	22	R
131	VIC	Mercy Place Templestowe	2	1	1	1	1	0	R
132	VIC	Mercy Place Wyndham	5	2	1	3	3	1	R
133	VIC	Mitchell House Hostel Morwell	2	1	1	1	1	0	R
134	VIC	Montefiore Homes Community Residence Jewish Care Hannah and Daryl Cohen Centre Windsor Aged Care Facility	67	33	31	34	34	2	R
135	VIC	Opal Hobsons Bay Altona North	37	22	13	15	15	9	R
136	VIC	Opal South Valley	56	32	24	24	24	8	R
137	VIC	Outlook Gardens Aged Care	99	41	28	58	58	13	R
138	VIC	Point Cook Manor Aged Care	2	0	0	2	2	0	R
139	VIC	Princeton View	71	28	19	43	43	9	R
140	VIC	Rathdowne Place Carlton	9	1	1	8	8	0	R
141	VIC	Regis Brighton	67	24	13	43	43	11	R
142	VIC	Regis Cranbourne	2	0	0	2	2	0	R
143	VIC	Regis Fawkner	5	4	3	1	1	1	R

No.	State	Residential Aged Care Facility	Total Cases	Resident total	Resident resolved	Staff total	Staff Resolved	Resident deaths ^{8 9}	Resolved / Active
144	VIC	Regis Macleod	2	0	0	2	2	0	R
145	VIC	Regis Macleod (2nd Outbreak)	2	0	0	2	2	0	R
146	VIC	Riddell Gardens Hostel	2	2	0	0	0	2	R
147	VIC	Royal Freemasons Gregory Lodge	66	39	24	27	27	15	R
148	VIC	Royal Freemasons Monash Gardens Hostel	2	0	0	2	2	0	R
149	VIC	Sheridan Aged Care (Kyabram District Health Service)	3	0	0	3	3	0	R
150	VIC	St Basil's Homes for the Aged in Victoria	191	94	49	97	97	45	R
151	VIC	St Vincent's Care Services Eltham - Eltham Lodge	2	0	0	2	2	0	R
152	VIC	Sutton Park Assisted Aged Care	77	46	39	31	31	7	R
153	VIC	Twin Parks Aged Care Centre	125	79	57	46	46	22	R
154	VIC	Uniting AgeWell Box Hill	2	0	0	2	2	0	R
155	VIC	Uniting AgeWell Kingsville	2	0	0	2	2	0	R
156	VIC	Uniting AgeWell Preston (2nd Outbreak)	2	0	0	2	2	0	R
157	VIC	Villa Maria Catholic Homes Berwick Aged Care Residence	8	5	5	3	3	0	R

No.	State	Residential Aged Care Facility	Total Cases	Resident total	Resident resolved	Staff total	Staff Resolved	Resident deaths ^{8 9}	Resolved / Active
158	VIC	Villa Maria Catholic Homes Corpus Christi Aged Care Residence	3	0	0	3	3	0	R
159	VIC	Villa Maria Catholic Homes St Bernadette's Aged Care Residence	17	4	1	13	13	3	R
160	VIC	Village Glen Aged Care Residences - Mornington	38	21	16	17	17	5	R
161	VIC	Westernport Nursing Home	2	0	0	2	2	0	R