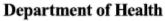


Australian Government



BE COVIDSAFE

COVID-19 outbreaks in Australian residential aged care facilities

National snapshot

As at 8:00am on 25 June 2021 there are 3 active cases of COVID-19 related to aged care. **Table 1: Aged Care COVID-19 data as at 0800 on 25 June 2021**¹

| Active outbreaks | 0 |
|--|---|
| Active resident cases | 3 |
| Active staff cases | 0 |
| Deaths | 678 |
| Total number of residential aged care facilities that have had an outbreak | 215 |
| Total number of outbreaks at residential aged care facilities | 223 |
| Number of residential aged care facilities with resolved outbreaks | 215 (223 outbreaks closed) ² |
| Number of residential aged care facilities with only one case (resident or staff member) of COVID-19 | 95 |
| Total resident cases | 2,032 |
| Recovered resident cases | 1,351 |
| Total staff cases | 2,232 |
| Recovered staff cases | 2,232 |

¹ These figures exclude transition care.

² Some residential aged care facilities have had more than one outbreak.

Analysis

Current situation in Australia

In Australia, a total of 30,408 cases of COVID-19 have been reported, including 184³ active cases and 910 deaths.

As at 8:00 am 25 June 2021, there are 3 confirmed cases of COVID-19 in aged care in Victoria, including:

• 3 active cases in residential aged care recipients.

The Department of Health is closely monitoring the current COVID-19 outbreak in Melbourne, Victoria; and Sydney, New South Wales (NSW).

The Victorian Aged Care Response Centre (VACRC) has continued to be operational throughout the pandemic and is providing support to residential aged care facilities in Melbourne as needed.

In NSW, all residential age care facilities are being monitored through the NSW Aged Care State Health Emergency Operations Centre.

The Chief Medical Officer (CMO) has declared 7 Sydney LGAs a COVID-19 hotspot for the purposes of Commonwealth support from 23 June 2021 to 30 June 2021. (*LGAs - City of Sydney, Bayside, Canada Bay, Inner West, Randwick, Waverley, Woollahra*). Declaring a hotspot for Commonwealth support triggers additional supports including asymptomatic testing via General Practice Respiratory Clinics.

The CMO has activated the Support for Aged Care Workers in COVID-19 (SACWIC) grant to support providers to implement single site working arrangements in specified locations within the hotspot area and in areas in close proximity to the hot spot area.

As at 8:00 am 25 June 2021, there are no new confirmed cases of COVID-19 in aged care. The Department is working closely with NSW and Victoria in monitoring the current situation.

³ *Classification of active cases varies by jurisdiction.

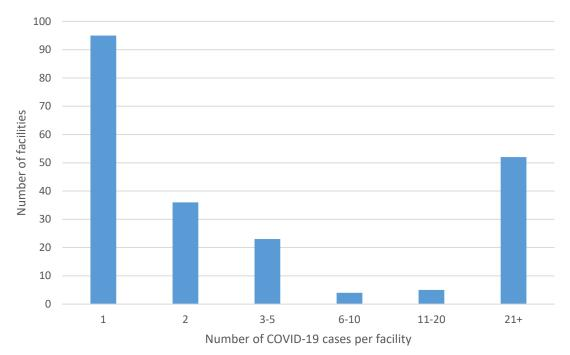


Figure 1: Distribution of Australian residential aged care facilities by total number of cases of COVID-19 (includes staff and resident cases)



Of the 215 residential aged care facilities that have had a case(s) of COVID-19, 95 facilities (44 per cent) have had a single case of COVID-19.

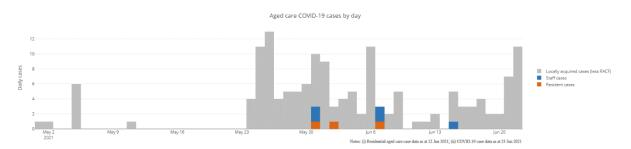


Figure 2: Number of daily reported COVID-19 cases in Australian residential aged care facilities overlayed with national locally acquired cases⁴.

International comparisons

During the COVID-19 pandemic, no country has been able to avoid outbreaks or deaths in residential aged care when there has been widespread community transmission.

⁴ National daily cases sourced from NNDSS data as at 24 June 2021 and are filtered to locally acquired cases. Case numbers reflect the date of reporting which may differ to diagnosis date. Residential aged care facility staff and resident data sourced from the Department of Health Aged Care COVID Liaison Team. Totals reflect the date of case report and may be affected by delayed reporting.

^{&#}x27;RACF' refers to cases in residential aged care facilities (staff and residents)

The Australian death rate is 0.37 per cent (3.7 in 1,000) against the total number of residential aged care beds across the country.

By comparison, Canada has experienced more than 22 times the number of deaths in care homes; than Australia as at 25 June 2021.

• As at 25 June 2021, Canada had experienced 26,052 deaths – 15,233 (or 59 per cent) in care homes.

Workforce in active residential aged care outbreaks

As part of the aged care response, significant surge workforce assistance has been provided including by both State and National Aged Care Emergency Response (NACER) teams, with many workers deployed from interstate.

| Agency | Resources Supplied (as at 20 June 2021) |
|---|--|
| State and NACER (National Aged Care Emergency Response) Teams | Tasmanian Government: 7 clinical and 2 support staff. Western Australian Government: 19 clinical personnel and 4 support staff. South Australian Government: 18 clinical personnel and 4 support staff. 12 NACER teams (70 personnel) have been deployed. The deployment of State and NACER teams is now complete. |
| Recruitment, Consulting, and Staffing Association (RCSA) | Staff supplied to fill 24,862 shifts. |
| Healthcare Australia | Staff supplied filled 5,249 shifts for workforce surge and 2,295 shifts for NACER teams. |
| Mable | Supplied 130 staff to fill 2,711 shifts. |
| Aspen Medical | Supplied 283 staff to fill 791 roles including clinical first responders. |
| Health X | Supplied 43 staff to fill 1,936 shifts. |
| Torrens Health | Supplied 1,248 shifts in surge workforce roles and 1,270 shifts as Residential Aged Care visitation Assistants (RACVAs). |
| Residential Aged Care Visitation Assistant (RACVA) | RACVAs completed 1,205 shifts. |

Provision of personal protective equipment (PPE)

A range of resources and online training on the use of PPE is available on the Department's website for aged care workers.

Since March 2020, the Commonwealth Government has been working with state and territory governments to ensure aged care facilities have sufficient PPE. PPE is dispatched both directly from the National Medical Stockpile (NMS) and by jurisdictions on the NMS' behalf, depending on the specific circumstances.

As at 22 June 2021, the NMS has provided aged care facilities with approximately:

- 20 million masks
- 5 million gowns
- 11 million gloves
- 4 million goggles and face shields
- 80,000 bottles of hand sanitiser

The NMS remains well positioned to respond rapidly to critical shortages of PPE and other medical supplies anywhere in Australia. This includes a series of bulk dispatches of personal protective equipment (PPE) intended to avert any potential critical supply shortages, as well as urgent deployments to organisations and individuals at risk of exposure to COVID-19.

Testing of aged care residents and staff

The Australian Government has engaged Sonic Healthcare to provide a dedicated pathology service for the testing of suspected cases of COVID-19 in residential aged care facilities. The service is intended to supplement existing public health pathology services in aged care through the provision of services from the private sector as required. Testing regimens for residents and staff at aged care facilities that experience a COVID-19 outbreak is based on advice from the relevant Public Health Unit.

As at 15 June 2021, Sonic Healthcare has conducted 396,952 COVID-19 tests at 2,453 unique residential aged care facilities nationally.

Vaccination in Residential Aged Care Facilities

The Australian Government has identified consumers and staff in RACFs as being high priority targets for Phase 1 of its vaccine rollout.

All first dose COVID-19 vaccination clinics across residential aged care facilities in the Commonwealth's aged care roll out are now completed. As at 25 June 2021, 309,472 COVID-19 vaccine doses have been administered to people in 2,566 residential aged care facilities across Australia. 2,547 of these facilities have had their second dose visit.

The Australian Government continues to provide additional support to the Victorian Government in the rollout of vaccines to Aged Care services in response to the current outbreaks.

Support is also being provided to the New South Wales Government in response to the current outbreak. The Commonwealth is deploying in-reach roving vaccination clinics for residents and workforce of the 94 residential aged care facilities in the 7 LGAs that have been declared a hotspot within Sydney (LGAs - City of Sydney, Bayside, Canada Bay, Inner West, Randwick, Waverley, Woollahra).

The Department will continue to monitor the situation and will expand the scope of activity in NSW as needed.

Infection control and audits

The Aged Care Quality and Safety Commission (Commission) conducted an infection control monitoring (ICM) program in all Australian jurisdictions, working in partnership with local health authorities. This program was in addition to the Commission's usual assessment and auditing program, and included spot checks to residential aged care services, without an outbreak, to check compliance with PPE and infection control arrangements. The purpose of the visit was to observe infection control practices, to ensure that staff, management and visitors were adhering to safe personal protective equipment protocols and to safe infection control arrangements as required under the quality standards.

As at 31 March, the Commission has undertaken 2,727 spot checks to observe infection control practices and PPE protocols in residential aged care facilities. The Commission is transitioning to a COVID-normal regulatory response and has ICM Spot Check Visit program. ICM spot check visits will no longer be undertaken as separate activities and will instead monitoring will now be undertaken within the Commission's usual regulatory operations.

All residential aged care facilities are required to engage an onsite clinical lead to provide leadership and increase capacity in relation to infection prevention and control. The Australian Government is providing a second payment of the COVID-19 supplement to assist facilities in meeting the additional costs of preparing for and responding to COVID-19.

In addition, under the Commonwealth-State Plan to boost aged care preparedness, states and territories are complementing the activity being undertaken by the Commission through additional site visits by state health services at the local level, which includes work relating to infection prevention and control (see Table 3 below). These visits are strengthening state health service relationships with local aged care services as part of the standing up of joint health aged care emergency response centres in each jurisdiction.

The Australian Government is working collaboratively with the states and territories to further bolster infection prevention and control through high quality face-to-face training in the aged care sector. In particular, the Government has committed \$57.8 million to fund states and territories to deploy accredited infection prevention and control (IPC) experts into residential aged care facilities to provide training, and assist with the refinement of outbreak management plans where needed.

| Regulatory Activities | Jul- 20 | Aug- 20 | Sep- 20 | Oct- 20 | Nov-20 | Dec- 20 | Jan -21 | Feb- 21 | Mar- 21 | Apr- 21 | May – 21 | Jun - 21 | Total⁵ |
|--------------------------|------------|------------|------------|------------|--------|------------|------------|------------|------------|------------|-------------|-------------|--------|
| Site visits | 132 | 329 | 580 | 485 | 329 | 360 | 292 | 258 | 293 | 149 | 131 | 106 | 3,444 |
| Non-site activities | 1,414 | 2,796 | 439 | 341 | 467 | 1,123 | 356 | 357 | 232 | 101 | 35 | 25 | 7,686 |
| Total activities | 1,546 | 3,125 | 1,019 | 826 | 796 | 1,483 | 648 | 615 | 525 | 250 | 166 | 131 | 11,130 |

Table 3: Total Quality Assessment and Monitoring Activities with residential services (including IPC), by type and month 1 July 2020 – to 24 June 2021

⁵ Please note totals are based on data from March 2020 to June 2021, however above is data from July 2020-June 2021 for readability.

Appendix 1: National residential aged care services with two or more positive COVID-19 cases

Victorian data is from the Public Health Events Surveillance System (PHESS). Case data for residential aged care facilities in all states except Victoria is collected by the Commonwealth Government.

| No | State | Residential Aged Care Facility | Total Cases | Resident total | Resident resolved | Staff total | Staff Resolved | Resident deaths ⁶ | Resolved / Active |
|----|-------|--------------------------------------|----------------|-------------------|----------------------|----------------|-------------------|---------------------------------|----------------------|
| 1 | NSW | Dorothy Henderson Lodge, BaptistCare | 22 | 17 | 11 | 5 | 5 | 6 | R |
| 2 | NSW | Newmarch House Aged Care Facility | 71 | 37 | 18 | 34 | 34 | 19 | R |
| 3 | NSW | Opal Aged Care Bankstown | 6 | 3 | 0 | 3 | 3 | 3 | R |
| 4 | NSW | Storm Village - Anglican Care | 2 | 0 | 0 | 2 | 2 | 0 | R |
| 5 | SA | Anglicare Brompton | 4 | 0 | 0 | 4 | 4 | 0 | R |
| 6 | TAS | Melaleuca Home For The Aged | 2 | 1 | 0 | 1 | 1 | 1 | R |
| 7 | VIC | Arcare Burnside | 5 | 0 | 0 | 5 | 5 | 0 | R |
| 8 | VIC | Arcare Craigieburn | 82 | 37 | 22 | 45 | 45 | 15 | R |
| 9 | VIC | Arcare Maidstone (1st Outbreak) | 7 | 0 | 0 | 7 | 7 | 0 | R |
| 10 | VIC | Arcare Maidstone (2nd Outbreak) | 8 | 3 | 0 | 5 | 5 | 0 | R |

⁶ In Victoria, a death is reported when a person with COVID-19 dies during an active outbreak at an aged care facility, irrespective of the cause of death.

| No | State | Residential Aged Care Facility | Total Cases | Resident total | Resident resolved | Staff total | Staff Resolved | Resident deaths ⁶ | Resolved / Active |
|----|-------|----------------------------------|----------------|-------------------|----------------------|----------------|-------------------|---------------------------------|----------------------|
| 11 | VIC | Arcare Sydenham | 47 | 22 | 16 | 25 | 25 | 6 | R |
| 12 | VIC | Assisi Centre Aged Care | 3 | 0 | 0 | 3 | 3 | 0 | R |
| 13 | VIC | Aurrum Healesville | 2 | 0 | 0 | 2 | 2 | 0 | R |
| 14 | VIC | Aurrum Plenty | 83 | 47 | 34 | 36 | 36 | 13 | R |
| 15 | VIC | Aurrum Reservoir | 3 | 0 | 0 | 3 | 3 | 0 | R |
| 16 | VIC | Avonlea Grange Hostel | 2 | 0 | 0 | 2 | 2 | 0 | R |
| 17 | VIC | Baptcare Brookview Community | 21 | 10 | 9 | 11 | 11 | 1 | R |
| 18 | VIC | Baptcare Strathalan Community | 2 | 0 | 0 | 2 | 2 | 0 | R |
| 19 | VIC | Baptcare The Orchards Community | 2 | 0 | 0 | 2 | 2 | 0 | R |
| 20 | VIC | Baptcare Wyndham Lodge Community | 232 | 101 | 71 | 131 | 131 | 30 | R |
| 21 | VIC | Benetas St George's | 70 | 32 | 20 | 38 | 38 | 12 | R |
| 22 | VIC | Bill Crawford Lodge | 5 | 2 | 2 | 3 | 3 | 0 | R |
| 23 | VIC | BlueCross Autumdale | 54 | 24 | 11 | 30 | 30 | 13 | R |
| 24 | VIC | BlueCross Baradine | 2 | 0 | 0 | 2 | 2 | 0 | R |

| No | State | Residential Aged Care Facility | Total Cases | Resident total | Resident resolved | Staff total | Staff Resolved | Resident deaths ⁶ | Resolved / Active |
|----|-------|-----------------------------------|----------------|-------------------|----------------------|----------------|-------------------|---------------------------------|----------------------|
| 25 | VIC | BlueCross Chelsea Manor | 5 | 0 | 0 | 5 | 5 | 0 | R |
| 26 | VIC | BlueCross Elly Kay | 2 | 1 | 0 | 1 | 1 | 1 | R |
| 27 | VIC | BlueCross Ivanhoe | 5 | 0 | 0 | 5 | 5 | 0 | R |
| 28 | VIC | BlueCross Riverlea (1st Outbreak) | 3 | 0 | 0 | 3 | 3 | 0 | R |
| 29 | VIC | BlueCross Riverlea (2nd Outbreak) | 1 | 0 | 0 | 1 | 1 | 0 | R |
| 30 | VIC | BlueCross Ruckers Hill | 108 | 48 | 36 | 60 | 60 | 12 | R |
| 31 | VIC | BlueCross Silverwood | 2 | 0 | 0 | 2 | 2 | 0 | R |
| 32 | VIC | BlueCross The Boulevard | 69 | 36 | 22 | 33 | 33 | 14 | R |
| 33 | VIC | BlueCross Westgarth | 32 | 14 | 8 | 18 | 18 | 6 | R |
| 34 | VIC | Boyne Russell House | 2 | 0 | 0 | 2 | 2 | 0 | R |
| 35 | VIC | Bupa Edithvale | 78 | 44 | 26 | 34 | 34 | 18 | R |
| 36 | VIC | Bupa Greensborough | 2 | 0 | 0 | 2 | 2 | 0 | R |
| 37 | VIC | Bupa Sunshine | 2 | 0 | 0 | 2 | 2 | 0 | R |
| 38 | VIC | Bupa Templestowe | 11 | 3 | 1 | 8 | 8 | 2 | R |

| Νο | State | Residential Aged Care Facility | Total Cases | Resident total | Resident resolved | Staff total | Staff Resolved | Resident deaths ⁶ | Resolved / Active |
|----|-------|---|----------------|-------------------|----------------------|----------------|-------------------|---------------------------------|----------------------|
| 39 | VIC | Bupa Traralgon | 19 | 7 | 5 | 12 | 12 | 2 | R |
| 40 | VIC | Bupa Woodend | 4 | 1 | 1 | 3 | 3 | 0 | R |
| 41 | VIC | Campbell Place Aged Care Facility | 2 | 0 | 0 | 2 | 2 | 0 | R |
| 42 | VIC | Chomley House Hostel | 2 | 0 | 0 | 2 | 2 | 0 | R |
| 43 | VIC | Churches of Christ Care Arcadia Aged Care Service Essendon | 22 | 10 | 6 | 12 | 12 | 4 | R |
| 44 | VIC | Coppin Centre Melbourne | 2 | 0 | 0 | 2 | 2 | 0 | R |
| 45 | VIC | Craigcare Pascoe Vale | 94 | 47 | 31 | 47 | 47 | 16 | R |
| 46 | VIC | Cumberland Manor | 107 | 53 | 42 | 54 | 54 | 11 | R |
| 47 | VIC | Doutta Galla Footscray Aged Care Facility (1st Outbreak) | 1 | 0 | 0 | 1 | 1 | 0 | R |
| 48 | VIC | Doutta Galla Footscray Aged Care Facility (2nd Outbreak) | 56 | 30 | 21 | 26 | 26 | 9 | R |
| 49 | VIC | Doutta Galla Lynch's Bridge Aged Care Facility | 2 | 0 | 0 | 2 | 2 | 0 | R |
| 50 | VIC | Doutta Galla Woornack Aged Care Facility | 42 | 20 | 12 | 22 | 22 | 8 | R |

| No | State | Residential Aged Care Facility | Total Cases | Resident total | Resident resolved | Staff total | Staff Resolved | Resident deaths ⁶ | Resolved / Active |
|----|-------|--|----------------|-------------------|----------------------|----------------|-------------------|---------------------------------|----------------------|
| 51 | VIC | Doutta Galla Yarraville Village Aged Care Facility | 86 | 42 | 25 | 44 | 44 | 17 | R |
| 52 | VIC | Edenvale Manor Aged Care Facility | 20 | 14 | 10 | 6 | 6 | 4 | R |
| 53 | VIC | Embracia in Reservoir (1st Outbreak) | 1 | 0 | 0 | 1 | 1 | 0 | R |
| 54 | VIC | Embracia in Reservoir (2nd Outbreak) | 1 | 0 | 0 | 1 | 1 | 0 | R |
| 55 | VIC | Embracia Moonee Valley | 61 | 26 | 17 | 35 | 35 | 9 | R |
| 56 | VIC | Epping Gardens | 190 | 103 | 65 | 87 | 87 | 38 | R |
| 57 | VIC | Estia Health Ardeer | 133 | 49 | 32 | 84 | 84 | 17 | R |
| 58 | VIC | Estia Health Glen Waverley | 6 | 2 | 2 | 4 | 4 | 0 | R |
| 59 | VIC | Estia Health Heidelberg West | 97 | 29 | 19 | 68 | 67 | 10 | R |
| 60 | VIC | Estia Health Keilor (1st Outbreak) | 4 | 2 | 2 | 2 | 2 | 0 | R |
| 61 | VIC | Estia Health Keilor (2nd Outbreak) | 42 | 24 | 18 | 18 | 18 | 6 | R |
| 62 | VIC | Estia Health Keysborough | 21 | 8 | 5 | 13 | 13 | 3 | R |
| 63 | VIC | Estia Health Ringwood (1st Outbreak) | 1 | 0 | 0 | 1 | 1 | 0 | R |
| 64 | VIC | Estia Health Ringwood (2nd Outbreak) | 1 | 0 | 0 | 1 | 1 | 0 | R |

| No | State | Residential Aged Care Facility | Total Cases | Resident total | Resident resolved | Staff total | Staff Resolved | Resident deaths ⁶ | Resolved / Active |
|----|-------|--|----------------|-------------------|----------------------|----------------|-------------------|---------------------------------|----------------------|
| 65 | VIC | Florence Aged Care Facility | 46 | 28 | 20 | 18 | 18 | 8 | R |
| 66 | VIC | Fronditha Thalpori Aged Care Services - St Albans | 3 | 1 | 0 | 2 | 2 | 1 | R |
| 67 | VIC | Glendale Aged Care | 93 | 45 | 29 | 48 | 48 | 16 | R |
| 68 | VIC | Glenlyn Aged Care Facility | 63 | 40 | 36 | 23 | 23 | 4 | R |
| 69 | VIC | Grace Of Mary Greek Cypriot Elderly Hostel | 55 | 22 | 11 | 33 | 33 | 11 | R |
| 70 | VIC | Grant Lodge Aged Care Facility (1st Outbreak) | 1 | 0 | 0 | 1 | 1 | 0 | R |
| 71 | VIC | Grant Lodge Aged Care Facility (2nd Outbreak) | 1 | 0 | 0 | 1 | 1 | 0 | R |
| 72 | VIC | HammondCare - Caulfield Village Aged care Facility | 2 | 2 | 2 | 0 | 0 | 0 | R |
| 73 | VIC | Holloway Aged Care Services | 3 | 1 | 0 | 2 | 2 | 1 | R |
| 74 | VIC | James Barker House | 3 | 1 | 1 | 2 | 2 | 0 | R |
| 75 | VIC | Japara Central Park | 40 | 18 | 15 | 22 | 22 | 3 | R |
| 76 | VIC | Japara Elanora | 63 | 31 | 19 | 32 | 32 | 12 | R |
| 77 | VIC | Japara Goonawarra | 103 | 53 | 33 | 50 | 50 | 20 | R |
| 78 | VIC | Japara Millward | 36 | 19 | 15 | 17 | 17 | 4 | R |

| Νο | State | Residential Aged Care Facility | Total Cases | Resident total | Resident resolved | Staff total | Staff Resolved | Resident deaths ⁶ | Resolved / Active |
|----|-------|--|----------------|-------------------|----------------------|----------------|-------------------|---------------------------------|----------------------|
| 79 | VIC | Japara The Regent | 42 | 21 | 18 | 21 | 21 | 3 | R |
| 80 | VIC | Kalyna Care | 101 | 57 | 31 | 44 | 44 | 26 | R |
| 81 | VIC | Kirkbrae Kilsyth Nursing Home | 115 | 61 | 40 | 54 | 54 | 21 | R |
| 82 | VIC | Liscombe House | 2 | 0 | 0 | 2 | 2 | 0 | R |
| 83 | VIC | Little Sisters of the Poor St Joseph's Home | 2 | 1 | 0 | 1 | 1 | 1 | R |
| 84 | VIC | Lynden Aged Care | 3 | 1 | 1 | 2 | 2 | 0 | R |
| 85 | VIC | Maculata Place Shepparton Villlages | 3 | 1 | 1 | 2 | 2 | 0 | R |
| 86 | VIC | Martin Luther Homes The Basin | 2 | 0 | 0 | 2 | 2 | 0 | R |
| 87 | VIC | Mecwacare John Atchison Centre | 84 | 45 | 27 | 39 | 39 | 18 | R |
| 88 | VIC | Melbourne Hebrew Memorial Nursing Home (1st Outbreak) | 1 | 0 | 0 | 1 | 1 | 0 | R |
| 89 | VIC | Melbourne Hebrew Memorial Nursing Home (2nd Outbreak) | 1 | 0 | 0 | 1 | 1 | 0 | R |
| 90 | VIC | Menarock Life Emmavale Gardens | 4 | 1 | 1 | 3 | 3 | 0 | R |
| 91 | VIC | Menarock Life Essendon Aged Care | 47 | 20 | 13 | 27 | 27 | 7 | R |

| No | State | Residential Aged Care Facility | Total Cases | Resident total | Resident resolved | Staff total | Staff Resolved | Resident deaths ⁶ | Resolved / Active |
|-----|-------|---|----------------|-------------------|----------------------|----------------|-------------------|---------------------------------|----------------------|
| 92 | VIC | Menarock Life McGregor Gardens Aged Care | 4 | 1 | 1 | 3 | 3 | 0 | R |
| 93 | VIC | Menarock Life Rosehill Aged Care Facility | 82 | 51 | 34 | 31 | 31 | 17 | R |
| 94 | VIC | Mercy Place Dandenong | 21 | 13 | 10 | 8 | 8 | 3 | R |
| 95 | VIC | Mercy Place Montrose | 2 | 0 | 0 | 2 | 2 | 0 | R |
| 96 | VIC | Mercy Place Parkville | 97 | 58 | 36 | 39 | 39 | 22 | R |
| 97 | VIC | Mercy Place Templestowe | 2 | 1 | 1 | 1 | 1 | 0 | R |
| 98 | VIC | Mercy Place Wyndham | 5 | 2 | 1 | 3 | 3 | 1 | R |
| 99 | VIC | Mitchell House Hostel Morwell | 2 | 1 | 1 | 1 | 1 | 0 | R |
| 100 | VIC | Montefiore Homes Community Residence Jewish Care Hannah and Daryl Cohen Centre Windsor Aged Care Facility | 67 | 33 | 31 | 34 | 34 | 2 | R |
| 101 | VIC | Opal Hobsons Bay Altona North | 37 | 22 | 13 | 15 | 15 | 9 | R |
| 102 | VIC | Opal South Valley | 56 | 32 | 24 | 24 | 24 | 8 | R |
| 103 | VIC | Outlook Gardens Aged Care | 99 | 41 | 28 | 58 | 58 | 13 | R |
| 104 | VIC | Point Cook Manor Aged Care | 2 | 0 | 0 | 2 | 2 | 0 | R |

| No | State | Residential Aged Care Facility | Total Cases | Resident total | Resident resolved | Staff total | Staff Resolved | Resident deaths ⁶ | Resolved / Active |
|-----|-------|---|----------------|-------------------|----------------------|----------------|-------------------|---------------------------------|----------------------|
| 105 | VIC | Princeton View | 71 | 28 | 19 | 43 | 43 | 9 | R |
| 106 | VIC | Rathdowne Place Carlton | 9 | 1 | 1 | 8 | 8 | 0 | R |
| 107 | VIC | Regis Brighton | 67 | 24 | 13 | 43 | 43 | 11 | R |
| 108 | VIC | Regis Cranbourne | 2 | 0 | 0 | 2 | 2 | 0 | R |
| 109 | VIC | Regis Fawkner | 5 | 4 | 3 | 1 | 1 | 1 | R |
| 110 | VIC | Regis Macleod | 2 | 0 | 0 | 2 | 2 | 0 | R |
| 111 | VIC | Regis Macleod (2nd Outbreak) | 2 | 0 | 0 | 2 | 2 | 0 | R |
| 112 | VIC | Riddell Gardens Hostel | 2 | 2 | 0 | 0 | 0 | 2 | R |
| 113 | VIC | Royal Freemasons Gregory Lodge | 66 | 39 | 24 | 27 | 27 | 15 | R |
| 114 | VIC | Royal Freemasons Monash Gardens Hostel | 2 | 0 | 0 | 2 | 2 | 0 | R |
| 115 | VIC | Sheridan Aged Care (Kyabram District Health Service) | 3 | 0 | 0 | 3 | 3 | 0 | R |
| 116 | VIC | St Basil's Homes for the Aged in Victoria | 191 | 94 | 49 | 97 | 97 | 45 | R |
| 117 | VIC | St Vincent's Care Services Eltham - Eltham Lodge | 2 | 0 | 0 | 2 | 2 | 0 | R |

| No | State | Residential Aged Care Facility | Total Cases | Resident total | Resident resolved | Staff total | Staff Resolved | Resident deaths ⁶ | Resolved / Active |
|-----|-------|---|----------------|-------------------|----------------------|----------------|-------------------|---------------------------------|----------------------|
| 118 | VIC | Sutton Park Assisted Aged Care | 77 | 46 | 39 | 31 | 31 | 7 | R |
| 119 | VIC | Twin Parks Aged Care Centre | 125 | 79 | 57 | 46 | 46 | 22 | R |
| 120 | VIC | Uniting AgeWell Box Hill | 2 | 0 | 0 | 2 | 2 | 0 | R |
| 121 | VIC | Uniting AgeWell Kingsville | 2 | 0 | 0 | 2 | 2 | 0 | R |
| 122 | VIC | Uniting AgeWell Preston (1st Outbreak) | 1 | 0 | 0 | 1 | 1 | 0 | R |
| 123 | VIC | Uniting AgeWell Preston (2nd Outbreak) | 2 | 0 | 0 | 2 | 2 | 0 | R |
| 124 | VIC | Villa Maria Catholic Homes Berwick Aged Care Residence | 8 | 5 | 5 | 3 | 3 | 0 | R |
| 125 | VIC | Villa Maria Catholic Homes Corpus Christi Aged Care Residence | 3 | 0 | 0 | 3 | 3 | 0 | R |
| 126 | VIC | Villa Maria Catholic Homes St Bernadette's Aged Care Residence | 17 | 4 | 1 | 13 | 13 | 3 | R |
| 127 | VIC | Village Glen Aged Care Residences - Mornington | 38 | 21 | 16 | 17 | 17 | 5 | R |
| 128 | VIC | Westernport Nursing Home | 2 | 0 | 0 | 2 | 2 | 0 | R |