COVID-19 Vaccine Roll-out

17 May 2021

Total vaccine doses

Data as at: 16 May 2021



3,100,137

Total vaccine doses administered as at 16 May

+10,954

Past 24 hours



Commonwealth vaccine doses

2,014,079

(+6,438 last 24 hours)



Commonwealth vaccine doses in primary care

1,717,743



296,336

(+0 last 24 hours)



1,086,058 (+4,516 past 24 hours)

Total vaccine doses administered as in State and Territory clinics as at 16 May

NSW 280,135 (+0 last 24 hours) VIC 313,539 (+2,222 last 24 hours) QLD 170,330 (+0 last 24 hours)

WA 130,649 (+1,356 last 24 hours)

TAS 49,739 (+113 last 24 hours)

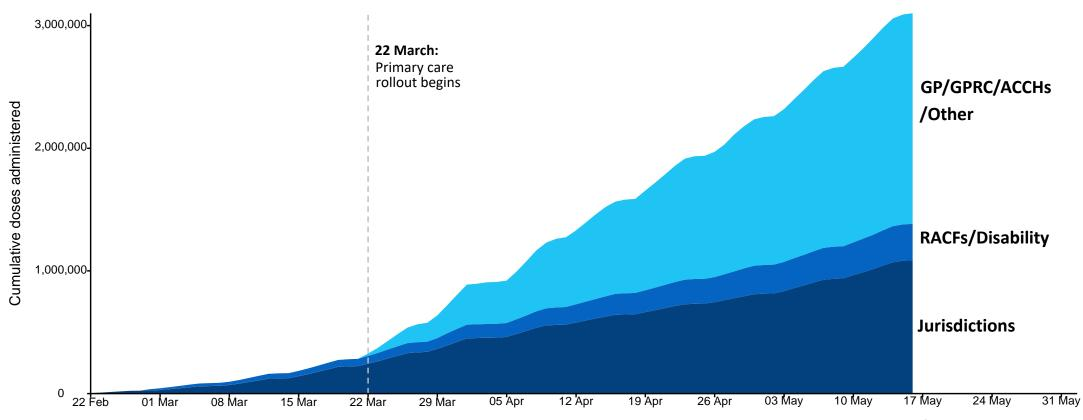
SA 80,017 (+495 last 24 hours) ACT 38,696 (+287 last 24 hours)

NT 22,953 (+43 last 24 hours)

Cumulative doses administered by channel

Data as at: 16 May 2021

Cumulative doses administered (16 May): 3,100,137



Source: Department of Health Data as at 16 May

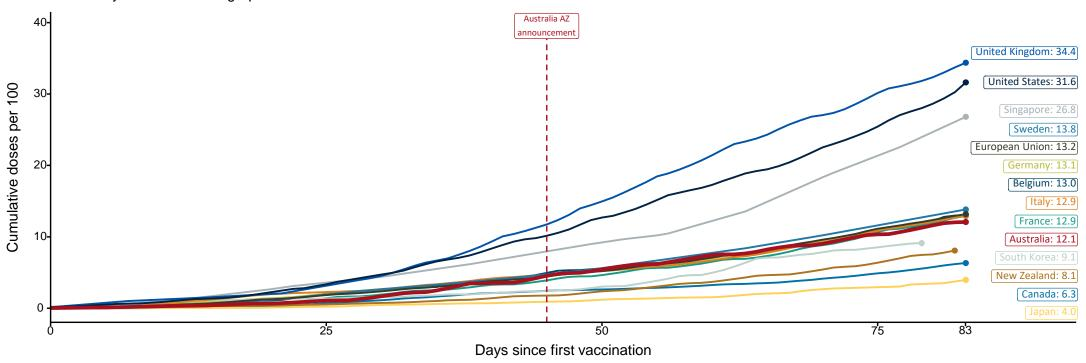
Australia's COVID-19 Vaccine Roadmap

International comparisons at equivalent stages of rollout (Day 83)

Data as at: 16 May 2021

Cumulative doses administered (16 May): 3,100,137

The x-axis is truncated at the length of Australia's vaccination program. Countries with intermittent reporting have had their doses per 100 imputed to Australia's current stage of rollout. Israel excluded as it is beyond scale of the graph



Source: Department of Health (Australia), Our World in Data (international) Latest data: 16 May

Commonwealth aged care doses administered

Data as at: 16 May 2021



Aged care and residential disability doses administered

172,636First doses

123,700Second doses

Residential aged care facilities

2,163

Sites visited for first doses

1,538

Sites visited for second doses



296,336

(+0 last 24 hours)

Total vaccine doses administered in aged care and disability facilities as at 16 May

Number of doses administered as part of the Commonwealth aged and disability care rollout

NSW 101,499 (+0 last 24 hours)

VIC 62,273 (+0 last 24 hours) QLD 67,172 (+0 last 24 hours)

WA 27,045 (+0 last 24 hours)

TAS 8,831 (+0 last 24 hours)

SA 22,051 (+0 last 24 hours) ACT 5,835 (+0 last 24 hours)

NT 1,630 (+0 last 24 hours)

Commonwealth primary care doses administered

Data as at: 16 May 2021



Primary Care vaccine administration sites*

4,385

136

152

GP sites

GPRC sites


ACCHS



1,717,743 (+6,438 last 24 hours)

Total vaccine doses administered in primary care settings as at 16 May

Primary Care vaccine administration sites as at week of 3 May



NSW 545,830 (+1,222 last

24 hours)

SA 127,066 (+204 last 24 hours)

VIC 416,522 (+2,148 last 24 hours)

> **ACT** 30,099 (+363 last 24 hours)

376,329

(+1,291 last

24 hours)

168,039 (+813 last 24 hours)

NT 10,387 (+59 last 24 hours)

TAS 43,471 (+338 last 24 hours)

Administration and Utilisation

Doses as at Week 12

	Distributed (including coming weeks)	Available (delivered weeks 1-11, until 9 May)	Administered (weeks 1-12, until 16 May)	Available minus Administered	Estimated Dose Utilisation % (see note)
NSW	484,250	414,050	280,135	133,915	78%
VIC	568,590	471,040	313,539	157,501	77%
QLD	354,080	317,810	170,330	147,480	64%
WA	213,184	187,480	130,649	56,831	80%
SA	137,200	116,260	80,017	36,243	79%
TAS	73,714	62,254	49,739	12,515	90%
NT	52,332	47,652	22,953	24,699	58%
ACT	60,460	53,440	38,696	14,744	82%
Jurisdiction delivered total	1,943,810	1,669,986	1,086,058	583,928	75%
Commonwealth Aged Care & Disability	340,842	304,992	296,336	8,656	Fully utilised
Commonwealth Primary Care	3,256,532	2,647,632	1,717,743	929,889	75%
Total	5,541,184	4,622,610	3,100,137	1,522,473	77%

Note:

- Distributed Total doses delivered per Logistics Provider data.
- Available Total doses available is stock on hand at sites and is based on Weeks 1-11 deliveries (i.e. does not include those deliveries made in Week 12, which would not have been available for administration).
- Administered Doses administered as at 16 May 2021.
- The dose utilisation is calculated based on the total doses administered and a small % wastage in line with international standards in relation to total available doses.
- Distributed and Available figures have been amended based on Jurisdictional reallocation of doses to Primary Care locations.
- For Aged Care & Disability, the doses available for administration is for the full period (Weeks 1-12).
- Fully utilised Aged Care & Disability have administered all their available doses.