COVID-19 Vaccine Roll-out

23 April 2021

Data as at: 22 Apr 2021

Total vaccine doses



1,855,601

Total vaccine doses administered as at 22 April

+69,903

Past 24 hours



Commonwealth vaccine doses

1,142,073

(+52,298 last 24 hours)



Commonwealth vaccine doses in primary care

947,504

(+47,050 last 24 hours)



Commonwealth vaccine doses in aged and disability facilities

194,569

(+5,248 last 24 hours)



713,528

(+17,605 last 24 hours)

Total vaccine doses administered in State and Territory clinics as at 22 April

NSW 188,812 (+3,192 last 24 hours)

VIC 182,426 (+5,599 last 24 hours) QLD 133,853 (+2,725 last 24 hours) WA 85,369 (+2,197 last 24 hours)

TAS 32,698 (+1,302 last 24 hours)

SA 52,129 (+1,455 last 24 hours)

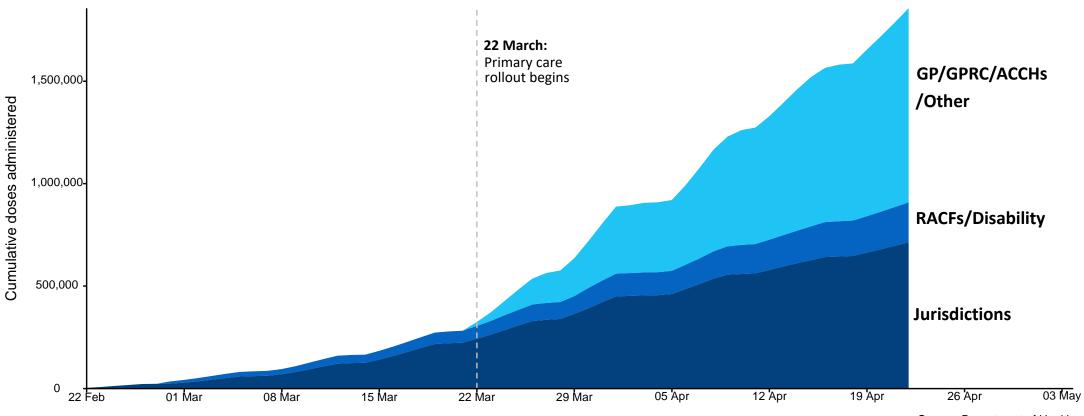
ACT 23,624 (+502 last 24 hours)

NT 14,617 (+633 last 24 hours)

Cumulative doses administered by channel

Data as at: 22 Apr 2021

Cumulative doses administered (22 Apr): 1,855,601



Source: Department of Health Data as at 22 Apr

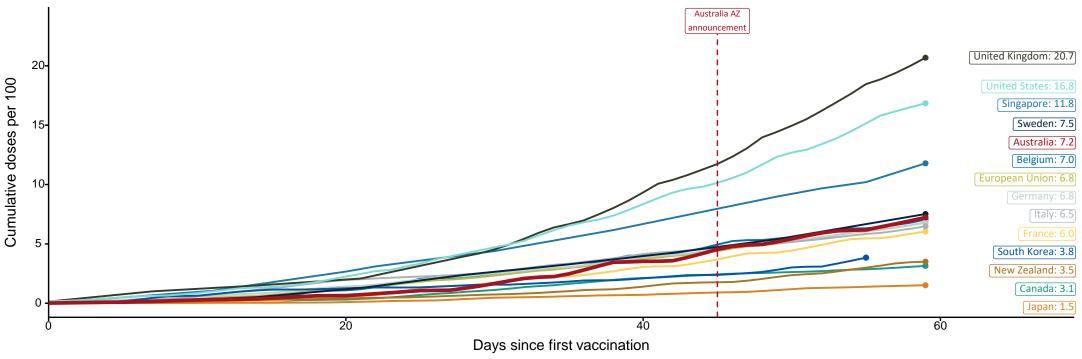
Australia's COVID-19 Vaccine Roadmap

International comparisons at equivalent stages of rollout

Data as at: 22 Apr 2021

Cumulative doses administered (22 Apr): 1,855,601

The x-axis is truncated at the length of Australia's vaccination program. Some countries started later and some countries do not have daily data points so the closest day to AUS's we have data for is used. Israel excluded as it is beyond scale of the graph



Source: Department of Health (Australia), Our World in Data (international) Latest data: 22 April

Commonwealth aged care doses administered

Data as at: 22 Apr 2021



Aged care and residential disability doses administered

123,081

First doses

71,488

Second doses

Residential aged care facilities

1,436

Sites visited for first doses

846

Sites visited for second doses



194,569

(+5,248 last 24 hours)

Total vaccine doses administered in aged care and disibility facilities as at 22 April

Number of doses administered as part of the Commonwealth aged and disability care rollout

NSW 60,268 (+2,105 last 24 hours)

VIC 38,662 (+937 last 24 hours)

QLD 46,571 (+1,558 last 24 hours) WA 20,346 (+291 last 24 hours)

TAS 6,634 (+75 last 24 hours)

SA 15,382 (+282 last 24 hours) ACT 5,403 (+0 last 24 hours)

NT 1,303 (+0 last 24 hours)

Commonwealth primary care doses administered

Data as at: 22 Apr 2021



Primary Care vaccine administration sites*

4,303GP sites

Primary Care vaccine administration sites

132

GPRC sites

144 ACCHS

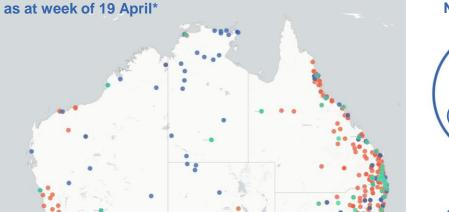


947,504

(+47,050 last 24 hours)

Total Commonwealth vaccine doses administered in primary care settings as at 22 April

Number of doses administered as part of the Commonwealth primary care rollout



NSW 301,262 (+14,154 last 24 hours) VIC 225,363 (+12,649 last 24 hours)

QLD 216,252 (+11,691 last 24 hours)

WA 84,895 (+3,690 last 24 hours)

TAS 25,973 (+924 last 24 hours)

SA 71,523 (+3,115 last 24 hours) ACT 16,415 (+546 last 24 hours)

NT 5,821 (+281 last 24 hours)

GPs ACCHS

GPRCs