



Australian Government

Department of Health and Aged Care

COVID-19 outbreaks in Australian residential aged care homes

National snapshot

As at 8:00 am 15 May 2025, there are 583 active COVID-19 cases reported in 84 active outbreaks in residential aged care homes (RACHs) across Australia. There have been 49 new outbreaks, 2 new resident deaths and 585 combined new resident and staff cases reported since 8 May 2025.

Category	Active ²	Change in active (7 days)	Cumulative Total	Cumulative increase (7 days)
Outbreaks ³	84	11	25,552	49
RACHs affected	84	11	2,913	1
Resident cases	432	116	244,641	414
Resident deaths	N/A	N/A	7,360	2
Staff cases	151	53	128,574	171

Table 1: Aged Care COVID-19 data as at 8.00am 15 May 2025¹

Residential aged care homes with active outbreaks are included in Appendix.

Data collected from 31 March 2020 including retrospective data on outbreaks and cases from 18 February 2020.

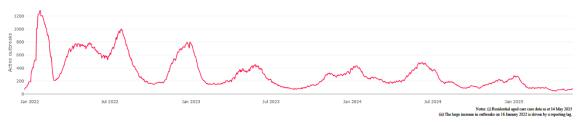
	АСТ	NSW	NT	QLD	SA	TAS	VIC	WA	Total
Total RACHs with outbreaks	3	22	0	16	17	1	17	8	84
Total number of active resident cases	10	142	0	46	77	6	118	33	432
Total number of active staff cases	4	35	0	26	34	1	44	7	151
Total outbreaks opened in previous 7 days	2	14	0	11	7	0	11	4	49
Total outbreaks closed in previous 7 days	1	15	0	8	4	0	7	4	39

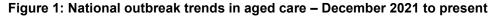
Table 2: Overview of active outbreaks in Australia

¹ Outbreak opening and closure includes changes in the status of exposure sites to outbreaks (and vice versa), which are applied retrospectively to facility records. New case information can also change the status of a recovered site back to an active outbreak site. As a result, changes in active outbreak status may not align with day-on-day variations to active totals. These adjustments will also affect the number of cases in staff and residents reported each week.

² Active residents and staff cases are the total currently positive cases in active outbreaks.

³ An outbreak is considered to be active pending advice from the relevant Public Health Unit. An outbreak is defined as at least 1 (one) positive case in a resident or 2+ cases in staff.









Mortality

For the period of 1 January 2025 to 10 May 2025, COVID-19 is recorded as the cause of death in 0.6% of all deaths in permanent residents in aged care homes.

Since the beginning of the Omicron outbreak in mid-December⁴ 2021, there have been 207,979 deaths in residential aged care from all causes (report period from 15 December 2021 to 10 May 2025)⁵. COVID-19 deaths account for 3.1% of this figure.

There has been a decrease year on year for the rate of case fatality⁶, from a 33% case fatality rate in resident COVID-19 cases in 2020 to 3.3% in 2022 and 1.4% in 2025.

Over the course of the pandemic, all-cause excess mortality in residential aged care was below expected numbers in 2020, and within expected range in 2021. In the first half of 2022, all-cause excess mortality in residential aged care was above the expected range. Excess mortality for the second half of the 2022 is yet to be finalised.

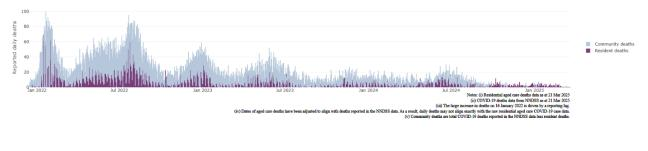


Figure 3: COVID-19 deaths in RACHs overlaid with community deaths

⁴ The Omicron outbreak start date has been redefined from late November 2021 to mid-December 2021. Changes have been made to align reporting with the start date of Omicron published in the department's external facing Epidemiology report.

⁵ The department is now accessing aged care deaths data from the SIEBEL dataset. Figures are live and subject to change. Source: Department of Health and Aged Care unpublished data / SIEBEL dataset.

⁶ Case fatality calculated as total reported resident COVID-19 deaths divided by total resident COVID-19 cases.

Workforce in active residential aged care outbreaks

As at 15 May 2025, surge workforce providers report a total of 200,884 shifts delivered in aged care services impacted by COVID-19. These shifts include roles for GPs, nurses, care workers, allied health workers, executive and ancillary staff. In the past week surge workforce providers have reported assisting 1 residential aged care home(s) and filled 17 shifts in aged care services.

Workforce provider	Total shifts	Previous 7 days
Aspen Medical ⁸	33,115	0
HealthX ⁹	37,909	17
Randstad ¹⁰	1,116	0
Previous contracted providers ¹¹	128,744	N/A
Total	200,884	17

Table 3: Workforce resources supplied to RACHs

⁸Aspen Medical shift data as at 15 May 2025, reported fortnightly.

⁹HealthX shift data as at 14 May 2025, reported weekly.

¹⁰Randstad shift data as at 14 May 2025, reported weekly.

¹¹Previous contracted providers include RCSA, HealthCare Australia, Mable and Torrens.

Oral antiviral treatments

Distribution of the oral anti-viral Lagevrio (Molnupiravir) commenced on 6 February 2022 to all RACHs with outbreak sites prioritised for delivery. The National Medical Stockpile has deployed 48,269 treatment courses of Lagevrio (Molnupiravir) to RACHs.

157,470 prescriptions for Lagevrio (Molnupiravir) have been issued to residents in RACHs, with a further 23,195 prescriptions for Paxlovid (nirmatrelvir + ritonavir) also issued since 28 February 2022 and up to 30 April 2025.

*Note: Oral antiviral data is only being updated monthly.

Vaccination in RACHs

On 27 March 2025, recommendations for 2025 COVID-19 vaccinations were released. Recommended doses for the program are based on an individual's age and level of severe immunocompromise.

Those aged 75 years and over are recommended to get a COVID-19 vaccine dose every 6 months. Those aged over 65 years of age, and adults with severe immunocompromise are recommended to receive a COVID-19 vaccine dose every 12 months and are eligible to receive a COVID-19 vaccine dose every 6 months based on individual risk-benefit assessments. All other adults can receive a single dose this year.

Recommendations can be found on the Department of Health and Aged Care (department) website at: <u>ATAGI statement on the administration of COVID-19 vaccines in 2025</u>

People are encouraged to seek vaccination advice from their healthcare providers, specific to their circumstances.

People living in residential aged care are a high priority for the Government's COVID-19 vaccination program.

Older age remains the biggest risk factor for severe COVID-19 disease. Vaccination reduces the risk of severe disease and death from COVID-19.

The department is working with both the aged care and primary care sectors to ensure residents have access to the COVID-19 vaccine. The department continues to target support for RACHs to arrange COVID-19 vaccinations with local primary care providers such as GPs, community pharmacists and Aboriginal Community Controlled Health Services.

As at 14 May 2025:

- 71.3% of aged care residents have received a booster dose in the last 12 months.
- For residents over the age of 75:
 - 89,383 (51.8%) aged care residents received a booster dose in the last 6 months.
- 16,117 aged care residents have received a vaccination in the last 28 days (compared to 15,784 in the 28 days prior).

luriadiation	75+ with booster in last 6 months				
Jurisdiction	Residents vaccinated	% of residents vaccinated			
National	89,383	51.8%			
NSW	29,543	52.9%			
VIC	23,579	52.6%			
QLD	16,223	47.0%			
WA	8,537	53.0%			
SA	7,677	51.6%			
TAS	2,239	57.6%			
ACT	1,451	65.2%			
NT	<200	34.4%			

Table 4: Aged care COVID-19 Booster Doses (data as at 14 May 2025)

Data in this report is sourced from Australian Immunisation Register (AIR) data of residents in permanent residential aged care homes.

An updated data methodology was implemented on 14 March 2025. Aged Care AIR data as at 14 May 2025; Matched AIR data uses a snapshot of permanent residents in residential aged care homes as at 31 January 2025. The Residential Aged Care Home {RACH} Recipient ID to Medicare PIN linkage file was loaded into Health Enterprise Data Warehouse on 13 March 2025 which linked Medicare Consumer Directory data as at 11 October 2023 and RACH recipient data as at 31 October 2024.

Note: Booster doses in this report refer to any dose 2 or above administered to an individual.

Infection control and audit

The Aged Care Quality and Safety Commission (Commission) conducts site audits and assessment contacts (site and non-site) to monitor and assess residential aged care services against the Aged Care Quality Standards (see Table 5 below). This may include conducting infection control monitoring (ICM) spot checks.

An ICM spot check involves an on-site visit to residential aged care services, without an outbreak, to observe infection control practices, to ensure that staff, management, and visitors are adhering to safe personal protective equipment protocols and to safe infection control arrangements, as required under the Quality Standards.

As at 15 May 2025, the Commission had conducted 6,067 ICM spot checks to observe infection control practices and PPE protocols in RACHs.

Table 5: Total quality assessment and monitoring activities with residential services (including
IPC), by type and month 1 March 2020 to 15 May 2025

Regulatory Activities	2019-20 (1 Mar - 30 Jun 2020)	2020-21	2021-22	2022-23	2023-24	2024-25 (to 15 May 2025)	Total
Site visits	318	3,452	1,732	3,814	2,840	1,448	13,604
Non-site activities	3,704	8,396	6,665	1,413	487	654	21,319
Total activities	4,022	11,848	8,397	5,227	3,327	2,102	34,923

Appendix: National residential aged care homes (RACHs) with active outbreaks COVID-19

Please note, information reported in this table has been directly reported to the department by RACHs. 'Total cases' refers to all staff and resident cases associated with the active outbreak and may not reflect the count of currently active cases. Where numbers have been incorrectly reported, RACHs are able to correct these in the COVID-19 Support Portal through My Aged Care. Where a RACH is reporting less than six resident or staff cases or less than six deaths, data has been suppressed to protect the privacy of affected individuals (note that "n/p" indicates data is not provided to protect privacy). Data below for individual services is as at 15 May 2025.

Service Name	State	Resident Deaths	Resident Cases	Staff Cases	Total Cases
Bill McKenzie Gardens	Australian Capital Territory	0	<6	0	<6
Goodwin Farrer (George Sautelle House)	Australian Capital Territory	0	<6	<6	<6
Mountain View Aged Care Plus Centre	Australian Capital Territory	0	<6	<6	7
Advantaged Care at Edensor Gardens	New South Wales	0	19	<6	n/p
Anglicare Jean Ross House	New South Wales	0	<6	<6	<6
Anglicare Mary Andrews Village	New South Wales	0	<6	<6	<6
Anglicare Piper House	New South Wales	0	15	8	23
Anglicare The Terraces Residential Care	New South Wales	0	21	<6	n/p
Auburn Glen Care Community	New South Wales	0	<6	0	<6
Avalon House	New South Wales	0	<6	0	<6
Canterbury Place Care Community	New South Wales	0	8	<6	n/p
CASS Residential Aged Care Facility	New South Wales	0	<6	0	<6
Catholic Healthcare Gertrude Abbott Aged Care	New South Wales	0	<6	<6	<6
Chow Cho-Poon Nursing Home	New South Wales	0	31	<6	n/p
HammondCare - Horsley	New South Wales	0	<6	0	<6
Macquarie Lodge Aged Care Plus Centre	New South Wales	0	7	<6	n/p
Meadowbank Grove Care Community	New South Wales	0	<6	0	<6
Peakhurst Nursing Home	New South Wales	0	<6	0	<6
Shoalhaven Place Care Community	New South Wales	0	14	11	25

Service Name	State	Resident Deaths	Resident Cases	Staff Cases	Total Cases
St Agnes Site	New South Wales	0	<6	<6	<6
St Vincent's Care Services Auburn	New South Wales	0	<6	0	<6
Tarragal House	New South Wales	0	20	<6	n/p
The Whiddon Group - Glenfield	New South Wales	<6	6	<6	n/p
Uniting Osborne Nowra	New South Wales	0	8	<6	n/p
Yallambee Village	New South Wales	0	<6	0	<6
Arcare Noosa	Queensland	0	7	<6	n/p
Bolton Clarke Inverpine	Queensland	0	<6	<6	<6
Bolton Clarke Tantula Rise	Queensland	0	<6	<6	7
Bolton Clarke Villa Serena	Queensland	0	<6	0	<6
Caravonica Waters	Queensland	0	<6	<6	<6
Kabara Aged Care	Queensland	0	17	<6	n/p
Lutheran Services - Trinder Park	Queensland	0	<6	0	<6
Ozcare Bakhita Villa Aged Care Facility	Queensland	0	<6	0	<6
Regis Ayr	Queensland	0	<6	<6	<6
Regis Lutwyche	Queensland	0	<6	<6	<6
Regis Sandgate - Musgrave	Queensland	0	<6	0	<6
Rockpool RAC Morayfield	Queensland	0	7	<6	n/p
St Paul de Chartres Residential Aged Care	Queensland	0	0	<6	<6
St Vincent's Care Carina	Queensland	0	<6	0	<6
St Vincent's Care Services Southport	Queensland	0	13	7	20
Surat Multi-purpose Service	Queensland	0	7	6	13
Bene St Pauls	South Australia	0	<6	<6	<6
Boandik St Mary's	South Australia	0	18	11	29
Bolton Clarke Charles Young	South Australia	0	<6	0	<6
Bolton Clarke Little Para	South Australia	0	7	<6	n/p

Service Name	State	Resident Deaths	Resident Cases	Staff Cases	Total Cases
Bupa Campbelltown	South Australia	0	<6	0	<6
Carmelite Residential Care	South Australia	0	<6	0	<6
Eldercare Hope Valley	South Australia	0	<6	<6	<6
Estia Health Aldgate	South Australia	0	<6	<6	7
Estia Health Golden Grove	South Australia	0	<6	0	<6
Estia Health Salisbury	South Australia	0	8	<6	n/p
Morlancourt	South Australia	0	6	0	6
Parkview Aged Care	South Australia	0	22	15	37
Regis Marleston	South Australia	0	10	0	10
UnitingSA Hawksbury Gardens Aged Care	South Australia	0	10	<6	n/p
Warrina Crescent Residential Aged Care	South Australia	0	<6	<6	7
Warrina Vales Residential Aged Care	South Australia	0	<6	<6	<6
Wirraminna Care Residential Aged Care	South Australia	0	<6	<6	9
Uniting AgeWell Ningana	Tasmania	0	6	<6	n/p
Bolton Clarke Lilydale	Victoria	0	40	12	52
Bupa Traralgon	Victoria	0	19	12	31
Dunmunkle Lodge Hostel	Victoria	0	17	11	28
Greenway Gardens	Victoria	0	22	0	22
Heritage Gardens	Victoria	0	0	<6	<6
Martin Luther Homes	Victoria	0	10	<6	n/p
Mercy Place Montrose	Victoria	0	<6	<6	<6
Olivet Aged Persons Home	Victoria	0	<6	0	<6
Omeo District Health	Victoria	0	<6	<6	<6
Park Lane Croydon	Victoria	0	11	<6	n/p
Regis Blackburn	Victoria	0	8	0	8
Regis Camberwell	Victoria	0	8	6	14

Service Name	State	Resident Deaths	Resident Cases	Staff Cases	Total Cases
Regis Frankston	Victoria	0	33	13	46
Regis Ontario	Victoria	0	6	<6	n/p
Victorian Elderly Chinese Hostel	Victoria	0	<6	0	<6
Villa Maria Catholic Homes St Catherine's Aged Care Residence	Victoria	<6	13	<6	n/p
Violet Town Bush Nursing Centre	Victoria	0	<6	0	<6
Aegis Melville	Western Australia	0	10	0	10
Aegis Sandstrom	Western Australia	0	7	<6	n/p
Baptistcare Mirrambeena	Western Australia	0	19	9	28
Brightwater The Oaks	Western Australia	0	16	8	24
Dr Mary Surveyor Centre	Western Australia	0	6	6	12
Gnowangerup MPS	Western Australia	0	<6	0	<6
Laverton MPS	Western Australia	0	<6	<6	<6
Regis Greenmount	Western Australia	0	<6	<6	<6