



COVID-19 outbreaks in Australian residential aged care homes

National snapshot

As at 8:00 am 4 July 2024, there are 3,041 active COVID-19 cases reported in 395 active outbreaks in residential aged care homes (RACHs) across Australia. There have been 172 new outbreaks, 39 new resident deaths and 2,887 combined new resident and staff cases reported since 27 June 2024.

Table 1: Aged Care COVID-19 data as at 8.00am 4 July 20241

Category	Active ²	Change in active (7 days)	Cumulative Total	Cumulative increase (7 days)
Outbreaks ³	395	+9	21,995	172
RACHs affected	395	+9 2,887		2
Resident cases ⁴	2,134	-292	214,346	2,001
Resident deaths	N/A	N/A	6,822	39
Staff cases	907	-36	117,157	886

Residential aged care homes with active outbreaks are included in Appendix.

Table 2: Overview of active outbreaks in Australia

	ACT	NSW	NT	QLD	SA	TAS	VIC	WA	Total
Total RACHs with outbreaks	3	147	3	83	29	10	99	21	395
Total number of active resident cases	18	943	13	387	122	41	504	106	2,134
Total number of active staff cases	7	381	0	184	62	16	216	41	907
Total outbreaks opened in previous 7 days	0	59	0	44	13	5	39	12	172
Total outbreaks closed in previous 7 days	3	52	0	20	24	10	45	7	161

¹ Outbreak opening and closure includes changes in the status of exposure sites to outbreaks (and vice versa), which are applied retrospectively to facility records. New case information can also change the status of a recovered site back to an active outbreak site. As a result, changes in active outbreak status may not align with day-on-day variations to active totals. These adjustments will also affect the number of cases in staff and residents reported each week.

² Active residents and staff cases are the total currently positive cases in active outbreaks

³ An outbreak is considered to be active pending advice from the relevant Public Health Unit. An outbreak is defined as at least 1 (one) positive case in a resident or 2+ cases in staff.

⁴ Case numbers and numbers of deaths are dependent upon reporting from RACHs and validation of deaths from state and territory governments. This is subject to change as further information is provided.

Figure 1: National outbreak trends in aged care

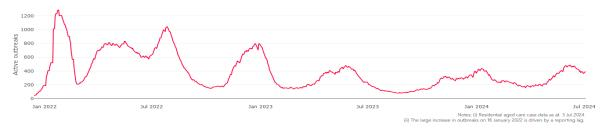
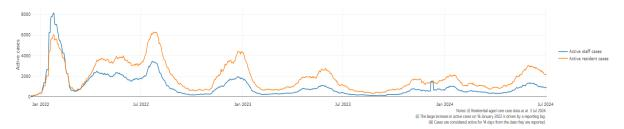


Figure 2: Trends in aged care cases - December 2021 to present



Mortality

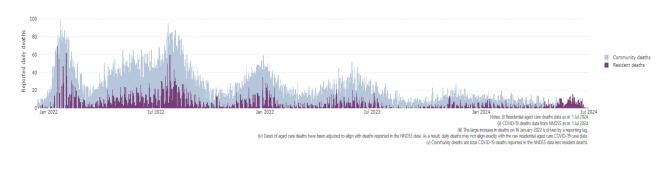
For the period of 1 January 2024 to 27 June 2024, COVID-19 is recorded as the cause of death in 2.2% of all deaths in permanent residents in aged care homes.

Since the beginning of the Omicron outbreak in mid-December⁵ 2021, there have been 150,616 deaths in residential aged care from all causes (report period from 15 December 2021 to 22 June 2024)⁶. COVID-19 deaths account for 3.9% of this figure.

There has been a decrease year on year for the rate of case fatality⁷, from a 33% case fatality rate in resident COVID-19 cases in 2020 to 3.3% in 2022 and 1.7% currently.

Over the course of the pandemic, all-cause excess mortality in residential aged care was below expected numbers in 2020, and within expected range in 2021. In the first half of 2022, all-cause excess mortality in residential aged care was above the expected range. Excess mortality for the second half of the 2022 is yet to be finalised.

Figure 3: COVID-19 deaths in RACHs overlaid with community deaths



⁵ The Omicron outbreak start date has been redefined from late November 2021 to mid-December 2021. Changes have been made to align reporting with the start date of Omicron published in the department's external facing Epidemiology report.

⁶ The department is now accessing aged care deaths data from the SIEBEL dataset. Figures are live and subject to change. Source: Department of Health and Aged Care unpublished data / SIEBEL dataset.

⁷ Case fatality calculated as total reported resident COVID-19 deaths divided by total resident COVID-19 cases.

Workforce in active residential aged care outbreaks

As at 5 July 2024, surge workforce providers report a total of 195,435 shifts in aged care services impacted by COVID-19. These shifts include roles for GPs, nurses, care workers, allied health workers, executive and ancillary staff. In the past 7 days (from 27 June 2024) surge workforce providers have assisted 24 residential aged care homes and filled 345 shifts in aged care services.

Table 3: Workforce resources supplied to RACHs

Workforce provider	Total shifts	Previous 7 days
Aspen Medical	30,664	94
HealthX	35,265	195
Randstad	762	56
Recruitment, Consulting and Staffing Association	103,905	N/A
Healthcare Australia (Workforce Surge)	15,777	N/A
Healthcare Australia (NACER)	2,295	N/A
Mable	2,711	N/A
Torrens	4,056	N/A

^{*}Note: Workforce providers currently with ceased contracts are displayed as N/A.

The Australian Defence Force provided support to a total of 542 residential aged care homes between February and September 2022. The ADF deployment ceased on 30 September 2022.

Oral antiviral treatments

Distribution of the oral anti-viral Lagevrio (Molnupiravir) commenced on 6 February 2022 to all RACHs with outbreak sites prioritised for delivery. The National Medical Stockpile has deployed 48,269 treatment courses of Lagevrio (Molnupiravir) to RACHs.

119,461 prescriptions for Lagevrio (Molnupiravir) have been issued to residents in RACHs, with a further 13,469 prescriptions for Paxlovid (nirmatrelvir + ritonavir) also issued since 28 February 2022 and up to 31 May 2024.

^{*}Note: Oral antiviral data is only being updated monthly.

Vaccination in RACHs

On 29 February 2024, recommendations for 2024 COVID-19 vaccinations were released. Recommended doses for the program in 2024 are based on an individual's age and level of severe immunocompromise.

In 2024, those aged 75 years and over are recommended to get a COVID-19 vaccine dose every 6 months. Those aged over 65 years of age, and adults with severe immunocompromise are recommended to receive a COVID-19 vaccine dose every 12 months and are eligible to receive a COVID-19 vaccine dose every 6 months based on individual risk-benefit assessments. All other adults can receive a single dose this year.

Recommendations can be found on the Department of Health and Aged Care (department) website at:

https://www.health.gov.au/our-work/covid-19-vaccines/getting-your-vaccination/booster-doses.

People are encouraged to seek vaccination advice from their healthcare providers, specific to their circumstances.

People living in residential aged care are a high priority for the Government's COVID-19 vaccination program.

Older age remains the biggest risk factor for severe COVID-19 disease. Vaccination offers added protection to help reduce the risk of severe illness or hospitalisation of aged care residents.

The department is working with both the aged care and primary care sectors to ensure residents have access to the COVID-19 vaccine. The department continues to target support for RACHs to arrange COVID-19 vaccinations with local primary care providers such as GPs, community pharmacists and Aboriginal Community Controlled Health Services.

As at 3 July 2024:

- 61.7% of aged care residents have received a booster dose in the last 12 months.
- For residents over the age of 75:
 - 67,461 (40.5%) aged care residents received a booster dose in the last 6 months.
- 15,289 vaccine doses were administered to aged care residents in the last month (compared to 12,633 in the month prior).

Table 4: Aged care COVID-19 Booster Doses (data as at 3 July 2024)

luviadiation	75+ with booster in last 6 months				
Jurisdiction	Residents vaccinated	% of residents vaccinated			
National	67,461	40.5%			
NSW	21,099	39.3%			
VIC	18,364	42.8%			
QLD	12,920	38.4%			
WA	6,207	40.5%			
SA	5,931	40.6%			
TAS	1,779	46.2%			
ACT	1,020	47.2%			
NT	<200	40.4%			

Data in this report is sourced from Australian Immunisation Register (AIR) data of residents in permanent residential aged care homes.

An updated data methodology was implemented on 27 May 2024. Aged Care AIR data as at 3 July 2024: Matched AIR data uses a snapshot of permanent residents in residential aged care homes as at 31 December 2023. The Residential Aged Care Facility (RACF) Recipient ID to Medicare PIN linkage file was uploaded into Health Enterprise Data Warehouse on 17 January 2024 which linked Medicare Consumer Directory data as at 30 June 2023 and RACF recipient data as at 31 October 2023.

Note: Booster doses in this report refer to any dose 2 or above administered to an individual.

Infection control and audit

The Aged Care Quality and Safety Commission (Commission) conducts site audits and assessment contacts (site and non-site) to monitor and assess residential aged care services against the Aged Care Quality Standards (see Table 5 below). This may include conducting infection control monitoring (ICM) spot checks.

An ICM spot check involves an on-site visit to residential aged care services, without an outbreak, to observe infection control practices, to ensure that staff, management, and visitors are adhering to safe personal protective equipment protocols and to safe infection control arrangements, as required under the Quality Standards.

As at 4 July 2024, the Commission had conducted 6,049 ICM spot checks to observe infection control practices and PPE protocols in RACHs.

Table 5: Total quality assessment and monitoring activities with residential services (including IPC), by type and month 1 March 2020 to 4 July 2024

Regulatory Activities	2019-20 (1 Mar - 30 Jun 2020)	2020-21	2021-22	2022-23	2023-24	2024-25 (to 4 July 2024)	Total
Site visits	318	3,452	1,732	3,814	2,857	45	12,218
Non-site activities	3,709	8,381	6,665	1,413	485	0	20,663
Total activities	4,027	11,833	8,397	5,227	3,342	45	32,881

Appendix: National residential aged care homes (RACHs) with active outbreaks COVID-19

Please note, information reported in this table has been directly reported to the department by RACHs.

'Total cases' refers to all staff and resident cases associated with the active outbreak and may not reflect the count of currently active cases. Where numbers have been incorrectly reported, RACHs are able to correct these in the COVID-19 Support Portal through My Aged Care. Where a RACH is reporting less than six resident or staff cases or less than six deaths, data has been suppressed to protect the privacy of affected individuals (note that "n/p" indicates data is not provided to protect privacy). Data below for individual services is as at 4 July 2024.

Service Name	State	Resident Deaths	Resident Cases	Staff Cases	Total Cases
Mountain View Aged Care Plus Centre	Australian Capital Territory	<6	20	6	26
Uniting Amala Gordon ACT	Australian Capital Territory	0	33	6	39
Warrigal Hughes	Australian Capital Territory	<6	40	10	50
Abbey House Aged Care	New South Wales	0	15	0	15
Abel Tasman Village	New South Wales	0	7	<6	n/p
Anglican Care Mirrabooka Place	New South Wales	0	22	10	32
Anglicare Lemongrove Gardens	New South Wales	<6	8	<6	n/p
Arcare Kanwal	New South Wales	0	<6	<6	<6
Arcare Mollymook	New South Wales	0	<6	<6	6
Ascott Gardens	New South Wales	<6	6	8	14
Ashfield Terrace Care Community	New South Wales	<6	7	0	7
Ashwood Residential Care Service	New South Wales	0	14	<6	n/p
Bangalor Retreat	New South Wales	0	12	<6	n/p
Bankstown Terrace Care Community	New South Wales	0	8	6	14
BaptistCare Aminya Centre	New South Wales	0	<6	<6	6
BaptistCare Bethshan Gardens Centre	New South Wales	0	14	15	29
BaptistCare George Forbes House	New South Wales	0	9	8	17
BaptistCare Kularoo Centre	New South Wales	0	22	6	28
BaptistCare Orana Centre	New South Wales	0	15	<6	n/p

Service Name	State	Resident Deaths	Resident Cases	Staff Cases	Total Cases
BaptistCare The Gracewood Centre	New South Wales	0	<6	0	<6
Blacktown Nursing Home	New South Wales	0	15	<6	n/p
BlueWave Living	New South Wales	0	20	14	34
Bolton Clarke Willowdale	New South Wales	0	<6	<6	6
Borella House	New South Wales	0	16	16	32
Bowral House Nursing Home	New South Wales	0	<6	0	<6
Brentwood Residential Aged Care Facility	New South Wales	0	11	0	11
Brother Alberts Home	New South Wales	0	<6	0	<6
Bundaleer Gardens Hostel	New South Wales	0	<6	0	<6
Bupa Bankstown	New South Wales	0	<6	0	<6
Bupa Dural	New South Wales	<6	48	12	60
Calvary Albury & District	New South Wales	0	22	8	30
Calvary Ryde Retirement Community - Mary Potter Residential Care	New South Wales	0	11	<6	n/p
Calvary The Breisford	New South Wales	<6	9	<6	n/p
Cameron Park Care Community	New South Wales	0	17	9	26
CASS Residential Aged Care Facility	New South Wales	0	<6	<6	<6
Catholic Healthcare Blakeney Lodge	New South Wales	0	<6	<6	<6
Catholic Healthcare Bodington	New South Wales	0	<6	<6	7
Catholic Healthcare Emmaus Village	New South Wales	0	10	<6	n/p
Catholic Healthcare Holy Spirit Croydon	New South Wales	<6	25	<6	n/p
Catholic Healthcare Jemalong Residential Village	New South Wales	0	7	0	7
Catholic Healthcare Macquarie Care Centre	New South Wales	0	9	6	15
Catholic Healthcare Maranatha Lodge	New South Wales	0	<6	<6	<6
Catholic Healthcare St Francis Aged Care	New South Wales	0	28	10	38
Catholic Healthcare St Joseph Aged Care	New South Wales	0	<6	0	<6
Catholic Healthcare St Paul's Residential Aged Care	New South Wales	0	22	<6	n/p

Service Name	State	Resident Deaths	Resident Cases	Staff Cases	Total Cases
Catholic Healthcare The Haven Residential Aged Care	New South Wales	0	<6	0	<6
Catholic Healthcare The Sister Anne Court Aged Care	New South Wales	0	<6	0	<6
Chamberlain Gardens Aged Care	New South Wales	0	<6	<6	7
Cheltenham House Aged Care Facility	New South Wales	0	<6	0	<6
Cherrybrook Christian Care Centre	New South Wales	0	<6	<6	<6
Coffs Harbour Grange Care Community	New South Wales	0	58	25	83
Coffs Haven Residential Care Service	New South Wales	0	19	<6	n/p
Cooinda	New South Wales	0	<6	<6	6
Crowley Retirement Village	New South Wales	0	6	<6	n/p
Dellacourt	New South Wales	<6	43	33	76
Denhams Beach Care Community	New South Wales	0	<6	0	<6
Estia Health Albury	New South Wales	0	<6	<6	<6
Estia Health Bankstown	New South Wales	0	17	8	25
Estia Health Dalmeny	New South Wales	0	11	7	18
Estia Health Epping - The Poplars	New South Wales	0	<6	0	<6
Estia Health Forster	New South Wales	0	24	7	31
Estia Health Kogarah	New South Wales	0	7	<6	n/p
Estia Health St Ives	New South Wales	0	39	6	45
Estia Health Tea Gardens	New South Wales	<6	17	15	32
Estia Health Tuncurry	New South Wales	0	36	25	61
Feros Village Bangalow	New South Wales	<6	14	<6	n/p
Garrawarra Centre	New South Wales	<6	28	33	61
Glenmore Park Care Community	New South Wales	0	21	10	31
Goondee Aged Care Home	New South Wales	0	22	<6	n/p
Governor Phillip Manor	New South Wales	0	<6	0	<6
Grasmere Terrace	New South Wales	<6	24	10	34

Service Name	State	Resident Deaths	Resident Cases	Staff Cases	Total Cases
Guildford Nursing Home	New South Wales	0	<6	<6	<6
Hawkesbury Living Pty Limited	New South Wales	0	0	<6	<6
Heritage Illawong	New South Wales	<6	47	<6	n/p
Hill View House Aged Care Facility	New South Wales	0	<6	0	<6
Hixson Gardens Aged Care Facility	New South Wales	0	0	<6	<6
Imlay House	New South Wales	0	8	7	15
IRT Thomas Holt Kirrawee	New South Wales	0	19	<6	n/p
Jacaranda Grove Hostel	New South Wales	0	29	<6	n/p
James Milson Village North Sydney	New South Wales	0	14	<6	n/p
John Goodlet Manor	New South Wales	<6	12	8	20
Kanwal Gardens Care Community	New South Wales	<6	19	21	40
Katoomba Views Care Community	New South Wales	0	0	<6	<6
Killara Gardens Aged Care	New South Wales	0	<6	<6	<6
Killara Glades Care Community	New South Wales	0	9	<6	n/p
Killarney Vale Care Community	New South Wales	0	18	15	33
Macleay Valley House	New South Wales	0	21	10	31
Maitland Grange Care Community	New South Wales	0	<6	0	<6
Manly Vale Nursing Home	New South Wales	<6	48	0	48
Marco Polo Aged Care Facility	New South Wales	<6	64	8	72
Mark Donaldson VC House	New South Wales	0	27	<6	n/p
Mark Moran at Warrawee	New South Wales	0	10	<6	n/p
Maroba Nursing Home	New South Wales	0	45	21	66
Marsden Park Care Community	New South Wales	0	17	6	23
Mater Christi Aged Care Facility	New South Wales	<6	37	35	72
McMaugh Gardens Hostel	New South Wales	0	14	16	30
Meadowbank Grove Care Community	New South Wales	0	32	6	38

Service Name	State	Resident Deaths	Resident Cases	Staff Cases	Total Cases
Mercy Place Albury	New South Wales	0	6	<6	n/p
Mona Vale House	New South Wales	0	<6	0	<6
Narrabeen Glades Care Community	New South Wales	0	46	9	55
Narrandera Homestead Care Community	New South Wales	0	<6	0	<6
Orana Gardens	New South Wales	0	6	8	14
Our Lady Of Consolation Nursing Home	New South Wales	0	<6	<6	<6
Pathways Sailors Bay	New South Wales	0	<6	0	<6
Peninsula Villages Ltd	New South Wales	0	24	13	37
Peter Badcoe VC House	New South Wales	0	<6	<6	<6
Princess Juliana Lodge	New South Wales	0	<6	0	<6
Randwick Montefiore Home	New South Wales	0	<6	<6	<6
RFBI Benhome Masonic Village	New South Wales	0	<6	0	<6
Ron Middleton VC Gardens	New South Wales	0	<6	<6	7
Rosedurnate Aged Care Plus Centre (0130)	New South Wales	<6	9	<6	n/p
RSL ANZAC Village	New South Wales	<6	<6	<6	<6
Ruby Manor	New South Wales	0	6	<6	n/p
Rutherford Park Care Community	New South Wales	0	10	6	16
Scalabrini Village Griffith	New South Wales	0	15	<6	n/p
Sienna Grange Aged Care	New South Wales	0	<6	<6	<6
Southern Cross Care Young Residential Aged Care	New South Wales	0	<6	7	n/p
Southhaven Aged Care	New South Wales	0	13	0	13
Springwood Greens Care Community	New South Wales	0	6	<6	n/p
St Catherine's Aged Care Services	New South Wales	0	26	10	36
St Vincent's Care Services Heathcote	New South Wales	0	19	8	27
St Vincent's Care Services Yennora	New South Wales	0	31	18	49
Stanmore Place Care Community	New South Wales	0	<6	0	<6

Service Name	State	Resident Deaths	Resident Cases	Staff Cases	Total Cases
Strathearn House	New South Wales	0	12	<6	n/p
SWIAA Gardens	New South Wales	0	15	<6	n/p
The Whiddon Group - Kelso	New South Wales	<6	12	<6	n/p
The Whiddon Group - Maclean	New South Wales	0	<6	8	n/p
Thomas and Rosetta Agst Aged Care Facility	New South Wales	0	11	<6	n/p
Tingha Multi-Purpose Service	New South Wales	0	<6	<6	<6
Tingira Hills Care Community	New South Wales	<6	77	38	115
Tocumwal Lions Community Hostel	New South Wales	0	<6	<6	<6
Trundle Multi-Purpose Service	New South Wales	0	<6	<6	8
Tullamore Multi-Purpose Service	New South Wales	0	8	<6	n/p
Turramurra House Nursing Home	New South Wales	0	33	0	33
Uniting Abrina Ashfield	New South Wales	0	9	<6	n/p
Uniting Annesley Haberfield	New South Wales	0	10	0	10
Uniting Banks Lodge Peakhurst	New South Wales	0	9	0	9
Uniting Caroona Jarman Goonellabah	New South Wales	0	<6	<6	8
Uniting Eden	New South Wales	0	46	14	60
Uniting Edinglassie Emu Plains	New South Wales	0	17	<6	n/p
Uniting Kari Court St Ives	New South Wales	0	<6	0	<6
Uniting Mullauna Blacktown	New South Wales	0	<6	<6	6
Uniting Nareen Gardens Bateau Bay	New South Wales	0	22	15	37
Uniting Ronald Coleman Lodge Woollahra	New South Wales	0	<6	<6	<6
Uniting Taralga	New South Wales	0	<6	<6	6
Uniting Wesley Gardens Belrose	New South Wales	0	<6	0	<6
Uniting Wesley Heights Manly	New South Wales	0	<6	0	<6
Uniting Wontama Orange	New South Wales	<6	40	32	72
Warrigal Care Coniston	New South Wales	0	<6	0	<6

Service Name	State	Resident Deaths	Resident Cases	Staff Cases	Total Cases
Windermere Aged Care Facility	New South Wales	0	12	<6	n/p
Flynn Lodge	Northern Territory	0	10	<6	n/p
Old Timers	Northern Territory	0	11	0	11
Regis Tiwi	Northern Territory	<6	34	7	41
Anglicare SQ Abri Home for the Aged	Queensland	0	<6	0	<6
Anglicare SQ St Martin's Nursing Home	Queensland	0	14	7	21
Arcare Springwood	Queensland	0	23	0	23
BallyCara Aged Care	Queensland	0	<6	<6	<6
Bethesda Caring Centre	Queensland	0	34	25	59
Biggenden Hospital Multipurpose Health Service	Queensland	0	<6	<6	<6
Blue Care Alexandra Hills Nandeebie Aged Care Facility	Queensland	0	<6	<6	6
Blue Care Bundaberg Riverlea Aged Care Facility	Queensland	<6	15	8	23
Blue Care Elanora Pineshaven Aged Care Facility	Queensland	0	10	<6	n/p
Blue Care Emerald Avalon Aged Care Facility	Queensland	0	8	<6	n/p
Blue Care Gladstone Edenvale Aged Care Facility	Queensland	0	<6	0	<6
Blue Care Kenmore Aged Care Facility	Queensland	0	<6	<6	<6
Blue Care Sunnybank Hills Carramar Aged Care Facility	Queensland	0	<6	<6	<6
Blue Care Toogoolawah Alkira Aged Care Facility	Queensland	0	14	6	20
Bolton Clarke Carrington	Queensland	0	<6	0	<6
Bolton Clarke Chelsea	Queensland	0	6	<6	n/p
Bolton Clarke Fairways	Queensland	0	<6	<6	<6
Bolton Clarke Fernhill	Queensland	0	9	7	16
Bolton Clarke Pioneers	Queensland	<6	18	14	32
Bolton Clarke Rowes Bay	Queensland	0	<6	<6	7
Broadwater Grove Care Community	Queensland	0	6	<6	n/p
Bundaleer Lodge Nursing Home	Queensland	0	12	<6	n/p

Service Name	State	Resident Deaths	Resident Cases	Staff Cases	Total Cases
Burpengary Manor Aged Care	Queensland	<6	36	16	52
Caloundra Place Care Community	Queensland	0	15	<6	n/p
Calvary Noosa	Queensland	0	7	<6	n/p
CapellaBay Aged Care	Queensland	0	<6	0	<6
Carinity Colthup Manor	Queensland	0	22	<6	n/p
Carramar Aged Care	Queensland	<6	17	13	30
Central & Upper Burnett District Home for the Aged Nursing Home	Queensland	0	23	28	51
Churches of Christ Clive Burdeu Aged Care Service	Queensland	0	18	10	28
Churches of Christ Marana Gardens Aged Care Service	Queensland	0	<6	0	<6
Dovetree	Queensland	0	<6	<6	<6
Estia Health Albany Creek	Queensland	0	<6	<6	7
Estia Health Gold Coast	Queensland	0	<6	0	<6
Estia Health Hervey Bay	Queensland	0	<6	<6	<6
Estia Health Pacific Paradise	Queensland	0	9	<6	n/p
Estia Health Southport	Queensland	0	7	0	7
Estia Health Twin Waters	Queensland	0	20	<6	n/p
Eventide Home Rockhampton	Queensland	0	21	9	30
Forest View Residential Care Facility	Queensland	<6	22	<6	n/p
Georgina Margaret Davidson-Thompson Hostel	Queensland	<6	9	<6	n/p
Glenella Care	Queensland	0	14	9	23
Infinite Care Ashmore	Queensland	0	8	8	16
Infinite Care Cleveland	Queensland	0	6	0	6
Kaloma Home for the Aged	Queensland	0	<6	<6	7
Karingal Nursing Home	Queensland	0	<6	<6	<6
Kawana Waters Care Community	Queensland	0	16	<6	n/p
Kirra Beach Care Community	Queensland	0	24	9	33

Service Name	State	Resident Deaths	Resident Cases	Staff Cases	Total Cases
Kubirri Residential Care Centre	Queensland	0	<6	<6	<6
Lions Haven For The Aged	Queensland	0	8	8	16
Lutheran Services - Cooinda Aged Care Centre	Queensland	0	<6	0	<6
Lutheran Services - Trinder Park	Queensland	0	<6	0	<6
Maranatha Aged Care	Queensland	0	6	<6	n/p
Marebello	Queensland	0	7	7	14
Mitchell Multipurpose Health Service	Queensland	0	13	13	26
Morayfield Grove Care Community	Queensland	0	<6	0	<6
Narangba Aged Care	Queensland	0	<6	<6	<6
Narangba Community Aged Care	Queensland	<6	10	<6	n/p
Newstead Grand Care Community	Queensland	0	<6	0	<6
Ozcare - Hervey Bay	Queensland	0	10	11	21
Ozcare - Toowoomba	Queensland	<6	32	11	43
Ozcare Bakhita Villa Aged Care Facility	Queensland	0	<6	<6	<6
Ozcare Malanda	Queensland	0	<6	<6	7
Ozcare Ozanam Villa - Burleigh	Queensland	0	39	17	56
Ozcare Villa Vincent	Queensland	0	<6	<6	7
Palm Lake Aged Care Deception Bay	Queensland	<6	12	8	20
Palm Lake Care Caloundra	Queensland	0	8	9	17
Palm Lake Care Mt Warren Park	Queensland	<6	20	6	26
Palmwoods Care Centre	Queensland	0	6	8	14
PM Aged Care	Queensland	0	<6	<6	<6
PresCare - Alexandra Gardens	Queensland	<6	9	6	15
Quilpie Multipurpose Health Service	Queensland	0	<6	<6	<6
Redcliffe Aged Care Service	Queensland	0	11	9	20
Regis Aspley	Queensland	0	<6	<6	<6

Service Name	State	Resident Deaths	Resident Cases	Staff Cases	Total Cases
Regis Ferny Grove	Queensland	0	27	<6	n/p
Regis The Gap	Queensland	0	<6	0	<6
Rockpool RAC Morayfield	Queensland	0	<6	<6	6
Seabrook	Queensland	<6	78	32	110
Sinnamon Village - Jacobs Court	Queensland	0	<6	0	<6
Southern Cross Care Holland Park - Duhig Village	Queensland	0	22	16	38
St Nicholas Aged Care	Queensland	0	<6	<6	<6
Texas Multipurpose Health Service	Queensland	0	10	11	21
Villa Serena	Queensland	0	10	0	10
ACH Group Residential Care - Milpara	South Australia	0	<6	<6	<6
ACH Group Residential Care - West Park	South Australia	0	<6	0	<6
Alwyndor Aged Care	South Australia	0	10	<6	n/p
Bethsalem Care	South Australia	0	10	17	27
Bupa Campbelltown	South Australia	0	30	10	40
Bupa Morphettville	South Australia	0	17	6	23
Calvary Flora McDonald Retirement Community	South Australia	0	<6	<6	6
Eldercare Cottage Grove	South Australia	0	<6	6	n/p
Eldercare Evanston Park	South Australia	0	<6	<6	8
Eldercare Hope Valley	South Australia	0	<6	<6	6
Estia Health Hope Valley	South Australia	0	20	<6	n/p
Eyre Peninsula Old Folks Home	South Australia	0	<6	<6	7
Helping Hand Aged Care - Doreen Bond House	South Australia	<6	42	12	54
Helping Hand Aged Care - Lightsview	South Australia	<6	27	21	48
John Paul II Village Residential Care	South Australia	0	<6	0	<6
LHI Glynde	South Australia	0	17	0	17
Linsell Lodge Aged Care Facility	South Australia	0	30	6	36

Service Name	State	Resident Deaths	Resident Cases	Staff Cases	Total Cases
Mary Cecelia Hart Court Hostel	South Australia	0	39	28	67
Mt View Homes Inc	South Australia	0	<6	<6	7
Oakfield Lodge Residential Care	South Australia	0	<6	<6	<6
Renmark Nursing Home	South Australia	0	<6	0	<6
Resthaven Marion	South Australia	0	12	<6	n/p
Resthaven Mount Gambier	South Australia	0	<6	<6	<6
Resthaven Murray Bridge	South Australia	0	8	<6	n/p
Resthaven Paradise	South Australia	0	13	<6	n/p
St Basil's Aegean Village	South Australia	0	8	0	8
St Raphaels Home For The Aged	South Australia	0	17	<6	n/p
The Churchill Retreat	South Australia	0	<6	0	<6
The House of Saint Hilarion	South Australia	0	<6	0	<6
Baptcare Karingal Community Care	Tasmania	0	<6	<6	9
Barossa Park Lodge	Tasmania	0	<6	<6	<6
Calvary Riverside Views	Tasmania	0	<6	0	<6
Corumbene Hostel	Tasmania	0	36	24	60
Kanangra Hostel	Tasmania	0	<6	<6	6
May Shaw Aminya	Tasmania	<6	25	9	34
May Shaw Residential Aged Care	Tasmania	0	<6	6	n/p
Peacehaven	Tasmania	0	13	<6	n/p
St Ann's	Tasmania	0	6	<6	n/p
Uniting AgeWell Strathdevon	Tasmania	0	<6	6	n/p
Altona Gardens Care Community	Victoria	0	12	<6	n/p
Andrews House	Victoria	0	<6	<6	<6
Arcare Keysborough	Victoria	0	<6	0	<6
Arcare Nirvana Avenue	Victoria	0	<6	<6	<6

Service Name	State	Resident Deaths	Resident Cases	Staff Cases	Total Cases
Ashleigh House Hostel	Victoria	0	<6	0	<6
Avonlea	Victoria	0	11	<6	n/p
Banfields Aged Care	Victoria	0	36	15	51
Baptcare Abbey Gardens Community	Victoria	0	<6	0	<6
Baptcare Coasthaven Community	Victoria	<6	21	<6	n/p
Baptcare The Orchards Community	Victoria	0	11	0	11
Baptcare Wyndham Lodge Community	Victoria	0	25	9	34
Bentleys Aged Care	Victoria	0	<6	<6	<6
BlueCross Hilltop	Victoria	0	23	<6	n/p
Buckland House Nursing Home	Victoria	0	7	<6	n/p
Bupa Ballarat	Victoria	0	54	30	84
Bupa Eastwood	Victoria	<6	39	18	57
Bupa Echuca	Victoria	0	<6	<6	<6
Bupa Kyneton	Victoria	0	19	<6	n/p
Bupa South Morang	Victoria	0	30	21	51
Bupa Templestowe	Victoria	0	7	6	13
Bupa Wodonga	Victoria	0	<6	<6	6
Calvary Barongarook Gardens	Victoria	0	<6	6	n/p
Calvary Goonawarra	Victoria	0	14	0	14
Calvary Kirralee	Victoria	0	29	12	41
Calvary Lakes Entrance	Victoria	<6	26	9	35
Calvary Lower Plenty Garden Views	Victoria	0	<6	0	<6
Calvary Millward	Victoria	0	28	<6	n/p
Calvary Narracan Gardens	Victoria	0	10	7	17
Calvary Rye Sands	Victoria	0	<6	<6	<6
Calvary Springvale	Victoria	<6	34	8	42

Service Name	State	Resident Deaths	Resident Cases	Staff Cases	Total Cases
Camberwell Green	Victoria	0	<6	0	<6
Castlemaine Health	Victoria	0	8	<6	n/p
Centennial Lodge	Victoria	0	<6	0	<6
Chaffey Aged Care	Victoria	<6	41	17	58
Charles Brownlow Retirement Village	Victoria	0	17	9	26
Clovelly Cottage	Victoria	0	11	<6	n/p
Coates	Victoria	0	<6	0	<6
Cumberland View Aged Care - Whalley Drive	Victoria	0	28	<6	n/p
Deloraine Private Nursing Home	Victoria	0	<6	0	<6
Diana Street Lodge	Victoria	0	<6	<6	6
Dorothy Impey Home	Victoria	0	19	16	35
Drysdale Grove	Victoria	0	8	<6	n/p
Estia Health Benalla (Thomas St)	Victoria	0	<6	<6	7
Estia Health Heidelberg West	Victoria	0	<6	0	<6
Estia Health Kangaroo Flat	Victoria	0	16	6	22
Estia Health Ringwood	Victoria	0	7	<6	n/p
Estia Health South Morang	Victoria	0	<6	<6	<6
Estia Health Wodonga	Victoria	0	7	<6	n/p
Fairview Inc	Victoria	0	24	17	41
Gibson Street Complex	Victoria	<6	29	12	41
Grutzner House	Victoria	0	<6	<6	<6
HammondCare - Caulfield Village	Victoria	0	6	0	6
Havilah Hostel	Victoria	0	40	47	87
Hesse Rural Health Service Nursing Home	Victoria	0	10	6	16
Highton Gardens Care Community	Victoria	0	<6	0	<6
Hillview Bunyip Aged Care Inc	Victoria	0	<6	11	n/p

Service Name	State	Resident Deaths	Resident Cases	Staff Cases	Total Cases
Kara Court Nursing Home	Victoria	0	<6	<6	<6
Kardinia Parkside Care Community	Victoria	0	64	22	86
Karingal Seymour	Victoria	0	<6	6	n/p
Little Sisters of the Poor St Joseph's Home	Victoria	0	<6	0	<6
Lynbrook Park	Victoria	0	26	<6	n/p
Mayflower Reservoir	Victoria	0	41	12	53
McKellar Centre	Victoria	0	8	0	8
mecwacare John Atchison Centre	Victoria	0	<6	<6	<6
Mercy Place Dandenong	Victoria	0	13	<6	n/p
Mercy Place Fernhill	Victoria	<6	44	<6	n/p
Mercy Place Shepparton	Victoria	<6	35	12	47
Noble Manor Residential Aged Care	Victoria	0	12	0	12
P.S. Hobson Nursing Home	Victoria	0	<6	<6	<6
Parkdale Aged Care	Victoria	0	7	0	7
Prom Country Aged Care	Victoria	0	<6	<6	8
RM Begg	Victoria	0	23	9	32
Royal Freemasons Springtime	Victoria	0	24	7	31
Sheridan Aged Care	Victoria	0	<6	<6	n/p
Simpkin House Nursing Home	Victoria	0	<6	<6	<6
Skipton Hostel	Victoria	0	<6	<6	6
St Andrew's Hostel	Victoria	0	<6	0	<6
St Vincent's Care Services Hawthorn	Victoria	0	<6	<6	<6
St Vincent's Care Services Kew	Victoria	0	<6	0	<6
Sunset Views Manor	Victoria	0	17	0	17
Sutton Park Assisted Aged Care	Victoria	0	7	<6	n/p
TLC Whitewater	Victoria	0	33	0	33

Service Name	State	Resident Deaths	Resident Cases	Staff Cases	Total Cases
Traralgon Aged Care	Victoria	0	<6	<6	<6
TriCare Williams Landing Aged Care Residence	Victoria	0	13	<6	n/p
Uniting AgeWell Kalkee Nangatta	Victoria	0	<6	0	<6
Vasey RSL Care Brighton	Victoria	0	<6	0	<6
Vasey RSL Care Bundoora	Victoria	0	<6	0	<6
Victoria Grange Residential Aged Care Facility	Victoria	0	6	<6	n/p
Victorian Croatian Aged Care Services Inc	Victoria	0	24	8	32
Villa Maria Catholic Homes John R Hannah Aged Care Residence	Victoria	0	8	<6	n/p
Villa Maria Catholic Homes Wantirna Aged Care Residence	Victoria	0	29	9	38
Violet Town Bush Nursing Centre	Victoria	0	<6	0	<6
Warralily Gardens	Victoria	0	6	0	6
Warrandyte Gardens Care Community	Victoria	<6	15	7	22
Water Gardens	Victoria	<6	41	17	58
Waverley Valley Care Community	Victoria	0	<6	0	<6
Wilson Lodge	Victoria	0	7	11	18
Wintringham Williamstown Hostel	Victoria	0	<6	<6	<6
Yackandandah Health Residential Aged Care	Victoria	0	<6	0	<6
Acacia Living Group Menora Gardens Aged Care Facility	Western Australia	0	7	<6	n/p
Aegis Greenfields	Western Australia	0	10	<6	n/p
Aegis Lincoln Park	Western Australia	0	<6	<6	<6
Aegis Woodlake	Western Australia	0	<6	0	<6
Baptistcare Mirrambeena	Western Australia	0	<6	<6	<6
Bunbury Gardens Care Community	Western Australia	0	8	8	16
Capecare Dunsborough	Western Australia	0	<6	<6	7
Frank Prendergast House	Western Australia	0	9	0	9
Juniper Hilltop	Western Australia	0	<6	0	<6

Service Name	State	Resident Deaths	Resident Cases	Staff Cases	Total Cases
Juniper The Residency	Western Australia	0	16	<6	n/p
Margaret Hubery House	Western Australia	0	<6	<6	6
Marine Views Cottesloe	Western Australia	0	36	20	56
Melville Parkside Care Community	Western Australia	0	0	<6	<6
Mercy Place Lathlain	Western Australia	0	12	<6	n/p
Moora/Dandaragan MPS	Western Australia	0	<6	0	<6
Ocean Star Aged Care	Western Australia	0	<6	<6	<6
Regents Garden Aubin Grove	Western Australia	0	6	0	6
Regents Garden Scarborough Condocare	Western Australia	0	12	<6	n/p
Riversea Mosman Park	Western Australia	0	<6	<6	<6
Rosewood Care Leederville	Western Australia	0	<6	<6	8
ValleyView Residence	Western Australia	0	6	<6	n/p