



COVID-19 outbreaks in Australian residential aged care facilities

National snapshot

As at 8:00 am 15 February 2024 there are 1,852 active COVID-19 cases in 262 active outbreaks in residential aged care facilities across Australia. There have been 114 new outbreaks, 17 new resident deaths and 1,696 combined new resident and staff cases reported since 8 February 2024.

Table 1: Aged Care COVID-19 data as at 8.00am 15 February 2024¹

Category	Active ²	Previous 7 days	Cumulative Total	Previous 7 days
Outbreaks ³	262	15	19,199	114
Residential aged care facilities affected	262	15	2,863	1
Resident cases ⁴	1,290	173	183,698	1,142
Resident deaths	N/A	N/A	6,293	17
Staff cases	562	68	103,809	554

Residential aged care homes with active outbreaks are included in Appendix 1.

Table 2: Overview of active outbreaks in Australia

	ACT	NSW	NT	QLD	SA	TAS	VIC	WA	Total
Total facilities with outbreaks	1	78	3	73	28	8	54	17	262
Total number of active resident cases	14	379	19	264	155	58	286	115	1,290
Total number of active staff cases	1	133	7	171	74	31	101	44	562
Total outbreaks opened in previous 7 days	0	37	0	32	13	1	28	3	114
Total outbreaks closed in previous 7 days	2	32	0	25	13	1	18	8	99

¹ Outbreak opening and closure includes changes in the status of exposure sites to outbreaks (and vice versa), which are applied retrospectively to facility records. New case information can also change the status of a recovered site back to an active outbreak site. As a result, changes in active outbreak status may not align with day on day variations to active totals. These adjustments will also affect the number of cases in staff and residents reported each week.

² Active residents and staff cases are the total currently positive cases in active outbreaks

³ An outbreak is considered to be active pending advice from the relevant Public Health Unit. An outbreak is defined as at least 1 positive case in a resident or 2+ cases in staff.

⁴ Case numbers and numbers of deaths are dependent upon reporting from facilities and validation of deaths from state and territory governments. This is subject to change as further information is provided.

Figure 1: National outbreak trends in aged care

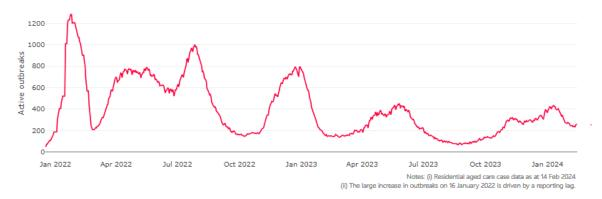
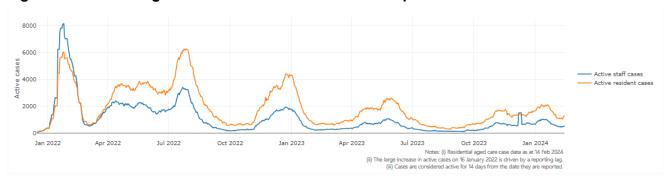


Figure 2: Trends in aged care cases - December 2021 to present



Mortality

For the period of 1 July 2023 to 10 February 2024, COVID-19 is recorded as the cause of death in 1.6% of all deaths in permanent residents in aged care homes.

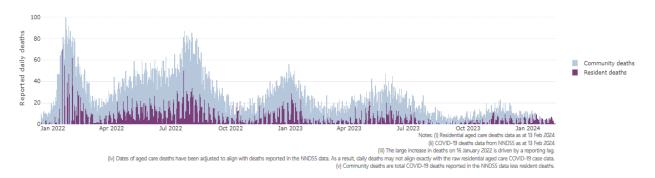
Since the beginning of the Omicron outbreak in mid December⁵ 2021, there have been 129,697 deaths in residential aged care from all causes (report period from 15 December 2021 to 10 February 2024)⁶. COVID-19 deaths account for 4.2% of this figure.

Over the course of the pandemic, all-cause excess mortality in residential aged care was below expected numbers in 2020, and within expected range in 2021. In the first half of 2022, all-cause excess mortality in residential aged care was above the expected range. Excess mortality for the second half of the 2022 is yet to be finalised.

⁵ The Omicron outbreak start date has been redefined from late November 2021 to mid December 2021. Changes have been made to align reporting with the start date of Omicron published in the Department's external facing Epidemiology report.

⁶ The Department is now accessing aged care deaths data from the SIEBEL dataset. Figures are live and subject to change. Source: Department of Health and Aged Care unpublished data / SIEBEL dataset.

Figure 3: COVID-19 deaths in residential aged care facilities overlaid with community deaths



Workforce in active residential aged care outbreaks

As at 16 February 2024, workforce surge staff have filled a total of 188,357 shifts in aged care services, including 288 in the past 7 days. In the past 7 days (to 16 February 2024) surge workforce providers have assisted 25 residential aged care homes. These shifts include roles for GPs, nurses, care workers, allied health workers, executive and ancillary staff. This includes:

Table 3: Workforce resources supplied to residential aged care facilities

Workforce provider	Total shifts	Previous 7 days
Recruitment, Consulting and Staffing Association	103,905	0
Healthcare Australia (Workforce Surge)	15,565	0
Healthcare Australia (NACER)	2,295	N/A
Mable	2,711	N/A
Aspen Medical	28,790	56
HealthX	31,035	232
Torrens	4,056	N/A

The Australian Defence Force provided support to a total of 542 residential aged care homes between February and September 2022. The ADF deployment ceased on 30 September 2022.

Oral antiviral treatments

Distribution of the oral anti-viral Lagevrio (Molnupiravir) commenced on 6 February 2022 to all RACFfacilities with outbreak sites prioritised for delivery. The National Medical Stockpile has deployed 48,269 treatment courses of Lagevrio (Molnupiravir) to aged care facilities.

99,877 prescriptions for Lagevrio (Molnupiravir) have been issued to residents in residential aged care facilities, with a further 9,759 prescriptions for Paxlovid (nirmatrelvir + ritonavir) also issued since 28 February 2022 and up to 31 January 2024.

^{*}Note: Oral antiviral data is only being updated monthly.

Vaccination in residential aged care facilities

People living in residential aged care are a high priority for the Government's COVID-19 vaccination program.

Older age remains the biggest risk factor for severe COVID-19 disease. Vaccination offers added protection to help reduce the risk of severe illness or hospitalisation of aged care residents.

The Department is working with both the aged care and primary care sectors to ensure residents have access to the COVID-19 vaccine. It continues to target support for residential aged care facilities to arrange COVID-19 vaccinations with local primary care providers such as GPs, community pharmacists and Aboriginal Community Controlled Health Services.

As at 14 February 2024*:

- 69.9% of aged care residents have received a booster dose since 1 January 2023.
- 66.8k (36.2%) of aged care residents received a booster dose in the last 6 months.
- 3,384 aged care residents received a vaccine dose in the last week.

Table 4: Aged care COVID-19 booster doses (data as at 14 February 2024)

Jurisdiction	Received booster in last 6 months				
	Residents vaccinated	% of residents vaccinated			
National	66.8k	36.2%			
ACT	1.2k	52.4%			
NSW	22k	37.1%			
NT	<200	20.7%			
QLD	13.2k	35.1%			
SA	6.3k	39.2%			
TAS	2.1k	47.7%			
VIC	17.5k	36.8%			
WA	4.6k	26.9%			

Source: Matched Australian Immunisation Register (AIR) data of residents in permanent residential aged care.

For reporting accuracy, the total aged care resident population only includes residents who have been linked with their vaccination records. As residential aged care populations are fluid, the total population for vaccination are an estimate only and there is an administrative lag with the aged care recipient data which is linked to AIR data. Counts may fluctuate due to enhancements to data over time.

Key: k= thousand

^{*}An updated methodology has been implemented (resulting in an increase in total residents and vaccination numbers).

Infection control and audit

The Aged Care Quality and Safety Commission (Commission) conducts a range of site and non-site activities to monitor and assess residential aged care services, including site audits and assessment contacts (site and non-site) (see Table 5 below). In August 2020, the Commission commenced an infection control monitoring (ICM) spot check program in all Australian jurisdictions.

The ICM spot check program involves on-site visits to residential aged care services, without an outbreak, to check compliance with personal protective equipment (PPE) and infection control arrangements. The purpose of the ICM spot check is to observe infection control practices, to ensure that staff, management and visitors were adhering to safe personal protective equipment protocols and to safe infection control arrangements as required under the quality standards.

As at 15 February 2024, the Commission had conducted 6,008 ICM spot checks to observe infection control practices and PPE protocols in residential aged care facilities.

Table 5: Total quality assessment and monitoring activities with residential services (including IPC), by type and month 1 March 2020 to 15 February 2024

Regulatory Activities	2019-20 (1 Mar - 30 Jun 2020)	2020-21	2021-22	2022-23	2023-24 (to 15 Feb)	Total
Site visits	318	3,452	1,732	3,814	2,032	11,348
Non-site activities	3,709	8,381	6,665	1,413	343	20,511
Total activities	4,027	11,833	8,397	5,227	2,375	31,859

Appendix 1: National residential aged care services with active outbreaks COVID-19

Please note, information reported in this table has been directly reported to the Department of Health and Aged Care by residential aged care facilities. Total cases refers to all staff and resident cases associated with the active outbreak and may not reflect the count of currently active cases. Where numbers have been incorrectly reported, facilities are able to correct these in the COVID-19 Support Portal through My Aged Care. Where a facility is reporting less than six resident or staff cases or less than six deaths, data has been suppressed to protect the privacy of affected individuals (note that "n/p" indicates data is not provided to protect privacy).

		Resident	Resident		Total
Service Name	State	Deaths	Cases	Staff Cases	Incidents
Uniting Mirinjani Weston ACT	Australian Capital Territory	0	15	<6	n/p
Advantaged Care at Georges Manor	New South Wales	0	<6	<6	<6
Advantaged Care at Prestons Lodge	New South Wales	0	11	<6	n/p
Auburn Glen Care Community	New South Wales	0	0	<6	<6
BaptistCare Aminya Centre	New South Wales	0	<6	<6	6
BaptistCare Orana Centre	New South Wales	0	19	11	30
Bass Hill Aged Care	New South Wales	0	<6	0	<6
Berkeley Vale Care Community	New South Wales	0	<6	<6	6
BlueWave Living	New South Wales	0	<6	<6	7
Bupa Pottsville Beach	New South Wales	0	8	7	15
Calvary Corymbia	New South Wales	0	7	0	7
CASS Residential Aged Care Facility	New South Wales	0	<6	<6	6
Catholic Healthcare Holy Spirit Casula	New South Wales	0	<6	0	<6
Catholic Healthcare Holy Spirit Croydon	New South Wales	0	<6	0	<6
Catholic Healthcare McQuoin Park	New South Wales	0	16	6	22
Catholic Healthcare St Francis Aged Care	New South Wales	0	<6	0	<6
Catholic Healthcare St Joseph Aged Care	New South Wales	0	<6	0	<6
Catholic Healthcare St Mary's Retirement Village	New South Wales	0	<6	<6	<6
Catholic Healthcare The Sister Anne Court Aged Care	New South Wales	0	6	<6	n/p
Charles Chambers Court	New South Wales	0	26	6	32
Cypress View Lodge	New South Wales	0	<6	<6	<6
Eloura	New South Wales	0	8	<6	n/p

		Resident	Resident		Total
Service Name	State	Deaths	Cases	Staff Cases	Incidents
Estia Health Camden	New South Wales	0	6	8	14
Estia Health Forster	New South Wales	0	9	<6	n/p
Estia Health Kilbride	New South Wales	<6	54	13	67
Estia Health Manly Vale	New South Wales	0	<6	0	<6
Estia Health Merrylands	New South Wales	0	8	<6	n/p
Flinders Court	New South Wales	0	<6	<6	6
Grasmere Terrace	New South Wales	0	10	<6	n/p
Greenwood Aged Care	New South Wales	0	7	0	7
Gumleigh Gardens Hostel	New South Wales	0	<6	0	<6
Guyra Multi-Purpose Service	New South Wales	0	7	<6	n/p
Hakea Grove Aged Care	New South Wales	0	<6	9	n/p
Highfields Manor Port Macquarie	New South Wales	<6	9	<6	n/p
Hixson Gardens Aged Care Facility	New South Wales	0	<6	<6	6
Huang Ying Jung Nursing Home	New South Wales	0	<6	<6	6
Hunters Hill Montefiore Home	New South Wales	0	0	<6	<6
Imlay House	New South Wales	0	13	10	23
Killarney Vale Care Community	New South Wales	<6	39	29	68
Mark Moran at Little Bay	New South Wales	0	6	0	6
Mark Moran at Warrawee	New South Wales	0	<6	<6	6
Moran Kellyville	New South Wales	0	<6	<6	6
Murwillumbah Greens Care Community	New South Wales	0	<6	<6	<6
Presbyterian Aged Care - Ashfield	New South Wales	0	<6	0	<6
Quakers Hillside Care Community	New South Wales	0	9	0	9
Raffles Assisted Aged Care	New South Wales	0	8	10	18
Regis Port Stephens	New South Wales	0	<6	0	<6
RFBI Lakemba Masonic Village	New South Wales	0	<6	0	<6
RFBI Moonbi Masonic Village - Moonby	New South Wales	0	<6	0	<6
Rocky Point Residence	New South Wales	0	<6	0	<6

		Resident	Resident		Total
Service Name	State	Deaths	Cases	Staff Cases	Incidents
Ron Middleton VC Gardens	New South Wales	0	<6	0	<6
Rosemore Aged Care	New South Wales	<6	20	<6	n/p
S Antonio Da Padova Nursing Home	New South Wales	0	0	11	11
Shoalhaven Place Care Community	New South Wales	0	22	<6	n/p
Southhaven Aged Care	New South Wales	0	<6	0	<6
St Agnes Site	New South Wales	0	22	15	37
St Brigid's Green Maroubra	New South Wales	0	<6	<6	<6
St Charbel's Care Centre	New South Wales	<6	17	<6	n/p
St Patrick's Green	New South Wales	0	<6	<6	6
St Vincent's Care Services Auburn	New South Wales	0	<6	11	n/p
St Vincent's Care Services Heathcote	New South Wales	0	9	6	15
SummitCare Waverley	New South Wales	0	0	<6	<6
The Whiddon Group - Glenfield	New South Wales	0	11	<6	n/p
The Whiddon Group - Glenfield - Easton Park	New South Wales	0	<6	0	<6
The Whiddon Group - Temora	New South Wales	0	8	<6	n/p
Tingira Hills Care Community	New South Wales	0	13	8	21
Uniting Bankstown	New South Wales	0	<6	0	<6
Uniting Edinglassie Emu Plains	New South Wales	0	16	<6	n/p
Uniting Edinglassie Lodge Penrith	New South Wales	0	<6	0	<6
Uniting Farmborough Unanderra	New South Wales	0	14	<6	n/p
Uniting Griffith	New South Wales	0	<6	7	n/p
Uniting Koombahla Elermore Vale	New South Wales	0	12	<6	n/p
Uniting Nareen Gardens Bateau Bay	New South Wales	0	6	<6	n/p
Uniting Narla Belmont North	New South Wales	<6	10	<6	n/p
Uniting Springwood	New South Wales	0	<6	0	<6
Uniting The Marion Leichhardt	New South Wales	0	11	0	11
Warrigal Care Bundanoon	New South Wales	0	12	<6	n/p
Weeroona Aged Care Residence	New South Wales	0	<6	<6	<6

		Resident	Resident		Total
Service Name	State	Deaths	Cases	Staff Cases	Incidents
Woodberry Village	New South Wales	0	<6	0	<6
Nganampa Ngura Mutitjulu-nya (Mutitjulu Flexible Aged Care	Northern Territory	0	8	12	20
Service) Terrace Gardens	No white are Tourite and	0	2.4	10	
	Northern Territory	0	34	<6	n/p
Thamarrurr Development Corporation	Northern Territory	0	<6	<6	7
Anam Cara	Queensland	<6	6	9	15
Arcare Helensvale St James	Queensland	0	17	6	23
Arcare North Lakes	Queensland	0	<6	<6	8
Aspley Aged Care	Queensland	0	6	<6	n/p
BallyCara Aged Care	Queensland	0	6	<6	n/p
Bellevue Care Centre	Queensland	0	<6	0	<6
Blue Care Bundaberg Riverlea Aged Care Facility	Queensland	0	<6	<6	7
Blue Care Capricorn Aged Care Facility	Queensland	0	13	22	35
Blue Care Hervey Bay Masters Lodge Aged Care Facility	Queensland	0	10	12	22
Blue Care Kingaroy Canowindra Aged Care Facility	Queensland	0	0	<6	<6
Blue Care Maleny Erowal Aged Care Facility	Queensland	0	7	8	15
Bolton Clarke Carrington	Queensland	0	<6	<6	<6
Bolton Clarke Fernhill	Queensland	0	<6	0	<6
Bolton Clarke Talbarra	Queensland	0	9	0	9
Bribie Cove	Queensland	0	<6	<6	<6
Buderim Views Assisted Aged Care	Queensland	0	<6	<6	<6
Calamvale Parklands Care Community	Queensland	<6	10	9	19
Calvary Noosa	Queensland	0	<6	<6	<6
Camp Hill Aged Care	Queensland	0	<6	<6	<6
CapellaBay Aged Care	Queensland	0	<6	0	<6
Carinity Cedarbrook	Queensland	0	<6	<6	<6
Carinity Karinya Place	Queensland	0	<6	<6	6
Churches of Christ Buckingham Gardens Aged Care Service	Queensland	0	11	<6	n/p

		Resident	Resident		Total
Service Name	State	Deaths	Cases	Staff Cases	Incidents
Churches of Christ Marana Gardens Aged Care Service	Queensland	0	10	<6	n/p
Eidsvold Hospital Multipurpose Health Service	Queensland	0	<6	<6	<6
Estia Health Albany Creek	Queensland	0	<6	<6	<6
Estia Health Mount Coolum	Queensland	0	<6	<6	<6
Estia Health Mudgeeraba	Queensland	0	<6	13	n/p
Estia Health Twin Waters	Queensland	0	<6	0	<6
Forest Lake Lodge	Queensland	0	24	13	37
Harbour Quays Residential Aged Care	Queensland	0	<6	0	<6
Infinite Care Ashmore	Queensland	0	0	<6	<6
Jimboomba Community Aged Care	Queensland	0	<6	<6	<6
Lodges on George	Queensland	0	<6	<6	<6
Lutheran Services - Trinder Park	Queensland	0	18	<6	n/p
Lutheran Services - Wahroonga	Queensland	0	<6	<6	<6
Magnolia Aged Care Coomera	Queensland	<6	33	25	58
Nanyima Aged Care	Queensland	0	<6	<6	6
Newstead Grand Care Community	Queensland	0	<6	<6	<6
Ningana	Queensland	0	<6	<6	<6
North Lakes Terrace Care Community	Queensland	0	10	<6	n/p
Oxley Grove Care Community	Queensland	0	<6	<6	<6
Ozcare Mackay	Queensland	0	<6	<6	9
Ozcare Ozanam Villa - Burleigh	Queensland	0	11	6	17
Ozcare Palm Lodge	Queensland	0	<6	0	<6
Palm Lake Care Bargara	Queensland	<6	<6	<6	<6
Palm Lake Care Caloundra	Queensland	0	<6	<6	<6
Palm Lake Care Toowoomba	Queensland	0	11	<6	n/p
Palmwoods Care Centre	Queensland	0	14	15	29
Regis Greenbank	Queensland	0	19	10	29
Regis Kirwan	Queensland	0	<6	<6	<6

		Resident	Resident		Total
Service Name	State	Deaths	Cases	Staff Cases	Incidents
Regis Lutwyche	Queensland	0	7	0	7
Regis Redlynch	Queensland	0	<6	0	<6
Regis Sandgate - Griffith	Queensland	0	10	8	18
Regis The Gap	Queensland	0	38	13	51
Regis Wynnum	Queensland	0	25	<6	n/p
Rockpool RAC Morayfield	Queensland	<6	<6	<6	<6
Seabrae Manor	Queensland	<6	9	0	9
Sinnamon Village - Nash Court	Queensland	0	<6	0	<6
Springsure Hospital Multipurpose Health Service	Queensland	0	<6	<6	<6
Springwood Terrace Care Community	Queensland	0	18	<6	n/p
St Paul de Chartres Residential Aged Care	Queensland	0	0	17	17
St Vincent's Care Carina	Queensland	0	47	23	70
St Vincent's Care Services Mitchelton	Queensland	0	9	9	18
St Vincent's Care Services Southport	Queensland	0	0	<6	<6
St Vincent's Care Services Toowoomba - Hostel	Queensland	0	33	14	47
Sunnymeade Park Aged Care Community	Queensland	<6	14	25	39
The Good Shepherd Nursing Home	Queensland	<6	17	20	37
Torbay	Queensland	0	<6	<6	7
TriCare Bayview Place Aged Care Residence	Queensland	0	<6	0	<6
Varsity Views Care Community	Queensland	0	<6	<6	9
Woodford Manor Aged Care	Queensland	0	9	<6	n/p
Yaralla Place	Queensland	0	<6	<6	<6
Amber Aged Care	South Australia	0	<6	<6	<6
Aminya Village Hostel	South Australia	0	<6	0	<6
AnglicareSA Elizabeth - Dutton Court	South Australia	0	8	6	14
AnglicareSA Elizabeth East	South Australia	0	11	<6	n/p
Barossa Valley Nursing Home	South Australia	0	0	<6	<6
Bene Aged Care - St Clair	South Australia	0	8	<6	n/p

		Resident	Resident		Total
Service Name	State	Deaths	Cases	Staff Cases	Incidents
Bene Aged Care - The Italian Village	South Australia	0	17	<6	n/p
Bethsalem Care	South Australia	0	15	9	24
Bupa Morphettville	South Australia	0	21	10	31
Calvary Flora McDonald Retirement Community	South Australia	0	30	<6	n/p
Calvary The Homestead	South Australia	0	20	12	32
Charla Lodge	South Australia	0	<6	<6	7
Eldercare The Village	South Australia	0	<6	<6	6
Estia Health Daw Park	South Australia	0	18	<6	n/p
Estia Health Encounter Bay	South Australia	0	9	<6	n/p
Estia Health Golden Grove	South Australia	<6	24	14	38
Estia Health Myrtle Bank	South Australia	0	0	<6	<6
Estia Health Parkside	South Australia	0	<6	<6	<6
Helping Hand Aged Care - Carinya	South Australia	<6	9	<6	n/p
Jallarah Homes	South Australia	0	<6	<6	<6
Kalyra Woodcroft Aged Care	South Australia	0	<6	0	<6
Oakfield Lodge Residential Care	South Australia	0	16	6	22
Regis Kingswood	South Australia	0	13	<6	n/p
Resthaven Murray Bridge	South Australia	0	9	6	15
Resthaven Paradise	South Australia	0	<6	<6	6
Star Of The Sea Home For The Aged	South Australia	0	<6	0	<6
Warrina Crescent Residential Aged Care	South Australia	0	22	10	32
West Beach Residential Care	South Australia	0	10	7	17
Baptcare Karingal Community Care	Tasmania	0	27	8	35
Eliza Purton Home	Tasmania	0	10	6	16
Glenview Community Services Inc.	Tasmania	0	<6	0	<6
Grenoch Home	Tasmania	<6	8	7	15
Hawthorn Village	Tasmania	0	11	6	17
Kanangra Hostel	Tasmania	<6	16	7	23

		Resident	Resident		Total
Service Name	State	Deaths	Cases	Staff Cases	Incidents
Snug Village	Tasmania	0	0	<6	<6
Wellington Views	Tasmania	0	20	9	29
Arcare Brighton	Victoria	0	<6	0	<6
Arcare Burnside	Victoria	0	27	11	38
Arcare Portarlington	Victoria	<6	<6	0	<6
Arcare Templestowe	Victoria	0	33	<6	n/p
Arcare Waterview	Victoria	0	<6	0	<6
Aurrum Brunswick	Victoria	0	0	<6	<6
Baptcare - Westhaven Community	Victoria	0	<6	0	<6
Baptcare Peninsula View Community	Victoria	0	<6	0	<6
Baptcare The Orchards Community	Victoria	0	12	<6	n/p
Baptcare Wattle Grove Community	Victoria	0	27	7	34
BlueCross Sheridan Hall Caulfield	Victoria	0	<6	<6	8
Calvary Elanora	Victoria	0	<6	<6	n/p
Calvary Kirralee	Victoria	0	<6	0	<6
Charles Brownlow Retirement Village	Victoria	0	<6	<6	<6
Churches of Christ Oak Towers Aged Care Service	Victoria	0	11	<6	n/p
Coppin Centre	Victoria	<6	38	<6	n/p
Diamond Creek Care Community	Victoria	0	<6	<6	<6
Dianella Hostel	Victoria	0	9	<6	n/p
Emmy Monash Aged Care	Victoria	0	7	0	7
Estia Health Leopold	Victoria	0	<6	0	<6
Estia Health Ringwood	Victoria	0	6	<6	n/p
Estia Health South Morang	Victoria	0	8	<6	n/p
Estia Health Wodonga	Victoria	0	<6	<6	<6
Faversham House	Victoria	0	6	<6	n/p
Fronditha Lower Templestowe	Victoria	0	11	<6	n/p
Glanville Village	Victoria	0	<6	<6	<6

		Resident	Resident		Total
Service Name	State	Deaths	Cases	Staff Cases	Incidents
Irvin House	Victoria	0	<6	6	n/p
John Curtin Aged Care	Victoria	0	<6	<6	<6
Johnson-Goodwin Memorial Homes	Victoria	0	<6	<6	<6
Lakes Entrance Care Community	Victoria	0	<6	<6	9
Lynden Aged Care	Victoria	0	<6	0	<6
Maculata Place	Victoria	0	<6	0	<6
Martin Luther Homes	Victoria	0	<6	<6	7
Mayflower Reservoir	Victoria	0	<6	0	<6
McLellan House Hostel	Victoria	0	11	<6	n/p
Melbourne Hebrew Memorial Nursing Home	Victoria	<6	30	13	43
Melville Grange Hostel	Victoria	0	19	7	26
Mercy Place Rice Village	Victoria	0	<6	0	<6
Point Cook Manor	Victoria	0	11	0	11
Regis Blackburn	Victoria	0	<6	0	<6
Regis Cranbourne	Victoria	0	7	0	7
Regis Ontario	Victoria	0	22	7	29
Regis Sandringham	Victoria	0	15	<6	n/p
Regis Sunraysia	Victoria	0	34	25	59
Royal Freemasons Sale	Victoria	0	32	16	48
Seymour District Nursing Home	Victoria	0	<6	0	<6
St Paul's Hostel for the Elderly	Victoria	0	<6	6	n/p
St Vincent's Care Services Eltham - Willandra Lodge	Victoria	0	7	9	16
Tarago Views Aged Care	Victoria	0	<6	<6	<6
The Oaks Nursing Home-Gisborne	Victoria	0	9	<6	n/p
Twin Parks Aged Care Centre	Victoria	0	11	<6	n/p
Uniting AgeWell Andrew Kerr Care	Victoria	0	11	<6	n/p
Vasey RSL Care Bundoora	Victoria	<6	<6	0	<6
Villa Maria Catholic Homes Shanagolden Aged Care Residence	Victoria	0	13	<6	n/p

Service Name	State	Resident Deaths	Resident Cases	Staff Cases	Total Incidents
Aegis Melville	Western Australia	0	<6	<6	<6
Aegis Shawford	Western Australia	0	9	<6	n/p
Aegis Shoreline	Western Australia	0	8	0	8
Aegis Stirling	Western Australia	0	54	14	68
Aegis Woodlake	Western Australia	0	26	10	36
Applecross Shore Care Community	Western Australia	0	13	<6	n/p
Bethanie Fields	Western Australia	0	25	8	33
Italian Village Fremantle	Western Australia	0	7	<6	n/p
Juniper Cygnet	Western Australia	0	10	6	16
Juniper Ella Williams	Western Australia	0	0	<6	<6
Juniper The Residency	Western Australia	0	11	<6	n/p
Midland Nursing Home	Western Australia	0	17	10	27
Murdoch Gardens Care Community	Western Australia	0	<6	0	<6
Regents Garden Four Seasons Booragoon	Western Australia	0	11	<6	n/p
Singleton Community Aged Care	Western Australia	0	<6	<6	<6
Sister Mary Glowrey Residential Care	Western Australia	0	19	9	28
St Vincent's Aged Care	Western Australia	0	<6	<6	9