

BE COVID**SAFE**

COVID-19 outbreaks in Australian residential aged care facilities

National snapshot

As at 8:00 am 16 November 2023 there are 2,425 active COVID-19 cases in 324 active outbreaks in residential aged care facilities across Australia. There have been 137 new outbreaks, 48 new resident deaths and 2,050 combined new resident and staff cases reported since 9 November 2023.

Table 1: Aged Care COVID-19 data as at 8.00am 16 November 20231

Category	Active ²	Previous 7 days	Cumulative Total	Previous 7 days
Outbreaks ³	324	7	17,173	137
Residential Aged Care Facilities affected	324	7	2,848	0
Resident Cases ⁴	1,707	36	166,643	1,390
Resident Deaths	N/A	N/A	6,000	48
Staff Cases	718	-3	95,520	660

Residential aged care homes with active outbreaks are included in Appendix 1.

Table 2: Overview of Active Outbreaks in Australia

	ACT	NSW	NT	QLD	SA	TAS	VIC	WA	Total
Total Facilities with outbreaks	3	92	2	47	40	4	106	30	324
Total number of active resident cases	26	477	43	177	168	15	643	158	1,707
Total number of active staff cases	9	197	9	133	70	9	204	87	718
Total Outbreaks Opened in Previous 7 Days	2	42	1	15	24	3	43	7	137
Total Outbreaks Closed in Previous 7 Days	2	43	1	14	12	2	41	15	130

¹ Outbreak opening and closure includes changes in the status of exposure sites to outbreaks (and vice versa), which are applied retrospectively to facility records. New case information can also change the status of a recovered site back to an active outbreak site. As a result, changes in active outbreak status may not align with day on day variations to active totals. These adjustments will also affect the number of cases in staff and residents reported each week.

² Active residents and staff cases are the total currently positive cases in active outbreaks

³ An outbreak is considered to be active pending advice from the relevant Public Health Unit. An outbreak is defined as at least 1 positive case in a resident or 2+ cases in staff.

⁴ Case numbers and numbers of deaths are dependent upon reporting from facilities and validation of deaths from state and territory governments. This is subject to change as further information is provided.

Figure 1: National Outbreak Trends in Aged Care

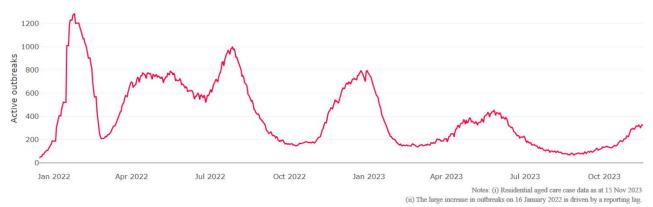
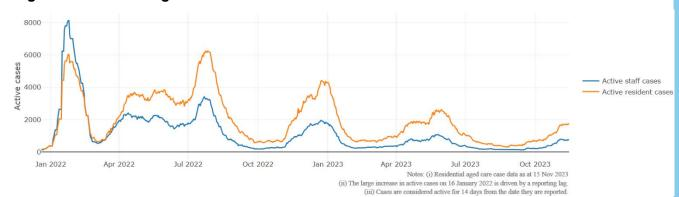


Figure 2: Trends in Aged Care Cases - December 2021 to Present



Mortality

For the period of 1 July 2023 to 11 November 2023, COVID-19 is recorded as the cause of death in 1.3 percent of all deaths in permanent residents in aged care facilities.

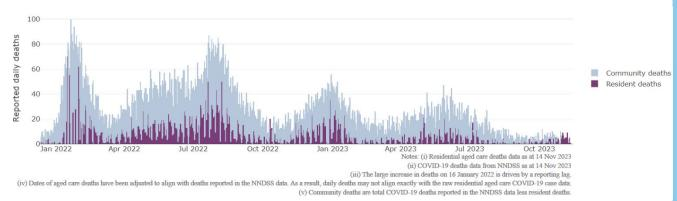
Since the beginning of the Omicron outbreak in mid December⁵ 2021, there have been 115,364 deaths in residential aged care from all causes (report period from 15 December 2021 to 11 November 2023)⁶. COVID-19 deaths account for 4.4 percent of this figure.

Over the course of the pandemic, all-cause excess mortality in Residential Aged Care was below expected numbers in 2020, and within expected range in 2021. In the first half of 2022, all-cause excess mortality in Residential Aged Care was above the expected range. Excess mortality for the second half of the 2022 is yet to be finalised.

⁵ The Omicron outbreak start date has been redefined from late November 2021 to mid December 2021. Changes have been made to align reporting with the start date of Omicron published in the Department's external facing Epidemiology report.

⁶ The Department is now accessing aged care deaths data from the SIEBEL dataset. Figures are live and subject to change. Source: Department of Health and Aged Care unpublished data / SIEBEL dataset.

Figure 3: COVID-19 Deaths in Residential Aged Care Facilities overlaid with Community deaths



Workforce in active residential aged care outbreaks

As at 17 November 2023, workforce surge staff have filled a total of 182,977 shifts in aged care services impacted by COVID-19, including 675 in the past 7 days. In the past 7 days (to 17 November) surge workforce providers have assisted 27 residential aged care homes. These shifts include roles for GPs, nurses, care workers, allied health workers, executive and ancillary staff. This includes:

Table 3: Workforce resources supplied to residential aged care facilities

Workforce provider	Total Shifts	Previous 7 days
Recruitment, Consulting and Staffing Association	103,852	0
Healthcare Australia (Workforce Surge)	14,980	99
Healthcare Australia (NACER)	2,295	N/A
Mable	2,711	N/A
Aspen Medical	27,215	271
HealthX	27,868	305
Torrens	4,056	N/A

The Australian Defence Force provided support to a total of 542 residential aged care homes between February and September 2022. The ADF deployment ceased on 30 September 2022.

Oral antiviral treatments

Distribution of the oral anti-viral Lagevrio (Molnupiravir) commenced on 6 February 2022 to all RACFs with outbreak sites prioritised for delivery. The National Medical Stockpile has deployed 48,269 treatment courses of Lagevrio (Molnupiravir) to aged care facilities.

82,412 prescriptions for Lagevrio (Molnupiravir) have been issued to residents in residential aged care facilities, with a further 7,250 prescriptions for Paxlovid (nirmatrelvir + ritonavir) also issued since 28 February 2022 and up to 31 October 2023.

Vaccination in Residential Aged Care Facilities

People living in residential aged care are a high priority for the Government's COVID-19 vaccination program.

Older age remains the biggest risk factor for severe COVID-19 disease. Vaccination offers added protection to help reduce the risk of severe illness or hospitalisation of aged care residents.

The department is working with both the aged care and primary care sectors to ensure residents have access to the COVID-19 vaccine. It continues to target support for residential aged care facilities to arrange COVID-19 vaccinations with local primary care providers such as GPs, community pharmacists and Aboriginal Community Controlled Health Services.

As at 15 November 2023:

- 63k (36.9%) aged care residents received a booster dose in the last 6 months.
- 1,241 aged care residents received a booster dose in the last week.

Table 4: Aged care COVID-19 2023 Booster Doses (data as at 15 November 2023)

Jurisdiction	Received booster	in last 6 months
	Residents vaccinated	% of residents vaccinated
National	63k	36.9%
ACT	0.9k	40.6%
NSW	19.7k	35.9%
NT	<200	36.5%
QLD	11.4k	32.9%
SA	5.7k	38.0%
TAS	1.6k	38.4%
VIC	17.7k	40.2%
WA	5.8k	37.7%

Source: Matched Australian Immunisation Register (AIR) data of residents in permanent residential aged care.

For reporting accuracy, the total aged care resident population only includes residents who have been linked with their vaccination records. As residential aged care populations are fluid, the total population for vaccination are an estimate only and there is an administrative lag with the aged care recipient data which is linked to AIR data. Counts may fluctuate due to enhancements to data over time.

Key: k= thousand

Infection control and audit

People living in residential aged care homes remain a high priority for the Government's COVID-19 vaccination program. The Department is continuing to communicate with both the aged care and primary care sectors, reinforcing the importance of uptake and promoting the 2023 booster dose via regular newsletters, bulletins, social media videos and webinars.

All aged care residents who have not had a COVID-19 vaccination, or a COVID-19 infection within the last 6 months, continue to be offered a 2023 booster dose. The added protection from vaccination is especially important for aged care residents and will help reduce the risk of severe illness or hospitalisation.

The Department continues to work with Primary Health Networks to support residential aged care homes across Australia to arrange COVID-19 vaccination in-reach clinics with local primary care providers such as GPs, pharmacists, and Aboriginal Community Controlled Health Services.

As at 16 November 2023, the Commission had conducted 5,838 ICM spot checks to observe infection control practices and PPE protocols in residential aged care facilities.

Table 5: Total Quality Assessment and Monitoring Activities with residential services (including IPC), by type and month 1 March 2020 to 16 November 2023

Regulatory Activities	2019-20 (1 Mar - 30 Jun 2020)	2020-21	2021-22	2022-23	2023-24 (to 16 Nov)	Total
Site visits	318	3,452	1,732	3,814	1,427	10,743
Non-site activities	3,709	8,382	6,665	1,413	162	20,330
Total activities	4,027	11,834	8,397	5,227	1,589	31,073

Data on Infection control and audit activities were not avaible this week.

Appendix 1: National residential aged care services with Active outbreaks COVID-19

Please note, information reported in this table has been directly reported to the Department of Health and Aged Care by residential aged care facilities. Total cases refers to all staff and resident cases associated with the active outbreak and may not reflect the count of currently active cases. Where numbers have been incorrectly reported, facilities are able to correct these in the COVID-19 Support Portal through My Aged Care. Where a facility is reporting less than six resident or staff cases or less than six deaths, data has been suppressed to protect the privacy of affected individuals (note that "n/p" indicates data is not provided to protect privacy).

		Resident	Resident		Total
Service Name	State	Deaths	Cases	Staff Cases	Incidents
Jindalee Aged Care Residence	Australian Capital Territory	0	17	6	23
Uniting Amala Gordon ACT	Australian Capital Territory	0	<6	0	<6
Villaggio Sant Antonio Hostel	Australian Capital Territory	<6	22	<6	n/p
Abbey House Aged Care	New South Wales	0	20	12	32
ACDMA Aged Care Services	New South Wales	0	6	<6	n/p
Anglican Care Kilpatrick Court	New South Wales	0	<6	0	<6
Anglicare Barry Marsh House	New South Wales	<6	11	<6	n/p
Arcare Warriewood	New South Wales	0	<6	0	<6
Ashfield Terrace Care Community	New South Wales	0	7	<6	n/p
Aurrum Erina	New South Wales	0	<6	<6	<6
Bankstown Terrace Care Community	New South Wales	0	8	<6	n/p
BaptistCare Bethshan Gardens Centre	New South Wales	0	0	<6	<6
BaptistCare Maranoa Centre - Alstonville	New South Wales	0	<6	<6	<6
BaptistCare Orana Centre	New South Wales	0	<6	9	n/p
Bass Hill Aged Care	New South Wales	0	0	<6	<6
Berkeley Vale Care Community	New South Wales	0	<6	0	<6
Blakehurst Aged Care Centre	New South Wales	0	<6	0	<6
Bossley Parkside Care Community	New South Wales	0	7	<6	n/p
Brian King Gardens	New South Wales	0	<6	0	<6
Bupa Sutherland	New South Wales	<6	27	<6	n/p
Calvary Albury & District	New South Wales	0	<6	<6	<6
Calvary The Mariner	New South Wales	<6	14	16	30
Carino Care at Rockdale	New South Wales	0	30	12	42

		Resident	Resident		Total
Service Name	State	Deaths	Cases	Staff Cases	Incidents
Catholic Healthcare Bodington	New South Wales	0	23	7	30
Catholic Healthcare McQuoin Park	New South Wales	0	<6	<6	6
Catholic Healthcare St Joseph's Aged Care	New South Wales	0	22	<6	n/p
Chamberlain Gardens Aged Care	New South Wales	<6	7	<6	n/p
Charingfield	New South Wales	0	<6	<6	<6
Clelland Lodge	New South Wales	0	27	16	43
Cooinda	New South Wales	0	<6	<6	<6
Estia Health Albury	New South Wales	0	<6	0	<6
Estia Health Bankstown	New South Wales	0	10	<6	n/p
Estia Health Bexley Park	New South Wales	0	<6	0	<6
Estia Health Dalmeny	New South Wales	0	<6	<6	6
Estia Health Manly Vale	New South Wales	0	7	<6	n/p
Frank And Jess Kennett Home	New South Wales	0	7	<6	n/p
Genista Aged Care Facility	New South Wales	0	<6	<6	<6
Glenmore Park Care Community	New South Wales	0	<6	0	<6
Gosling Creek Aged Care	New South Wales	0	0	<6	<6
Hakea Grove Aged Care	New South Wales	0	9	<6	n/p
HammondCare Waratah	New South Wales	0	12	<6	n/p
Harbourside Haven Gardens	New South Wales	0	<6	<6	<6
Heritage Botany	New South Wales	<6	14	<6	n/p
Hunters Hill Montefiore Home	New South Wales	0	<6	<6	<6
IRT Thomas Holt Sans Souci Gardens	New South Wales	0	<6	<6	6
Jean Ross House	New South Wales	<6	26	10	36
Koonambil Aged Care	New South Wales	0	14	8	22
Lee Roshana Care	New South Wales	0	13	6	19
Lemongrove Gardens Hostel	New South Wales	0	23	11	34
Macleay Valley House	New South Wales	0	<6	0	<6
Mark Moran at Warrawee	New South Wales	0	21	10	31
Markmoran at Vaucluse	New South Wales	0	20	<6	n/p

		Resident	Resident		Total
Service Name	State	Deaths	Cases	Staff Cases	Incidents
Martyn Claver Aged Care	New South Wales	<6	23	8	31
Mary Mackillop Hostel Carrington Retirement Village	New South Wales	0	<6	<6	<6
McMaugh Gardens Hostel	New South Wales	0	<6	<6	<6
Melva McDonald Lodge	New South Wales	0	16	6	22
Mercy Aged Care Services (Singleton)	New South Wales	0	13	7	20
Moran Kellyville	New South Wales	0	<6	0	<6
Murwillumbah Greens Care Community	New South Wales	0	<6	<6	<6
Navorina Nursing Home	New South Wales	0	<6	6	n/p
Northcourt Nursing Home	New South Wales	0	<6	0	<6
Nuffield Village	New South Wales	0	24	<6	n/p
Oran Park House Aged Care Facility	New South Wales	0	<6	0	<6
Our Lady Of Consolation Nursing Home	New South Wales	0	<6	0	<6
Porter Lodge	New South Wales	0	<6	0	<6
Raymond Terrace Gardens Care Community	New South Wales	0	18	7	25
Redleaf Manor Aged Care	New South Wales	0	13	6	19
Regis Elermore Vale	New South Wales	0	<6	0	<6
Regis Hurstville	New South Wales	0	18	13	31
RFBI Dubbo Masonic Village	New South Wales	0	<6	6	n/p
Russian Relief Association of St Sergius of Radonezh	New South Wales	0	<6	0	<6
Scalabrini Village Allambie Heights	New South Wales	0	<6	<6	<6
Scalabrini Village Nursing Home (Bexley)	New South Wales	0	<6	<6	<6
Seven Hills Nursing Home	New South Wales	0	<6	<6	6
Southern Cross Care Thornton Park	New South Wales	0	18	<6	n/p
St Annes Nursing Home	New South Wales	<6	44	29	73
St Vincent's Care Services Bronte	New South Wales	0	<6	<6	<6
St Vincent's Care Services Haberfield	New South Wales	0	6	<6	n/p
St Vincent's Care Services Heathcote	New South Wales	0	<6	<6	7
SummitCare Baulkham Hills	New South Wales	0	<6	0	<6
SummitCare Canley Vale	New South Wales	0	35	9	44

		Resident	Resident		Total
Service Name	State	Deaths	Cases	Staff Cases	Incidents
The Orchards Aged Care	New South Wales	0	12	15	27
The Whiddon Group - Glenfield	New South Wales	0	<6	0	<6
The Whiddon Group - Grafton	New South Wales	0	<6	8	n/p
The Whiddon Group - Narrabri - Robert Young	New South Wales	0	<6	<6	<6
Tingira Hills Care Community	New South Wales	0	<6	<6	6
Tocumwal Multi-Purpose Service	New South Wales	0	<6	7	n/p
Tweed Valley Care Community	New South Wales	0	14	0	14
Uniting Abrina Ashfield	New South Wales	0	6	<6	n/p
Uniting Caroona Jarman Goonellabah	New South Wales	0	23	8	31
Uniting Kingscliff	New South Wales	0	<6	0	<6
Uniting Northaven Turramurra	New South Wales	0	15	<6	n/p
Warrigal Care Queanbeyan	New South Wales	0	18	8	26
Werombi Court	New South Wales	0	<6	<6	<6
Woollahra Montefiore Home	New South Wales	0	<6	0	<6
Old Timers	Northern Territory	<6	24	<6	n/p
Pearl Supported Care	Northern Territory	<6	25	7	32
Akooramak Care of Older Persons	Queensland	0	<6	7	n/p
Arcare Parkinson	Queensland	<6	13	<6	n/p
Blue Care Flinders View Nowlanvil Aged Care Facility	Queensland	0	<6	0	<6
Blue Care Gracemere Aged Care Facility	Queensland	0	<6	6	n/p
Blue Care Redcliffe Aged Care Facility	Queensland	0	<6	<6	7
Bolton Clarke Cazna Gardens	Queensland	0	0	<6	<6
Bolton Clarke Fernhill	Queensland	0	0	<6	<6
Bolton Clarke Inverpine	Queensland	0	0	<6	<6
Bolton Clarke Moreton Shores	Queensland	0	23	<6	n/p
Bundaleer Lodge Nursing Home	Queensland	0	9	0	9
Calvary Gympie Views	Queensland	0	6	<6	n/p
CapellaBay Aged Care	Queensland	0	27	15	42
Caravonica Waters	Queensland	<6	13	7	20

		Resident	Resident		Total
Service Name	State	Deaths	Cases	Staff Cases	Incidents
Carinity Cedarbrook	Queensland	0	<6	0	<6
Carinity Wishart Gardens	Queensland	0	7	8	15
Churches of Christ Fassifern Aged Care Service	Queensland	0	<6	<6	<6
Churches of Christ Kolan Gardens Aged Care Service	Queensland	0	<6	7	n/p
De Paul Villa Aged Care	Queensland	0	0	<6	<6
Glasshouse Views	Queensland	0	<6	<6	6
Infinite Care Edmonton Gardens	Queensland	0	8	<6	n/p
Jimbelunga Nursing Centre	Queensland	0	7	<6	n/p
Lutheran Services - Cooinda Aged Care Centre	Queensland	0	<6	0	<6
Lutheran Services - Immanuel Gardens	Queensland	0	<6	<6	<6
Maranatha Aged Care	Queensland	0	<6	<6	7
MiCare Prins Willem Alexander Lodge	Queensland	0	<6	0	<6
Nanyima Aged Care	Queensland	0	0	<6	<6
Nazareth House Wynnum	Queensland	0	10	6	16
NewDirection Care at Bellmere	Queensland	0	0	<6	<6
North Rockhampton Nursing Centre	Queensland	0	<6	<6	<6
Ozcare - Hervey Bay	Queensland	0	9	<6	n/p
Ozcare Port Douglas	Queensland	0	0	<6	<6
Ozcare Villa Vincent	Queensland	0	29	23	52
Palm Lake Care Bargara	Queensland	<6	11	<6	n/p
Regis Ayr South	Queensland	0	0	<6	<6
Regis Birkdale	Queensland	0	22	9	31
Rockpool Carseldine	Queensland	0	9	<6	n/p
Rosalie Nursing Care Centre	Queensland	0	<6	<6	<6
Sir James Terrace	Queensland	<6	24	16	40
Southern Cross Care Allora - Homestead	Queensland	0	9	<6	n/p
Southern Cross Care Raceview - St Mary's	Queensland	0	<6	0	<6
Sylvan Woods Nursing Home	Queensland	<6	18	9	27
The Good Shepherd Nursing Home	Queensland	<6	20	22	42

		Resident	Resident		Total
Service Name	State	Deaths	Cases	Staff Cases	Incidents
Varsity Views Care Community	Queensland	0	<6	<6	<6
Villa Serena	Queensland	0	<6	0	<6
Warrina Innisfail	Queensland	0	<6	7	n/p
Wheller Gardens - St Marks House	Queensland	<6	8	<6	n/p
Yaralla Place	Queensland	0	10	<6	n/p
ACH Group Residential Care - Kapara	South Australia	0	47	13	60
ACH Group Residential Care - Milpara	South Australia	0	27	<6	n/p
Aldersgate Aged Care Services	South Australia	0	11	6	17
Aldinga Beach Court	South Australia	0	<6	0	<6
AnglicareSA Brompton	South Australia	0	9	8	17
Bupa Campbelltown	South Australia	0	<6	<6	<6
Calvary Flora McDonald Retirement Community	South Australia	0	<6	<6	8
Calvary Oaklands	South Australia	0	16	8	24
Calvary Trevu House	South Australia	0	<6	<6	6
Clayton Church Homes - Magill	South Australia	0	<6	0	<6
Clayton Church Homes Park Village	South Australia	0	<6	0	<6
Eastern Eyre - Cleve MPS	South Australia	0	<6	6	n/p
Eldercare Acacia Court	South Australia	0	<6	<6	7
Eldercare Allambi	South Australia	0	<6	<6	<6
Eldercare Cottage Grove	South Australia	0	8	<6	n/p
Estia Health Aberfoyle Park	South Australia	0	<6	0	<6
Estia Health Aldgate	South Australia	0	0	<6	<6
Estia Health Craigmore	South Australia	0	<6	0	<6
Estia Health Encounter Bay	South Australia	<6	50	8	58
Estia Health Flagstaff Hill	South Australia	0	<6	<6	<6
Estia Health Lockleys	South Australia	0	<6	0	<6
Estia Health Parkside	South Australia	0	<6	<6	<6
Estia Health Valley View	South Australia	0	<6	<6	<6
Fullarton Lutheran Homes	South Australia	0	11	<6	n/p

		Resident	Resident		Total
Service Name	State	Deaths	Cases	Staff Cases	Incidents
Healthia	South Australia	0	<6	<6	<6
Kalyra Woodcroft Aged Care	South Australia	0	<6	0	<6
Kara House	South Australia	0	<6	<6	<6
Longridge Aged Care	South Australia	0	7	<6	n/p
Mt View Homes Inc	South Australia	0	6	<6	n/p
Murray Mudge	South Australia	0	<6	0	<6
Oakwood Aged Care	South Australia	0	6	<6	n/p
Resthaven Leabrook	South Australia	0	17	<6	n/p
Resthaven Marion	South Australia	0	29	6	35
Resthaven Mitcham	South Australia	0	9	<6	n/p
Resthaven Mount Gambier	South Australia	0	6	<6	n/p
Sandpiper Lodge Residential Care	South Australia	0	6	<6	n/p
St Basil's Aegean Village	South Australia	0	<6	0	<6
The House of Saint Hilarion	South Australia	0	11	7	18
UnitingSA Seaton Aged Care	South Australia	0	23	<6	n/p
Wakefield Aged Care Service	South Australia	0	<6	<6	<6
Cadorna House	Tasmania	0	<6	0	<6
Glenview Community Services Inc.	Tasmania	0	<6	0	<6
Melaleuca Home For The Aged	Tasmania	0	6	7	13
Toosey Aged and Community Care	Tasmania	<6	20	<6	n/p
Altona Gardens Care Community	Victoria	0	8	<6	n/p
Ashleigh House Hostel	Victoria	<6	26	11	37
Aurrum Brunswick	Victoria	0	15	<6	n/p
Baptcare - Karana Community	Victoria	0	11	<6	n/p
Baptcare Abbey Gardens Community	Victoria	<6	12	9	21
Baptcare The Orchards Community	Victoria	0	<6	0	<6
Belvedere Aged Care	Victoria	0	<6	<6	8
Benetas Broughton Hall	Victoria	0	<6	<6	<6
Benetas Corowa Court	Victoria	0	<6	0	<6

		Resident	Resident		Total
Service Name	State	Deaths	Cases	Staff Cases	Incidents
Benetas St George's	Victoria	0	12	6	18
Benetas St Laurence Court - Eaglehawk	Victoria	0	<6	<6	<6
Benetas St Laurence Court - Kangaroo Flat	Victoria	0	7	<6	n/p
Berengarra	Victoria	0	<6	0	<6
BlueCross Cresthaven	Victoria	0	15	<6	n/p
BlueCross Sheridan Hall Caulfield	Victoria	<6	9	<6	n/p
BlueCross Westgarth	Victoria	0	26	8	34
Bolga Court Hostel	Victoria	0	<6	<6	8
Bupa Barrabool	Victoria	0	6	<6	n/p
Bupa Eastwood	Victoria	0	<6	<6	7
Bupa Greensborough	Victoria	0	7	0	7
Calvary Balmoral Grove	Victoria	<6	14	6	20
Calvary Bayview	Victoria	0	35	10	45
Calvary George Vowell	Victoria	0	<6	0	<6
Calvary Goonawarra	Victoria	0	<6	<6	8
Calvary Huntly Suites	Victoria	0	<6	0	<6
Calvary Mirridong	Victoria	0	24	19	43
Calvary Scottvale	Victoria	0	<6	<6	6
Calvary The Highbury	Victoria	0	23	<6	n/p
Calvary Viewhills Manor	Victoria	0	14	<6	n/p
Cardinia Community Aged Care	Victoria	0	<6	0	<6
Casey Aged Care	Victoria	0	39	6	45
Castlemaine Health	Victoria	0	25	18	43
CCSSCI - On Luck Chinese Nursing Home	Victoria	0	<6	<6	6
Cooinda Lodge Nursing Home	Victoria	0	6	0	6
Craigcare Plumpton Villa	Victoria	0	29	6	35
Crossley House Hostel Inc	Victoria	0	8	7	15
Daylesford Nursing Home	Victoria	0	<6	<6	7
Doutta Galla Avondale Heights Aged Care Facility	Victoria	0	10	<6	n/p

		Resident	Resident		Total
Service Name	State	Deaths	Cases	Staff Cases	Incidents
Embracia in Reservoir	Victoria	0	<6	<6	<6
Emmy Monash Aged Care	Victoria	0	<6	0	<6
Estia Health Altona Meadows	Victoria	0	<6	0	<6
Estia Health Bannockburn	Victoria	0	11	8	19
Estia Health Keysborough	Victoria	0	<6	<6	8
Estia Health Oakleigh East	Victoria	0	<6	0	<6
Estia Health Ringwood	Victoria	0	<6	0	<6
Estia Health Victoria Heights	Victoria	0	0	<6	<6
Eventide Homes (Stawell) Inc	Victoria	0	13	6	19
Grace Of Mary Greek Cypriot Elderly Hostel	Victoria	0	<6	0	<6
Graceland Manor	Victoria	0	23	<6	n/p
Harbourside Lodge	Victoria	0	8	<6	n/p
Havilah Hostel	Victoria	0	16	23	39
Heritage Northcote	Victoria	0	<6	0	<6
Hillview Bunyip Aged Care Inc	Victoria	<6	23	<6	n/p
Jacaranda Village	Victoria	0	15	6	21
John Curtin Aged Care	Victoria	0	<6	<6	9
Kirkbrae Kilsyth Nursing Home	Victoria	<6	12	<6	n/p
Lumeah Lodge Hostel	Victoria	0	6	<6	n/p
Macpherson Smith Residential Care	Victoria	0	14	17	31
Maculata Place	Victoria	0	<6	<6	<6
Manor Court Werribee Aged Care Ltd	Victoria	0	22	<6	n/p
mecwacare Trescowthick Centre	Victoria	0	16	6	22
Melbourne Hebrew Memorial Nursing Home	Victoria	0	22	<6	n/p
Mercy Place Ave Maria	Victoria	0	6	<6	n/p
Mercy Place Colac	Victoria	0	<6	0	<6
Mercy Place Corben	Victoria	0	12	<6	n/p
Mercy Place Keon Park	Victoria	0	8	<6	n/p
Mercy Place Lynbrook	Victoria	0	<6	0	<6

		Resident	Resident		Total
Service Name	State	Deaths	Cases	Staff Cases	Incidents
Mercy Place Parkville	Victoria	0	7	<6	n/p
Mercy Place Warrnambool	Victoria	0	<6	<6	<6
MiCare Overbeek Lodge	Victoria	<6	14	<6	n/p
Mornington Bay Care Community	Victoria	0	<6	0	<6
Murrenda Residential Aged Care Home	Victoria	0	<6	0	<6
Napier Street Aged Care Services	Victoria	0	11	<6	n/p
Nazareth House Ballarat	Victoria	0	8	7	15
Noble Manor Residential Aged Care	Victoria	0	9	0	9
Point Cook Manor	Victoria	0	15	10	25
Princes Court Homes Hostel	Victoria	0	8	14	22
Prom Country Aged Care	Victoria	0	7	0	7
Sale Gardens Care Community	Victoria	0	21	11	32
San Carlo Homes for the Aged	Victoria	0	34	6	40
Simpkin House Nursing Home	Victoria	0	6	<6	n/p
St Vincent's Care Services Werribee	Victoria	0	9	<6	n/p
Sunnyside Lutheran Retirement Village	Victoria	<6	34	19	53
Sunset Views Manor	Victoria	0	25	<6	n/p
Templestowe Grove Care Community	Victoria	0	0	<6	<6
The Ashley	Victoria	0	31	8	39
The Birches	Victoria	<6	<6	<6	<6
The Sydney-Lynne Quayle & Fitzroy Lodge Hostels	Victoria	0	<6	<6	<6
Vermont Aged Care	Victoria	<6	10	<6	n/p
Victoria by the Park	Victoria	0	0	<6	<6
Villa Maria Catholic Homes Providence Aged Care Residence	Victoria	0	<6	0	<6
Villa Maria Catholic Homes St Catherine's Aged Care Residence	Victoria	0	8	<6	n/p
Violet Town Bush Nursing Centre	Victoria	0	15	<6	n/p
Warralily Gardens	Victoria	0	26	0	26
Warramunda Village Hostel	Victoria	0	<6	<6	7
Warrawee Nursing Home	Victoria	0	13	7	20

		Resident	Resident		Total
Service Name	State	Deaths	Cases	Staff Cases	Incidents
Warrina Aged Care	Victoria	0	<6	0	<6
Water Gardens	Victoria	0	9	0	9
Wattle Rise	Victoria	0	<6	<6	9
Waverley Valley Care Community	Victoria	0	<6	0	<6
Westgate Aged Care Facility	Victoria	0	9	0	9
Wimmera Nursing Home	Victoria	0	20	8	28
Wintringham Williamstown Hostel	Victoria	0	18	0	18
Yackandandah Health Residential Aged Care	Victoria	0	25	17	42
Yarriambiack Lodge Hostel	Victoria	0	12	25	37
Yarriambiack Lodge Nursing Home	Victoria	<6	13	25	38
Aegis Parkview	Western Australia	0	9	9	18
Aegis The Pines	Western Australia	0	6	9	15
Alfred Cove Care Community	Western Australia	0	24	<6	n/p
Amaroo Village McMahon Caring Centre	Western Australia	0	<6	0	<6
Brightwater Oxford Gardens	Western Australia	0	<6	<6	<6
Brightwater The Cove	Western Australia	0	16	6	22
Brightwater The Village	Western Australia	0	<6	<6	<6
Bunbury Gardens Care Community	Western Australia	0	6	11	17
Burswood Care Annie Bryson McKeown Lodge	Western Australia	0	<6	<6	<6
Burswood Care Gwen Hardie Lodge	Western Australia	0	<6	6	n/p
Capecare	Western Australia	0	<6	7	n/p
Carine Parkside Care Community	Western Australia	0	25	<6	n/p
Coolibah Care	Western Australia	0	7	<6	n/p
Germanus Kent House	Western Australia	<6	10	6	16
Jacaranda Lodge	Western Australia	0	6	<6	n/p
Juniper Elimatta	Western Australia	0	9	<6	n/p
Juniper The Residency	Western Australia	<6	12	<6	n/p
Karinya Residential Care	Western Australia	0	16	14	30
Little Sisters of the Poor Glendalough Home	Western Australia	0	<6	6	n/p

Service Name	State	Resident Deaths	Resident Cases	Staff Cases	Total Incidents
Midland Nursing Home	Western Australia	<6	57	28	85
Morawa/Perenjori MPS	Western Australia	0	<6	<6	8
MYVISTA Mirrabooka	Western Australia	0	11	<6	n/p
Regents Garden Aubin Grove	Western Australia	0	<6	<6	<6
Regents Garden Four Seasons Booragoon	Western Australia	0	11	7	18
Regents Garden Scarborough Condocare	Western Australia	0	6	<6	n/p
Regis Port Coogee	Western Australia	0	<6	0	<6
Southern Plus East Fremantle	Western Australia	0	<6	0	<6
St Ritas Nursing Home	Western Australia	0	7	<6	n/p
The Queenslea	Western Australia	<6	19	10	29
Wanneroo Community Nursing Home	Western Australia	0	<6	<6	<6