



Australian Government

Department of Health and Aged Care

COVID-19 outbreaks in Australian residential aged care facilities

National snapshot

Due to the 26 January 2023 public holiday, the data period for this report is from 18 January to 24 January 2023 (inclusive).

As at 8:00 am 25 January 2023 there are 1,660 active COVID-19 cases in 291 active outbreaks in residential aged care facilities across Australia. There have been 79 new outbreaks, 44 new resident deaths and 1,409 combined new resident and staff cases reported since 18 January 2023.

Table 1: Aged Care COVID-19 data as at 8.00am 25 January 2023¹

Category	Active ²	Previous 7 days	Cumulative Total	Previous 7 days
Outbreaks ³	291	-104	12,734	79
Residential Aged Care Facilities affected	291	-104	2,802	1
Resident Cases ⁴	1,228	-526	127,283	1,006
Resident Deaths	N/A	N/A	5,045	44
Staff Cases	432	-200	79,197	403

The Department of Health and Aged Care has concluded a review and reconciliation of all data provided directly by aged care providers from early 2022.

This has resulted in retrospective adjustments to outbreaks, cases and deaths figures and an overall increase in cumulative totals. This has not affected what has been reported as occurring in the previous seven day period.

¹ Outbreak opening and closure includes changes in the status of exposure sites to outbreaks (and vice versa), which are applied retrospectively to facility records. New case information can also change the status of a recovered site back to an active outbreak site. As a result, changes in active outbreak status may not align with day on day variations to active totals. These adjustments will also affect the number of cases in staff and residents reported each week.

² Active residents and staff cases are the total currently positive cases in active outbreaks

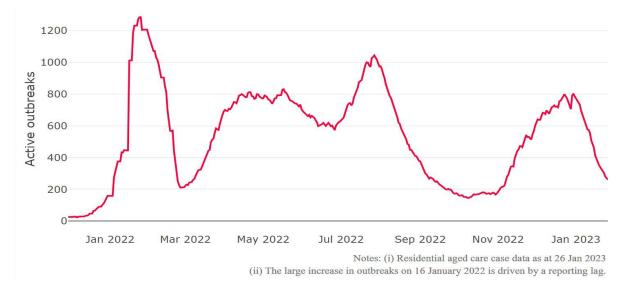
³ An outbreak is considered to be active pending advice from the relevant Public Health Unit. An outbreak is defined as at least 1 positive case in a resident or 2+ cases in staff.

⁴ Case numbers and numbers of deaths are dependent upon reporting from facilities and validation of deaths from state and territory governments. This is subject to change as further information is provided.

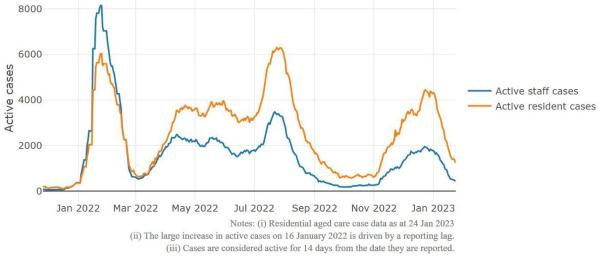
Table 2: Overview of Active Outbreaks in Australia

	АСТ	NSW	NT	QLD	SA	TAS	VIC	WA	Total
Total Facilities with outbreaks	3	96	3	68	32	6	53	30	291
Total number of active resident cases	8	465	68	210	152	11	227	87	1,228
Total number of active staff cases	6	147	22	105	40	4	61	47	432
Total Outbreaks Opened in Previous 7 Days	2	33	0	20	5	0	12	7	79
Total Outbreaks Closed in Previous 7 Days	2	62	1	39	21	2	33	23	183

Figure 1: National Outbreak Trends in Aged Care







Mortality

For the period of 1 January 2022 to 20 January 2023, COVID-19 is recorded as the cause of death in 6.2 per cent of all deaths in permanent residents in aged care facilities.

Since the beginning of the Omicron outbreak in late November 2021, there have been

71,437 deaths in residential aged care from all causes (report period from 29 November 2021 to 20 January 2023)⁵. COVID-19 deaths account for 5.8 per cent of this figure.

Over the course of the pandemic, all-cause excess mortality in Residential Aged Care was below expected numbers in 2020, and within expected range in 2021.

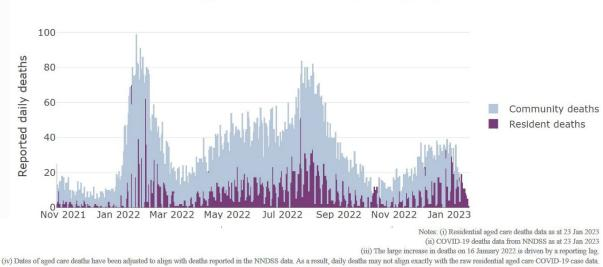


Figure 3: COVID-19 Deaths in Residential Aged Care Facilities overlaid with Community deaths

Aged care COVID-19 deaths by day

(v) Community deaths are total COVID-19 deaths reported in the NNDSS data less resident deaths.

Workforce in active residential aged care outbreaks

As at 25 January 2023, workforce surge staff have filled a total of 160,356 shifts in aged care services impacted by COVID-19, including 817 in the past 7 days. In the past 7 days (to 20 January) surge workforce providers have assisted 46 residential aged care homes. These shifts include roles for GPs, nurses, care workers, allied health workers, executive and ancillary staff. This includes:

Table 3: Workforce resources supplied to residential aged care facilities

Workforce provider	Total Shifts	Previous 7 days
Recruitment, Consulting and Staffing Association	100,531	475
Healthcare Australia (Workforce Surge)	13,485	52
Healthcare Australia (NACER)	2,295	N/A
Mable	2,711	N/A
Aspen Medical	21,368	14

⁵ The Department is now accessing aged care deaths data from the SIEBEL dataset. Figures are live and subject to change. Source: Department of Health and Aged Care unpublished data / SIEBEL dataset.

Workforce provider	Total Shifts	Previous 7 days
HealthX	15,910	276
Torrens	4,056	N/A

The Australian Defence Force provided support to a total of 542 residential aged care homes between February and September 2022. The ADF deployment ceased on 30 September 2022.

Oral antiviral treatments

Distribution of the oral anti-viral Lagevrio (Molnupiravir) commenced on 6 February 2022 to all RACFs with outbreak sites prioritised for delivery. The National Medical Stockpile has deployed 48,269 treatment courses of Lagevrio (Molnupiravir) to aged care facilities.

50,947 prescriptions for Lagevrio (Molnupiravir) have been issued to residents in residential aged care facilities, with a further 2,610 prescriptions for Paxlovid (nirmatrelvir + ritonavir) also issued since 28 February 2022 and up to 22 January 2023.

Vaccination in Residential Aged Care Facilities

The Australian Government's COVID-19 vaccination program is delivering in-reach vaccine services for aged care residents and workers across Australia, through Commonwealth vaccine providers, primary care and self-vaccination services by aged care providers.

The Government continues to provide all residential aged care facilities with access to COVID vaccination clinics to ensure residents have every opportunity to get their fourth dose. As at 27 January 2023, there are currently 157,833 residents eligible for fourth doses. In total 134,929 residents (85.5% of eligible residents) have received a fourth dose.

As at 27 January 2023, a total of 638,067 doses of COVID-19 vaccines have been administered to residents in residential aged care facilities. Information is now received from the Australian Immunisation Register, meaning reported numbers may differ from previous reports. Information from the Australian Immunisation Register provides a more accurate representation of residents currently in residential aged care.

Residential aged care fourth dose vaccination summary									
	National	NSW	VIC	QLD	SA	WA	TAS	NT	ACT
Total residents who have received a fourth dose	134,929	42,721	36,828	26,187	11,488	12,158	3,368	330	1,849
Percentage against total residents*	75.5%	74.5%	79.7%	72.7%	74.6%	73.5%	76.6%	70.7%	81.9%
Percentage against eligible residents (interval only)**	83.0%	81.4%	86.5%	81.6%	82.7%	81.2%	84.4%	81.5%	87.5%
Percentage against eligible residents (interval and case overlay)***	85.5%	84.3%	88.6%	83.5%	86.1%	83.8%	86.9%	83.9%	89.1%

Sources: Aged care AIR data as at 26 January 2023, AIR mapping file for residents in permanent residential RACFs as at 2 September 2022, AUS-CAIRS aged care resident case data as at 25 January 2023.

* Residents who have had a fourth dose of a COVID-19 vaccine (this may include the booster dose for severely immunocompromised residents) total residents in Commonwealth funded positions in residential aged care facilities

"Residents who have had a fourth dose of a COVID-19 vaccine (this may include the booster dose for severely immunocompromised residents) over total residents who have had a third dose of a COVID-19 vaccine over 3 months ago (this may include the third primary course dose for severely immunocompromised residents)

"" Residents who have had a fourth dose of a COVID-19 vaccine (this may include the booster dose for severely immunocompromised residents) over total residents who have had a third dose of a COVID-19 vaccine over 3 months ago with case overlay applied (this may include the third primary course dose for severely immunocompromised residents). Eligible residents have been reduced by an estimate of the number of COVID cases in the facility. The number of cases is calculated by the number of cases self-reported through AUS-CAIRS over the last 90 days adjusted by the fourth dose vaccination rate in a facility (percentage by eligible residents).

Infection control and audits

The Aged Care Quality and Safety Commission (Commission) conducts a range of site and non-site activities to monitor and assess residential aged care services, including site audits and assessment contacts (site and non-site) (see Table 5 below). In August 2020, the Commission commenced an infection control monitoring (ICM) spot check program in all Australian jurisdictions.

The ICM spot check program involves on-site visits to residential aged care services, without an outbreak, to check compliance with personal protective equipment (PPE) and infection control arrangements. The purpose of the ICM spot check is to observe infection control practices, to ensure that staff, management and visitors were adhering to safe personal protective equipment protocols and to safe infection control arrangements as required under the quality standards.

As at 25 January 2023, the Commission had conducted 4,304 ICM spot checks to observe infection control practices and PPE protocols in residential aged care facilities.

Regulatory Activities	2019-20 (1 Mar - 30 Jun 2020)	2020-21	2021-22	2022-23 (to 25 Jan 2023)	Total
Site visits	318	3,452	1,733	1,651	7,154
Non-site activities	3,709	8,382	6,589	1,128	19,808
Total activities	4,027	11,834	8,322	2,779	26,962

Table 5: Total Quality Assessment and Monitoring Activities with residential services (including IPC), by type and month 1 March 2020 to 19 January 2022

Appendix 1: National residential aged care services with Active outbreaks COVID-19

Please note, information reported in this table has been directly reported to the Department of Health and Aged Care by residential aged care facilities. Total cases refers to all staff and resident cases associated with the active outbreak and may not reflect the count of currently active cases. Where numbers have been incorrectly reported, facilities are able to correct these in the COVID-19 Support Portal through My Aged Care. Where a facility is reporting less than six resident or staff cases or less than six deaths, data has been suppressed to protect the privacy of affected individuals (note that "n/p" indicates data is not provided to protect privacy).

		Resident	Resident		Total
Service Name	State	Deaths	Cases	Staff Cases	Incidents
BaptistCare Griffith	Australian Capital Territory	0	12	<6	n/p
Fred Ward Gardens	Australian Capital Territory	<6	<6	<6	<6
Jindalee Aged Care Residence	Australian Capital Territory	0	<6	<6	<6
Adelene Court Hostel	New South Wales	0	<6	<6	<6
Adelene Nursing Home	New South Wales	0	19	12	31
Anglican Care Bishop Tyrrell Place	New South Wales	<6	33	19	52
Ashwood Residential Care Service	New South Wales	0	0	<6	<6
Aurrum Kincumber	New South Wales	0	<6	0	<6
BaptistCare Kularoo Centre	New South Wales	0	24	0	24
Bathurst Riverview Care Community	New South Wales	0	<6	<6	<6
Bayswater Gardens	New South Wales	0	<6	<6	8
Berkeley Vale Care Community	New South Wales	0	16	13	29
BlueWave Living	New South Wales	0	11	<6	n/p
Boronia House	New South Wales	0	42	18	60
Bowral House Nursing Home	New South Wales	0	7	<6	n/p
Brian King Gardens	New South Wales	<6	43	20	63
Bundaleer Gardens Hostel	New South Wales	0	12	<6	n/p
Bupa Bankstown	New South Wales	0	13	<6	n/p
Bupa St Ives	New South Wales	<6	<6	0	<6
Calvary Muswellbrook Retirement Community	New South Wales	0	<6	<6	<6
Cameron Park Care Community	New South Wales	<6	20	9	29
Catholic Healthcare Coolamon Villa	New South Wales	0	7	<6	n/p
Catholic Healthcare Maranatha Lodge	New South Wales	<6	16	<6	n/p

		Resident	Resident		Total
Service Name	State	Deaths	Cases	Staff Cases	Incidents
Catholic Healthcare McQuoin Park	New South Wales	0	<6	0	<6
Cedar Place Aged Care Facility	New South Wales	0	<6	<6	<6
Clelland Lodge	New South Wales	0	0	<6	<6
Dougherty Villa	New South Wales	0	<6	<6	7
Dural House Aged Care	New South Wales	0	<6	0	<6
Elizabeth Lodge (Rushcutters Bay)	New South Wales	<6	35	6	41
Estia Health Camden	New South Wales	0	14	<6	n/p
Estia Health Dalmeny	New South Wales	0	6	0	6
Eugowra Multi-Purpose Service	New South Wales	0	7	<6	n/p
Ferndale Gardens Aged Care Facility	New South Wales	0	<6	<6	<6
Feros Village Wommin Bay	New South Wales	<6	9	<6	n/p
Gillawarna Village	New South Wales	0	<6	0	<6
Greenwood Aged Care	New South Wales	0	<6	0	<6
HammondCare - Leighton Lodge	New South Wales	<6	9	<6	n/p
HammondCare Waratah	New South Wales	0	6	<6	n/p
Haydays Retirement Hostel	New South Wales	0	6	<6	n/p
Hunters Hill Montefiore Home	New South Wales	0	0	11	11
Indochinese Aged Care Services	New South Wales	0	9	<6	n/p
Jacaranda Grove Hostel	New South Wales	0	21	<6	n/p
Lachlan Lodge	New South Wales	0	<6	0	<6
Manilla Multi-Purpose Service	New South Wales	0	<6	<6	<6
Mary Potter Nursing Home	New South Wales	0	<6	0	<6
Meadowbank Grove Care Community	New South Wales	0	22	0	22
Millrace Hostel	New South Wales	0	8	<6	n/p
Mona Vale House	New South Wales	0	0	<6	<6
Montrose Aged Care Plus Centre	New South Wales	0	18	<6	n/p
Moran Engadine	New South Wales	0	<6	<6	<6
Moran Kellyville	New South Wales	0	42	7	49
Murray House	New South Wales	0	12	13	25

		Resident	Resident		Total
Service Name	State	Deaths	Cases	Staff Cases	Incidents
Newmarch House	New South Wales	0	<6	<6	7
Pacific Lodge Aged Care Plus Centre	New South Wales	0	14	<6	n/p
Pathways Cronulla Pines	New South Wales	0	12	<6	n/p
Patrick Bugden VC Gardens	New South Wales	0	<6	<6	<6
Pemulwuy Aged Care	New South Wales	0	38	9	47
Randwick Montefiore Home	New South Wales	0	<6	0	<6
Regis Port Stephens	New South Wales	0	19	13	32
RFBI Armidale Masonic Village	New South Wales	0	6	<6	n/p
RFBI Basin View Masonic Village	New South Wales	0	<6	0	<6
RFBI Dubbo Masonic Village	New South Wales	0	<6	<6	<6
RFBI Moonbi Masonic Village - Moonby	New South Wales	0	47	15	62
Rylstone Multi-Purpose Service	New South Wales	0	12	8	20
Scalabrini Village Allambie Heights	New South Wales	0	6	<6	n/p
Seven Hills Nursing Home	New South Wales	0	13	0	13
Southern Cross Care John Woodward Residential Aged Care	New South Wales	0	<6	0	<6
Southern Cross Care Marian Nursing Home	New South Wales	0	<6	<6	8
St Basil's Randwick	New South Wales	0	<6	0	<6
Stanmore Place Care Community	New South Wales	<6	31	<6	n/p
The Little Sisters of the Poor Mount St Joseph's Home	New South Wales	0	<6	0	<6
Three Tree Lodge	New South Wales	0	<6	<6	<6
Tingira Hills Care Community	New South Wales	<6	10	<6	n/p
Tweed River Care Community	New South Wales	0	13	<6	n/p
Uniting Aldersgate Lilyfield	New South Wales	0	<6	0	<6
Uniting Griffith	New South Wales	0	<6	11	n/p
Uniting Irwin Hall Mayfield	New South Wales	<6	29	<6	n/p
Uniting Mingaletta Port Macquarie	New South Wales	0	6	<6	n/p
Uniting Mullauna Blacktown	New South Wales	0	8	<6	n/p
Uniting Narla Belmont North	New South Wales	0	<6	0	<6
Uniting Narla Belmont North	New South Wales	0	<6	0	<6

		Resident	Resident		Total
Service Name	State	Deaths	Cases	Staff Cases	Incidents
Uniting Pacifica Nambucca Heads	New South Wales	0	14	<6	n/p
Uniting Wesley Gardens Belrose	New South Wales	0	26	<6	n/p
Uniting Westmead	New South Wales	0	<6	0	<6
Vaucluse Nursing Home	New South Wales	<6	8	0	8
Wahroonga House	New South Wales	0	<6	<6	9
Warrigal Care Bundanoon	New South Wales	0	<6	0	<6
Willandra Residential Aged Care Facility	New South Wales	0	7	0	7
Yallambee Lodge	New South Wales	0	15	8	23
Hetti Perkins	Northern Territory	0	26	10	36
Hetti Perkins	Northern Territory	0	38	12	50
Terrace Gardens	Northern Territory	0	<6	0	<6
Adventist Retirement Village - Victoria Pt	Queensland	0	<6	0	<6
Anglicare SQ Edwin Marsden Tooth Memorial Home for Aged	Queensland	0	10	<6	n/p
Anglicare SQ St Martin's Nursing Home	Queensland	0	22	8	30
Arcare Caboolture	Queensland	0	<6	<6	<6
Arcare Eight Mile Plains	Queensland	0	6	0	6
Arcare Helensvale St James	Queensland	0	<6	0	<6
Ashmore Retreat	Queensland	<6	43	14	57
Beaumont Care Roslyn Lodge	Queensland	<6	14	11	25
Bellevue Care Centre	Queensland	0	0	<6	<6
Berrinba Greens Care Community	Queensland	0	7	<6	n/p
Bethesda Caring Centre	Queensland	0	0	<6	<6
Blue Care Elanora Pineshaven Aged Care Facility	Queensland	0	6	<6	n/p
Bolton Clarke Baycrest	Queensland	0	20	6	26
Bribie Cove	Queensland	<6	58	23	81
Bundaleer Lodge Nursing Home	Queensland	0	7	<6	n/p
Bupa Merrimac	Queensland	0	9	7	16
Burpengary Manor Aged Care	Queensland	<6	7	6	13
Calamvale Parklands Care Community	Queensland	<6	19	6	25

		Resident	Resident		Total
Service Name	State	Deaths	Cases	Staff Cases	Incidents
Calvary Robina Rise	Queensland	0	<6	0	<6
Carinity Hilltop	Queensland	0	<6	<6	<6
Carinity Kepnock Grove	Queensland	0	<6	<6	6
Churches of Christ Fassifern Aged Care Service	Queensland	<6	27	14	41
Churches of Christ Little Mountain Aged Care Service	Queensland	0	<6	<6	6
Cooinda House	Queensland	0	<6	0	<6
Harbour Quays Residential Aged Care	Queensland	0	<6	0	<6
Immanuel Gardens	Queensland	0	<6	0	<6
Infinite Care Cornubia	Queensland	0	0	<6	<6
Jimboomba Community Aged Care	Queensland	0	16	10	26
Lions Haven For The Aged	Queensland	0	<6	<6	<6
Marebello	Queensland	0	<6	<6	<6
Mercy Community Services - Emmaus	Queensland	0	12	9	21
MiCare Prins Willem Alexander Lodge	Queensland	0	8	0	8
NewDirection Care at Bellmere	Queensland	0	0	23	23
Ozcare Magdalene Villa Aged Care Facility	Queensland	0	19	11	30
Ozcare Villa Vincent	Queensland	<6	44	26	70
Palm Lake Care Toowoomba	Queensland	0	10	17	27
PresCare - Alexandra Gardens	Queensland	0	14	<6	n/p
Proserpine Nursing Home	Queensland	0	31	14	45
Pyramid Residential Care Centre	Queensland	0	<6	<6	8
Regis Caboolture	Queensland	0	7	<6	n/p
Regis Home Hill	Queensland	0	<6	<6	<6
Regis Lutwyche	Queensland	<6	49	19	68
Regis Maroochydore	Queensland	0	27	7	34
Regis Salisbury	Queensland	0	<6	0	<6
Regis Sandgate - Lucinda	Queensland	<6	25	10	35
Regis Sandgate - Musgrave	Queensland	0	19	8	27
Regis Sippy Downs	Queensland	0	<6	0	<6

	Resident	Resident		Total
State	Deaths	Cases	Staff Cases	Incidents
Queensland	0	-	0	<6
Queensland	0	<6	0	<6
Queensland	0	<6	0	<6
Queensland	0	<6	0	<6
Queensland	0	6	0	6
Queensland	0	0	<6	<6
Queensland	0	10	0	10
Queensland	0	25	9	34
Queensland	0	<6	<6	7
Queensland	0	7	<6	n/p
Queensland	0	0	21	21
Queensland	0	32	<6	n/p
Queensland	0	<6	0	<6
Queensland	0	9	7	16
South Australia	0	<6	0	<6
South Australia	0	38	0	38
South Australia	0	<6	0	<6
South Australia	0	<6	0	<6
South Australia	0	15	0	15
South Australia	0	<6	0	<6
South Australia	0	13	<6	n/p
South Australia	0	32	10	42
South Australia	0	<6	0	<6
South Australia	0	<6	0	<6
South Australia	0	14	<6	n/p
South Australia	0	34	9	43
South Australia	<6	30	<6	n/p
South Australia	0	14	9	23
South Australia	0	18	6	24
	QueenslandSouth AustraliaSouth Australia <tr< th=""><th>StateDeathsQueensland0South Australia0South Australia0<th>StateDeathsCasesQueensland0<6Queensland0<6Queensland0<6Queensland0<6Queensland00Queensland00Queensland00Queensland00Queensland00Queensland032Queensland00Queensland00Queensland032Queensland032Queensland032Queensland032Queensland038South Australia038South Australia038South Australia031South Australia032South Australia032South Australia032South Australia033South Australia032South Australia032South Australia032South Australia032South Australia032South Australia032South Australia032South Australia034South Australia034South Australia034South Australia034South Australia034South Australia034South Australia034South Australia<th>StateDeathsCasesStaff CasesQueensland0<60Queensland0<60Queensland0<60Queensland0<60Queensland0<60Queensland0<60Queensland0<60Queensland0<7<6Queensland0<7<6Queensland0<7<6Queensland0<7<6Queensland0<7<6Queensland0<7<6Queensland0<7<6Queensland0<7<6Queensland0<7<6Queensland0<7<6Queensland0<7<6Queensland0<60Queensland0<60Queensland0<60Queensland0<60Queensland0<60Queensland0<60Queensland0<60South Australia0<60South Australia0<60South Australia0<60South Australia0<60South Australia0<60South Australia0<60South Australia0<60South Australia</th></th></th></tr<>	StateDeathsQueensland0South Australia0South Australia0 <th>StateDeathsCasesQueensland0<6Queensland0<6Queensland0<6Queensland0<6Queensland00Queensland00Queensland00Queensland00Queensland00Queensland032Queensland00Queensland00Queensland032Queensland032Queensland032Queensland032Queensland038South Australia038South Australia038South Australia031South Australia032South Australia032South Australia032South Australia033South Australia032South Australia032South Australia032South Australia032South Australia032South Australia032South Australia032South Australia034South Australia034South Australia034South Australia034South Australia034South Australia034South Australia034South Australia<th>StateDeathsCasesStaff CasesQueensland0<60Queensland0<60Queensland0<60Queensland0<60Queensland0<60Queensland0<60Queensland0<60Queensland0<7<6Queensland0<7<6Queensland0<7<6Queensland0<7<6Queensland0<7<6Queensland0<7<6Queensland0<7<6Queensland0<7<6Queensland0<7<6Queensland0<7<6Queensland0<7<6Queensland0<60Queensland0<60Queensland0<60Queensland0<60Queensland0<60Queensland0<60Queensland0<60South Australia0<60South Australia0<60South Australia0<60South Australia0<60South Australia0<60South Australia0<60South Australia0<60South Australia</th></th>	StateDeathsCasesQueensland0<6Queensland0<6Queensland0<6Queensland0<6Queensland00Queensland00Queensland00Queensland00Queensland00Queensland032Queensland00Queensland00Queensland032Queensland032Queensland032Queensland032Queensland038South Australia038South Australia038South Australia031South Australia032South Australia032South Australia032South Australia033South Australia032South Australia032South Australia032South Australia032South Australia032South Australia032South Australia032South Australia034South Australia034South Australia034South Australia034South Australia034South Australia034South Australia034South Australia <th>StateDeathsCasesStaff CasesQueensland0<60Queensland0<60Queensland0<60Queensland0<60Queensland0<60Queensland0<60Queensland0<60Queensland0<7<6Queensland0<7<6Queensland0<7<6Queensland0<7<6Queensland0<7<6Queensland0<7<6Queensland0<7<6Queensland0<7<6Queensland0<7<6Queensland0<7<6Queensland0<7<6Queensland0<60Queensland0<60Queensland0<60Queensland0<60Queensland0<60Queensland0<60Queensland0<60South Australia0<60South Australia0<60South Australia0<60South Australia0<60South Australia0<60South Australia0<60South Australia0<60South Australia</th>	StateDeathsCasesStaff CasesQueensland0<60Queensland0<60Queensland0<60Queensland0<60Queensland0<60Queensland0<60Queensland0<60Queensland0<7<6Queensland0<7<6Queensland0<7<6Queensland0<7<6Queensland0<7<6Queensland0<7<6Queensland0<7<6Queensland0<7<6Queensland0<7<6Queensland0<7<6Queensland0<7<6Queensland0<60Queensland0<60Queensland0<60Queensland0<60Queensland0<60Queensland0<60Queensland0<60South Australia0<60South Australia0<60South Australia0<60South Australia0<60South Australia0<60South Australia0<60South Australia0<60South Australia

		Resident	Resident		Total
Service Name	State	Deaths	Cases	Staff Cases	Incidents
Helping Hand Aged Care - Parafield Gardens	South Australia	0	0	<6	<6
Kalyra Belair Aged Care	South Australia	<6	18	<6	n/p
Mary Cecelia Hart Court Hostel	South Australia	0	28	20	48
Regis Burnside	South Australia	0	64	11	75
Regis Marleston	South Australia	0	<6	0	<6
Regis Playford	South Australia	0	<6	<6	<6
Rembrandt Court	South Australia	0	45	28	73
Resthaven Craigmore	South Australia	0	12	<6	n/p
Resthaven Leabrook	South Australia	0	21	9	30
Reynella Lodge	South Australia	0	9	<6	n/p
Ridleyton Greek Home for the Aged	South Australia	0	12	<6	n/p
The Philip Kennedy Centre Residential Care	South Australia	0	<6	<6	<6
Warrina Court Residential Aged Care Service	South Australia	<6	<6	<6	7
Wesley House	South Australia	0	<6	0	<6
Westminster Village Nursing Home	South Australia	<6	9	0	9
Ainslie Low Head	Tasmania	0	<6	11	n/p
Ainslie Low Head	Tasmania	0	17	11	28
Coroneagh Park	Tasmania	<6	33	8	41
Regis Tasmania - Legana	Tasmania	<6	45	11	56
Aberlea Inc	Victoria	<6	18	8	26
Allanvale Private Nursing Home	Victoria	0	8	0	8
Banfields Aged Care	Victoria	0	<6	0	<6
BlueCross Ashby	Victoria	0	19	<6	n/p
BlueCross The Boulevard	Victoria	0	<6	0	<6
Bupa Berwick	Victoria	0	19	<6	n/p
Bupa Eastwood	Victoria	0	<6	<6	7
Bupa Kyneton	Victoria	0	13	<6	n/p
Camberwell Gardens	Victoria	0	<6	<6	<6
Casey Aged Care	Victoria	0	<6	<6	<6

		Resident	Resident		Total
Service Name	State	Deaths	Cases	Staff Cases	Incidents
Clarinda on the Park	Victoria	0	20	8	28
Corryong MPS	Victoria	0	<6	<6	6
Elderly Chinese Home	Victoria	0	<6	0	<6
Emerald Hill Residence	Victoria	0	<6	0	<6
Emmy Monash Aged Care	Victoria	0	<6	0	<6
Epping Gardens	Victoria	0	<6	0	<6
Estia Health Altona Meadows	Victoria	0	60	17	77
Glengollan Village	Victoria	0	<6	0	<6
Harmony Village Inc	Victoria	0	<6	0	<6
Highton Gardens Care Community	Victoria	0	9	0	9
Irvin House	Victoria	0	21	7	28
Isomer Aged Care Facility	Victoria	0	11	<6	n/p
Japara Bayview	Victoria	0	<6	0	<6
Japara The Regent	Victoria	0	26	9	35
Lakes Entrance Care Community	Victoria	0	<6	0	<6
Lifeview Willow Wood	Victoria	0	<6	0	<6
Liscombe House	Victoria	0	15	<6	n/p
Luson Bloom	Victoria	0	16	<6	n/p
mecwacare Noel Miller Centre	Victoria	0	16	<6	n/p
Mercy Place Colac	Victoria	<6	<6	6	n/p
Nyah District Aged Care Service (Jacaranda Lodge)	Victoria	<6	9	7	16
Peninsula Grange Aged Care	Victoria	0	11	<6	n/p
R. M. Begg Kyneton Aged Care	Victoria	<6	22	<6	n/p
Rathdowne Place	Victoria	0	<6	0	<6
Rose Lodge	Victoria	0	<6	<6	6
Rosebrook	Victoria	<6	27	11	38
St Basil's Homes for the Aged in Victoria	Victoria	0	<6	<6	7
St Vincent's Care Services Werribee	Victoria	0	13	<6	n/p
The Heights Donvale	Victoria	0	13	0	13

		Resident	Resident		Total
Service Name	State	Deaths	Cases	Staff Cases	Incidents
Vermont Aged Care	Victoria	0	9	0	9
Village Baxter - Manor	Victoria	0	10	<6	n/p
Village Glen Aged Care Residences - Capel Sound	Victoria	0	23	19	42
Violet Town Bush Nursing Centre	Victoria	0	22	17	39
Wantirna Views Care Community	Victoria	0	<6	0	<6
Wattle Rise	Victoria	0	<6	<6	6
Acacia Living Group Menora Gardens Aged Care Facility	Western Australia	<6	10	<6	n/p
Aegis Sandstrom	Western Australia	0	0	6	6
Alfred Cove Care Community	Western Australia	0	0	<6	<6
Amaroo Village Buckley Caring Centre	Western Australia	0	41	27	68
Baptistcare Balladong Gardens	Western Australia	0	<6	<6	<6
Baptistcare David Buttfield Centre	Western Australia	0	0	<6	<6
Baptistcare Gracehaven	Western Australia	0	7	20	27
Baptistcare Yallambee	Western Australia	0	11	9	20
Bethanie Waters	Western Australia	0	51	25	76
Brightwater Inglewood	Western Australia	0	<6	<6	<6
Bunbury Gardens Care Community	Western Australia	<6	29	7	36
Carine Parkside Care Community	Western Australia	0	20	15	35
Esperance Aged Care Facility	Western Australia	0	7	9	16
Juniper Bethavon	Western Australia	0	<6	<6	<6
Juniper Chrystal Halliday	Western Australia	0	9	8	17
Juniper Cygnet	Western Australia	0	35	<6	n/p
Juniper Gerdewoonem	Western Australia	<6	15	6	21
Juniper Hillcrest	Western Australia	0	<6	8	n/p
Juniper The Residency	Western Australia	<6	25	7	32
Kalkarni Residency	Western Australia	0	47	<6	n/p
Lady McCusker Home	Western Australia	0	<6	0	<6
Nazareth House Geraldton	Western Australia	0	<6	<6	<6
Regents Garden Residential Aged Care Resort - Lake Joondalup	Western Australia	0	<6	0	<6

Service Name	State	Resident Deaths	Resident Cases	Staff Cases	Total Incidents
Regis Bunbury	Western Australia	0	<6	<6	6
Regis Greenmount	Western Australia	<6	25	11	36
St Ritas Nursing Home	Western Australia	<6	21	9	30
SwanCare Waminda	Western Australia	0	39	15	54
The 2nd Avenue Nursing Home	Western Australia	0	8	6	14
Wattle Hill Lodge	Western Australia	0	<6	0	<6